PUBLIC NOTICE OF SPECIAL JEA BOARD MEETING

JEA

21 West Church Street, 19TH Floor, Jacksonville, FL 32202



HYBRID VIRTUAL/IN PERSON MEETING NOTICE

Notice is hereby given that the JEA Board will meet in-person to discuss the JEA CEO/Managing Director selection on **Monday, November 2, 2020 at 6:00 pm at JEA, 21 WEST CHURCH STREET, JACKSONVILLE, FLORIDA.** The public is invited to attend this meeting in-person at the physical location. Pursuant to City of Jacksonville Emergency Proclamation, attendees will be required to wear masks and CDC guidelines and social distancing will be required at the physical location. The public may also attend the meeting virtually via WebEx (access information and instructions below).

WAYS FOR THE PUBLIC TO ACCESS THE MEETING VIA WEBEX AT NO COST:

1. Join the meeting via **WebEx** through your **internet browser** using the following meeting access information:

WebEx login/access: WebEx Meeting Number (access code): 172 794 6317 <u>https://jeameeting.webex.com/jeameeting/j.php?MTID=mb4edab2ee772ec83be592ea0d1d87691</u> WebEx Password: B0@rdM33t1ng!

> You can **LISTEN** to the meeting and **VIEW** the meeting this way. **Detailed instructions begin on page 2**

- Watch it on your computer, at: JEA's streaming site: <u>https://jea.com/liveboardmeeting</u> or from JEA's Facebook page at: <u>https://facebook.com/newsfromjea</u> (Facebook account not required to view streaming content)
- Join the WebEx meeting by phone by: Dialing: +1-904-900-2303 or +1 415 655 0001 and using access code: 172 794 6317#
- 4. Watch a recording of the meeting later on the JEA website at https://jea.com/liveboardmeeting

AGENDA AND MEETING MATERIALS: All meeting materials (including the agenda) will be available electronically on jea.com or by contacting Madricka Jones at (904) 665-7784 to obtain a hard copy of the materials.

Please contact Ontario Blackmon by telephone at (904) 665-4203 or by email at <u>webexsupport@jea.com</u> if you have any questions regarding this notice or experience any technical difficulties during the meeting. If you have a disability that requires accommodations to participate in the meeting, please call (904) 665-7550 or (800) 955-8771 (TTY) by 5:00 p.m. the day before the meeting.

Detailed Instructions on Joining the JEA Board Special Meeting by WebEx

1. Click on the following URL:

https://jeameeting.webex.com/jeameeting/j.php?MTID=mb4edab2ee772ec83be592ea0d1d87691

2. The following screen will appear in your web browser:

JEA Board	Meeting
-----------	---------

Host: JEA Board Meeting	g Add to my calendar
More information	
Your name:	
Email address:	
	Join 🛛 🚽 Join by browser 🚯

3. Enter your name and your email address

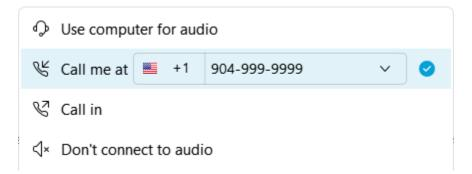
NOTE: If you do not have an email address, you must put one in, so you can put in test@test.com. We do not use this information for any reason.

JEA Board Meeting

Host: JEA Board Meetin More information	ng Add to my calendar
Your name:	First & Last Name
Email address:	test@test.com
	Join 🚽 🚽 Join by browser 🚯

- 4. Click the green Join Meeting button
- 5. Best Practices:
 - a) **Best practice is to setup the meeting to call your phone.** This can be done by setting the Audio Connection: Select "**Call Me**" from the dropdown and enter <u>ANY</u> 10 digit telephone

number (area code+seven digit telephone number) that you would like to have the meeting call you on.




b) **Establish the video:** To active your video, select the camera icon. *You can turn this feature off if you do not want to share video images.*

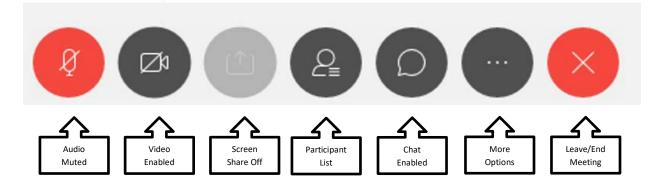
	Preview		
			4
	Q ⊠ Joi	in Meeting	
ଲ୍ଲି Use video system	& ⁷ Call me at +1 904-9	99-9999 ~	

c) Select "Join Meeting"

6. You are now in the meeting



7. While in the meeting, here are the controls you have:



Audio Mute: This button is RED when your audio is off and no one can hear you. If you click on the button, you will hear a beep and it will turn DARK GRAY, then everyone will be alble to hear you talk. If you click the button when it is DARK GRAY, you will hear a beep, it will turn RED and no one will be able to hear you speak in the meeting.

Video: This button is GRAY when your video is turned on and people see what your video is displaying. *Please know participants will see your video if it is on so please be respectful.* If you click on the button and it turns DARK GRAY, it means your video if off and no one is seeing you.

Screen Share: This feature is turned off for this meeting, so it will not be used during the meeting.

View Participants: This button when DARK GRAY is not enabled, but when clicked it will turn BLUE and display the entire list of meeting participants over on the right hand side of the screen. This is a great way to see who and how many are participating.

Chat: This button will allow you to send a message directly to the moderator to request assistance.

More Options: This is an advance set of features of the WebEx tool that will not be used in this meeting, but cannot be turned off. **You should not need these features for this meeting.**

Leave or End Meeting: By clicking the RED X button, a pop up window will appear where you can then click End Meeting to leave the meeting.

Leave Meeting Do you want to leave the meeting?	×
Leave Meeting	Cancel

8. You are joined to the meeing with the MUTE feature turned on (your Audio Mute button will be RED), so you are not able to talk at the beginning of the meeting. You will have the ability to turn your mute on and off throughout the meeting. We request you keep yourself on mute unless you have been recognized to speak. Directions for public comment are below.