

INTER-OFFICE CORRESPONDENCE

August 9, 2017

TO: All Members, JEA Board of Directors

FROM: Paul McElroy, CEO

SUBJECT: August 15, 2017 JEA Board Meetings

Following is our schedule for the August 15th JEA Board Meeting:

<u>Begin</u>	<u>End</u>	<u>Activity</u>	<u>Participants</u>				
11:15 AM	12:00 PM	Lunch	All Board Members, Matt Schellenberg, Dr. Gaffney and Mr. Mike Mullin – 8 th Floor				
12:00 PM	2:00 PM	Board Meeting	All Board Members, Matt Schellenberg, Dr. Gaffney, and Mr. Mike Mullin – 19 th Floor				

The **Presentations and Comments Section** of the agenda will include comments from the public, Council Liaison, Mayor's Liaison, and Nassau County Ex-Officio Representative. Kerri Stewart, Chief Customer Officer, will provide a presentation on the J. D. Power Final 2017 Electric Residential Results, as well as a presentation on JEA's billing system, timelines, and payment options available to customers.

Presentations provided during the **Strategic Discussion and Action Section** of the meeting include:

- Cedar Bay Transmission Service Conversion action
- Water Supply Plan presentation
- Recommendation to Call a Public Hearing to Modify the Water and Sewer Rate Document to Include a Leachate Treatment Rate of \$5.16 Charge Per 100 Gallons – action
- Monthly Operational and Financial Review
- Finance and Audit Committee Report action
- There will be time for open discussion

Lunch will be available beginning at 11:15 AM in the 8th floor conference room. Please feel free to come at your convenience.

I look forward to seeing you on Tuesday, August 15, 2017.

Paul

٠٠.

Honorable Matt Schellenberg Dr. Johnny Gaffney Mr. Mike Mullin

JEA BOARD AGENDA

DATE: August 15, 2017

TIME: 12:00 PM

PLACE: JEA

21 West Church Street

19th Floor

I. WELCOME

- A. Call to Order
- B. Time of Reflection
- C. Pledge to Flag
- D. Adoption of the Agenda
- E. Safety Briefing
- F. Sunshine Law/Public Records Statement Jody Brooks, Chief Legal Officer

II. PRESENTATIONS AND COMMENTS

- A. Comments from the Public
- B. Council Liaison's Comments Matt Schellenberg
- C. Office of the Mayor Liaison's Comments Dr. Johnny Gaffney
- D. Nassau County's Ex-Officio Representative's Comments Mike Mullin
- E. 2017 J. D. Power Final Electric Residential Results Kerri Stewart, Chief Customer Officer
- F. JEA Billing & Collections Kerri Stewart, Chief Customer Officer

III. FOR BOARD CONSIDERATION

- A. Consent Agenda The Consent Agenda consists of agenda items that require Board approval but are routine in nature, or have been discussed during previous public meetings of the Board. The Consent Agenda items require no explanation, discussion or presentation, and are approved by one motion and vote.
 - 1. Approval of Board Meeting Minutes July 18, 2017 action
 - 2. Monthly JEA Financial Review & Statements information

- 3. Monthly JEA Operations Report information
- 4. Monthly FY17 Communications & Engagement Calendar and Plan Update information

B. Strategic Discussions/Action

- 1. Cedar Bay Transmission Service Conversion Mike Brost, Vice President/General Manager, Electric Systems 5 minutes presentation/action
- 2. Water Supply Sustainability Plan Brian Roche, Vice President/General Manager, Water/Wastewater Systems 15 minutes presentation/information
- 3. Recommendation to Call a Public Hearing to Modify the Water and Sewer Rate Document Melissa Dykes, Chief Financial Officer 10 minutes presentation/action
- 4. Monthly Operational and Financial Review Melissa Dykes, Chief Financial Officer 10 minutes presentation/information
- C. Open Discussion
- D. Other New Business
- E. Old Business none

IV. REPORTS

- A. Finance and Audit Committee Report Kelly Flanagan, Committee Chair
 - 1. Approval of Minutes May 8, 2017 action
 - 2. Approval of Annual Internal Audit Plan action
 - 3. Annual Approval of Audit Services Charter action
 - 4. Audit Services Quarterly ERM/Audit Update information
 - 5. Ethics Officer Quarterly Report information
 - 6. Ernst & Young FY2017 Annual Financial Audit Plan action
 - 7. Electric System and Water and Sewer System Reserve Fund Quarterly Report information
 - 8. JEA Commercial Natural Gas Sales information
 - 9. Plant Vogtle Update information
 - 10. JEA Energy Market Risk Management Policy Report information
 - 11. Announcements
 - a. Next Meeting, December 5, 2017, 12:00 2:00 PM

- 12. Committee Discussion Sessions
 - a. Ernst & Young information
 - b. Director, Audit Services information
 - c. Council Auditor's Office information
- B. Managing Director/CEO's Report
- C. Chair's Report

V. <u>CLOSING CONSIDERATIONS</u>

- A. Announcements Next Board Meeting September 19, 2017
- B. Adjournment

Board Calendar

Board Meetings: 12:00 PM – Third Tuesday of Every Month

Exceptions: November 28, 2017 and

December 12, 2017

Committees:

Finance & Audit Committee: December 5, 2017 – 12:00 PM

Compensation Committee: TBD

Government Affairs Committee: TBD

A. If you have a disability that requires reasonable accommodations to participate in the above meeting, please call **665-7550** by **8:30 AM** the day before the meeting and we will provide reasonable assistance for you.

B. If a person decides to appeal any decision made by the JEA Board with respect to any matter considered at this meeting, that person will need a record of the proceedings, and, for such purpose, needs to ensure that verbatim record of the proceedings is made, which record includes the evidence and testimony upon which the appeal is to be based.



INTER-OFFICE CORRESPONDENCE

August 9, 2017

SUBJECT: BOARD MEETING AGENDA

FROM: Melissa Charleroy and Cheryl Mock, JEA Executive Assistants

TO: All Members, JEA Board of Directors

Scheduled times and locations for JEA meetings to be held *Tuesday, August 15, 2017*, are as follows:

12:00 PM Board Meeting 19th Floor, JEA Tower

We are looking forward to seeing you on the 15th. Please call Melissa Charleroy at 665-7313 or Cheryl Mock at 665-4202 if you require additional information.

/mmc

<u>cc</u>:

P. McElroy	M. Hightower	S. Tuten	W. Stanford
J. Brooks	T. Hobson	M. Charleroy	M. Evans
M. Brost	B. Roche	C. Mock	J. Gutos
P. Cosgrave	K. Stewart	B. Taylor	L. Bartley
M. Dykes	J. Bryant	M. Ruiz-Adams	S. Datz
A. Hiers	G. Boyce	D. Swain	J. Gabriel, OGC

e-copy:

Brandon Edwards Security Desk Security Office Brandi Sneed Russell Park Ted Delay Timothy Chrisp

I. F. Sunshine Law/Public Records Statement

Florida's Government in the Sunshine Law Office of General Counsel

This meeting is being held in compliance with Florida's Government in the Sunshine Law, §286.011, Florida Statutes, and shall be open to the public at all times. Official acts of the JEA Board may be conducted at this meeting that will be considered binding on the JEA. Reasonable notice has been provided and minutes of this meeting shall be taken and promptly recorded.

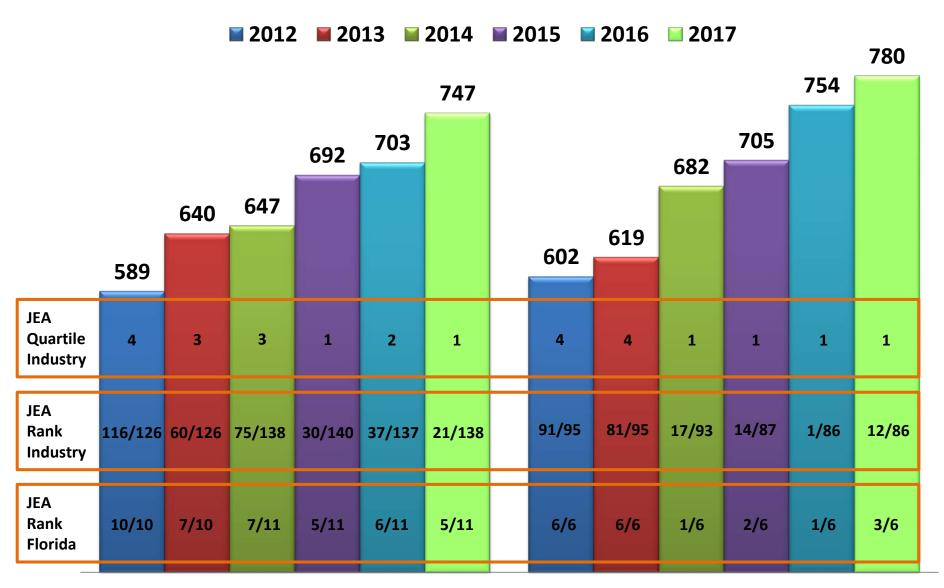
II. E. 2017 J. D. Power Final Electric Residential Results

JD Power Residential Survey 2017 Final Results

Summary



Customer Satisfaction Index Scores

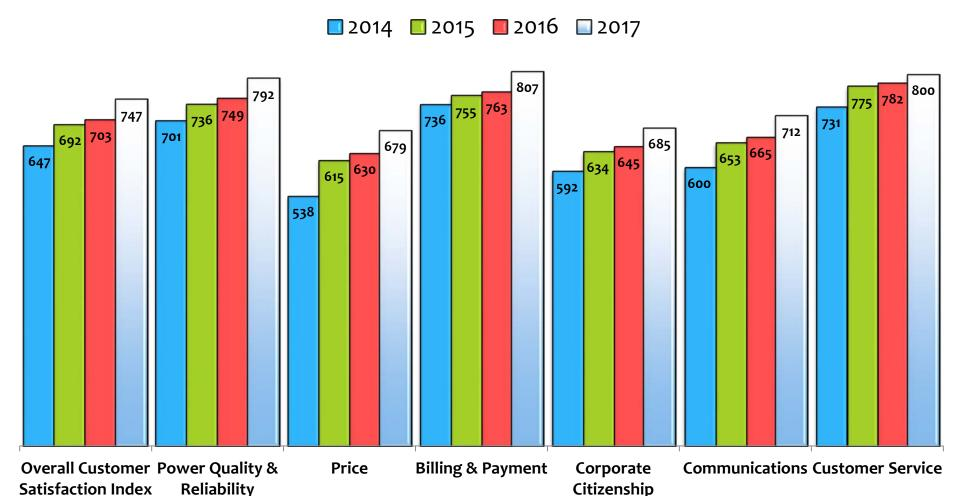


Residential

Business

Year-Over-Year Index Score Comparisons

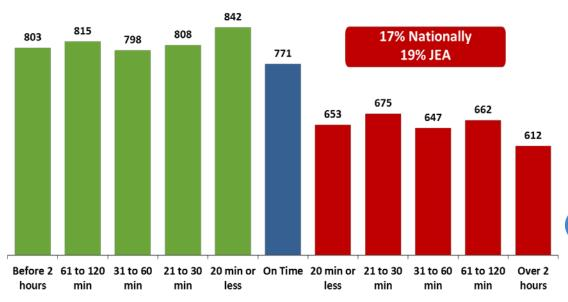
JEA: Overall CSI and Factor Performance



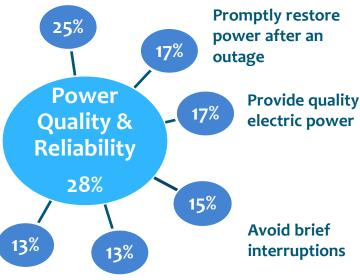


PQ&R Driver and Attribute Weights

Important to PQ&R Improvement is the Actual Restoration Time Relative to the Estimated Restoration Time



Supplies electricity during extreme temperatures

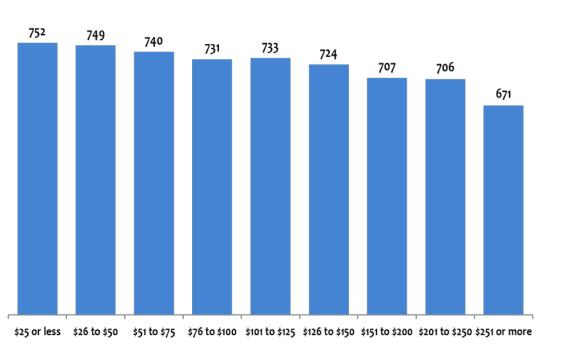


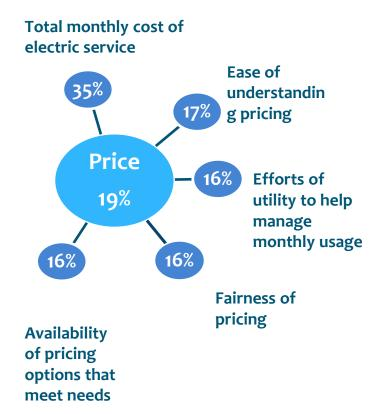
Avoid lengthy outages Keep you informed about outage



Price Driver and Attribute Weights

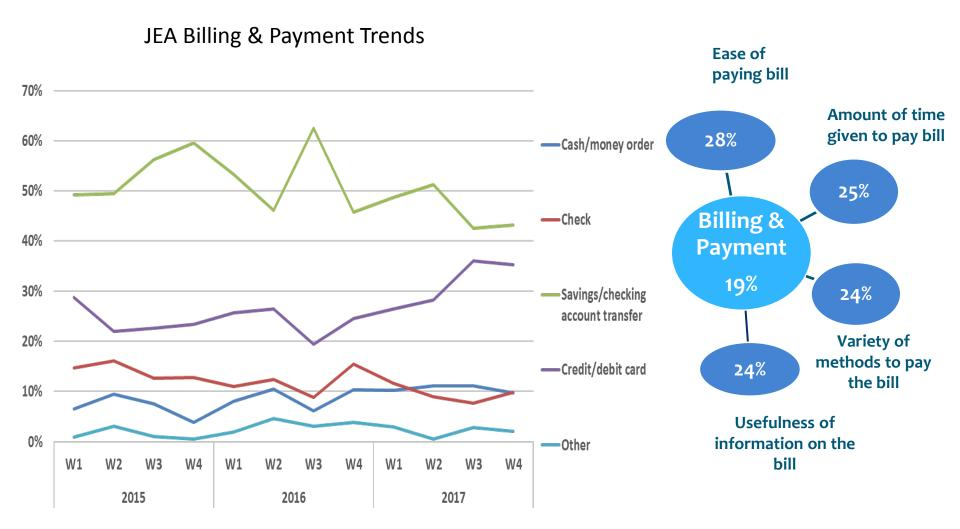
On average, prices act as a slight downward pressure on customer satisfaction if the customer perceives no other value than basic services.





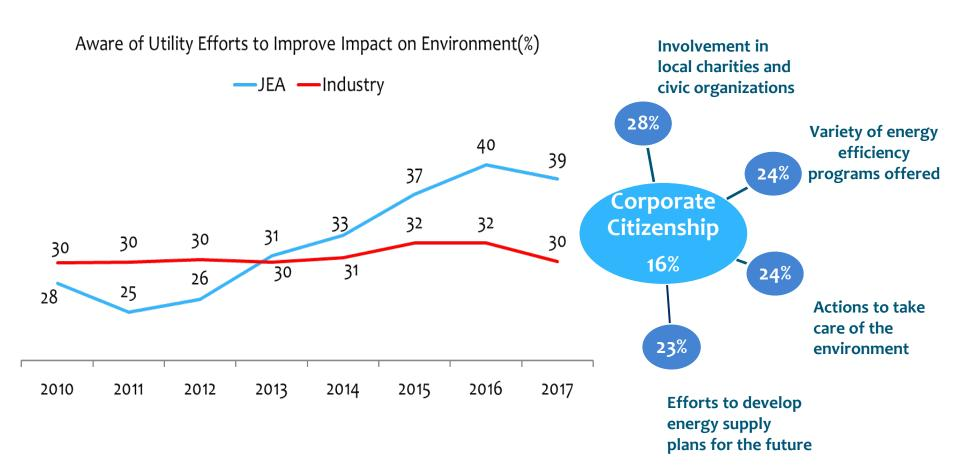


Billing & Payments Driver and Attribute Weights



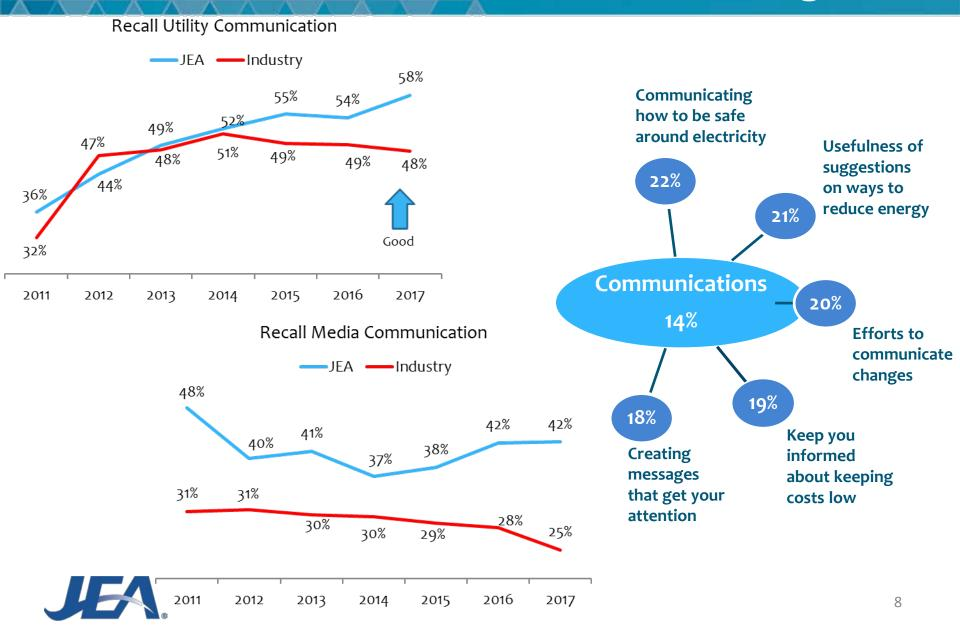


Corporate Citizenship Driver and Attribute Weights

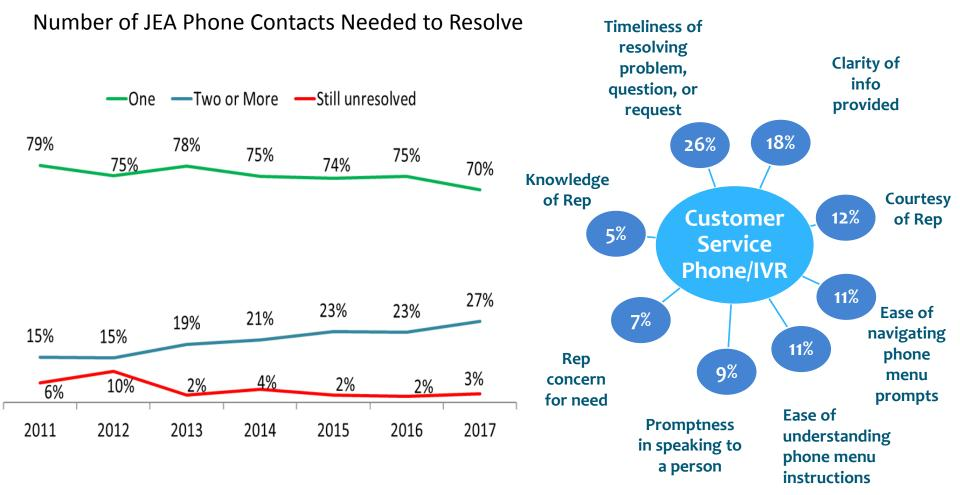




Communications Driver and Attribute Weights

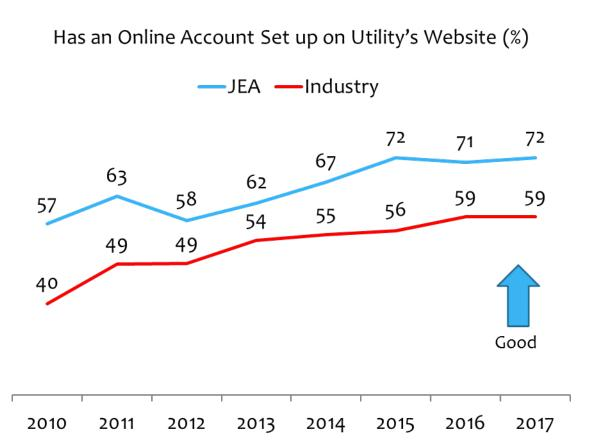


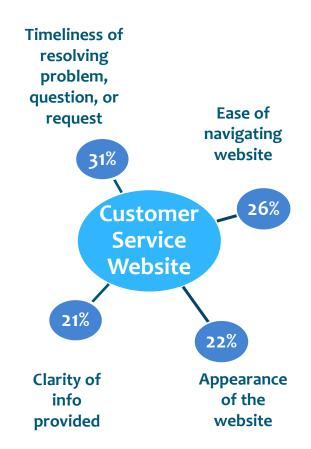
Call Center Driver and Attribute Weights





Online Driver and Attribute Weights







JEA JD Power 2017 Final Overall Results





Satisfaction Index

Reliability

Price



Billing and Payment **807** (+44)



Overall CSI 747 (+44)



21 National rank out of 138 brands

Corporate Citizenship **685** (+40)

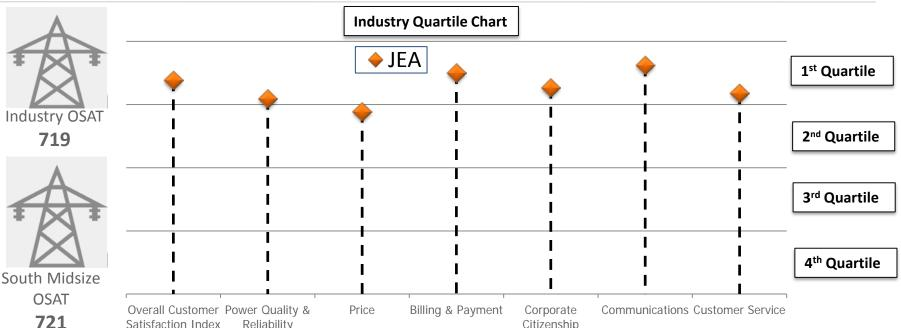
Communications **712** (+47)

Customer Service 800 (+18)



Citizenship

Note: Based off 2017 Final versus 2016 Final



Top Quartile (1st) Mean Rank 2nd Quartile Mean Rank **3rd Quartile Bottom Quartile (4th)** Mean Rank Rappahannock Electric SECO Energy **Xcel Energy-West** Tampa Electric

Cooperative

PPL Electric Utilities

Great Lakes Energy

Southern California Edison

South Central Power

Lincoln Electric System

Xcel Energy-Midwest

Pacific Power

Tacoma Power

Wisconsin Public Service

Duke Energy-Progress

Duke Energy-Midwest

Duke Energy-Carolinas

Southwestern Electric Power

Consumers Energy

Xcel Energy-South

Central Maine Power

Ameren Illinois

Minnesota Power

Mississippi Power

Rocky Mountain Power

We Energies

PECO

Omaha Public Power District

Public Service Co. of Oklahoma

CPS Energy

Ohio Edison

DTE Energy

PSE&G

NOVEC

CoServ

SMUD

Gulf Power

Cobb EMC

EnergyUnited

Santee Cooper

Entergy Louisiana

GreyStone Power

Idaho Power

Louisville Gas & Electric

Dominion Virginia Power

Colorado Springs Utilities

Pedernales Electric

Seattle City Light

Entergy Texas

MidAmerican Energy

JEA

Alabama Power

Kentucky Utilities

Florida Power & Light

Clay Electric Cooperative

Middle Tennessee EMC

Portland General Electric

Entergy Mississippi

Georgia Power

		_						. •			
Sawnee EMC	786	3	ouc	739	35	ComEd	715	70	AEP Ohio	702	103
Walton EMC	783	4	OG&E	737	38	BGE	715	70	Met-Ed	701	106
Southern Maryland Electric Cooperative	783	4	Connexus Energy	737	38	The Illuminating Company	713	74	L. A. Dept. of Water & Power	701	106
Clark Public Utilities	776	6	Entergy Arkansas	736	40	Snohomish County PUD	712	75	Intermountain Rural Electric Assoc.	701	106
SRP	775	7	Con Edison	735	41	Pacific Gas and Electric	712	75	Duke Energy-Florida	701	106
Jackson EMC	773	8	Otter Tail Power Company	734	42	NYSEG	712	75	Penelec	700	110

2017 Final Residential: JD Power Customer Satisfaction Index

Madison Gas & Electric

Indianapolis Power & Light

Imperial Irrigation District

Duquesne Light

Puget Sound Energy

Huntsville Utilities

Dayton Power & Light

Tucson Electric Power

San Diego Gas & Electric

Green Mountain Power

Rochester Gas & Electric

Indiana Michigan Power

Lakeland Electric

Ameren Missouri

Cooperative

Toledo Edison

Alliant Energy

Westar Energy

APS

Pepco

NIPSCO

South Carolina Electric & Gas

Withlacoochee River Electric

Cleco Power

Penn Power

NV Energy

KCP&L

Mean

Entergy New Orleans

Knoxville Utilities Board

Delmarva Power

Austin Energy

Potomac Edison

NorthWestern Energy

Atlantic City Electric

National Grid

El Paso Electric

United Illuminating

Eversource Energy

Appalachian Power

Orange & Rockland

Black Hills Energy

PNM

Vectren

MLGW

Emera Maine

PSEG Long Island

Kentucky Power

Mon Power

West Penn Power

Empire District Electric

Montana-Dakota Utilities

Jersey Central Power & Light

Central Hudson Gas & Electric

Lee County Electric Cooperative

NES

Avista

Rank

II. F. JEA Billing & Collections

JEA Billing & Collections

Board of Directors Meeting August 15, 2017



Billing & Collection Timeline



- ✓ JEA bills customers based on energy and water that they have consumed.
- ✓ The bill is typically generated 30 days after services are consumed.
- ✓ JEA does not disconnect services after the first missed payment.
- ✓ The account must be in arrears with debt older than forty days before disconnection is scheduled.
- ✓ Payment reminders are provided via bill message, mail and phone.



Payment Reminders

Payment reminders are provided via bill message, mail and phone before disconnection is scheduled.





Payment Extension Options

Payment Plans

Payment plans are great options for customers desiring a little extra time to pay the bill. Payment plans are granted on the basis of the customer's payment history. Customers can apply for an extension online at jea.com or by phone at 665-6000. JEA's self-serve system lets them know if they qualify and provides a new due date.

Payment Arrangements

Customers may sometime need more than just a few days to pay the bill. Payment arrangements provide a means for customers to pay the outstanding balance in monthly installments. The duration of a payment arrangement is typically three to six months. The customer is asked to pay a portion of the balance before the payment arrangement is created. Customers may request an extension online at jea.com or by phone at 665-6000.

JEA considers several factors before granting a payment extension. These include:

- ✓ The customer's payment history
- ✓ Length of time as a JEA customer
- ✓ Past-due amount
- ✓ Age of past-due amount
- ✓ Timeliness of prior payments



Bill Management Options

- ➤ **JEA MyBudget** is a leveled billing and payment plan for customers who are interested in payment stability without receiving a "true-up" bill at the end of the year. By selecting the MyBudget billing plan, customers pay about the same amount each month. The plan minimizes influences of seasonal weather patterns.
- ▶ JEA's MyWay is a pay-as-you-go, prepaid program that provides customers with 1) added control over their energy usage, 2) convenient and flexible ways to pay bills and 3) the opportunity to spend less on utility services. JEA MyWay customers consume less and spend less on utility services as compared to traditional post-pay customers because of energy and water usage awareness.

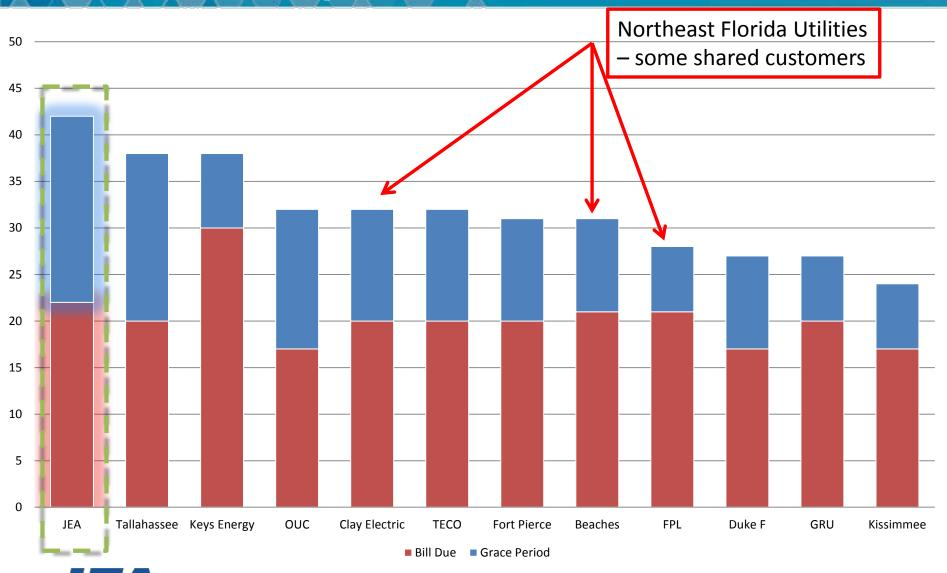
Bill Alerts and Reminders

Customers can enroll to receive free alerts via text and email. These notifications include:

- Usage has reached a certain dollar, electric (kWh) or water (gal) amount
- The bill is ready to be viewed online
- The bill due date is a few days away
- A payment has posted
- A service disconnection notice has been sent



Bill Due Comparison for Florida Utilities



III. A. 1. Approval of Board Meeting Minutes July 18, 2017

JEA BOARD MINUTES

July 18, 2017

The JEA Board met in regular session on Tuesday, July 18, 2017, on the 19th Floor, 21 W. Church Street, Jacksonville, Florida. Present were Alan Howard, Frederick Newbill, Tom Petway and Kelly Flanagan. Delores Kesler and Husein Cumber attended telephonically.

Agenda Item I – Welcome

- **A.** The meeting was **called to order** at 12:00 PM by Chair Howard.
- **B.** A **Moment of Reflection** was observed by all.
- **C.** The **Pledge of Allegiance** was led by Chair Howard.
- **D. Adoption of Agenda** The agenda was approved on **motion** by Secretary Newbill and second by Vice Chair Kesler.
- **E.** The **Safety Briefing** was given by Paul McElroy, Managing Director/Chief Executive Officer.
- **F.** Sunshine Law/Public Records Statement Jody Brooks, Chief Legal Officer, stated this Board Meeting is being held in compliance with Florida's Government in the Sunshine Law, §286.011. The complete statement can be found in section I. F. of the Board package.
- Recognition of the 50th Anniversary of the Kiss of Life Photo Mike Hightower, Chief Public Affairs Officer, provided an overview of the historical event in the life of JEA, which led to the Rocco Morabito's Pulitzer Prize winning "Kiss of Life" photo, showing JEA employee J. D. Thompson providing rescue efforts to Randall Champion after he became unconscious following contact with a low voltage line. Mr. Hightower presented a video, produced by the Jacksonville Historical Society, documenting this event. Jeremy Mathews, Director, Electric System Construction & Maintenance, advised the Board of the significance of this photo and the importance of safety today at JEA. Chris Richardson, Construction & Maintenance Working Foreman provided a personal perspective of the photo, as his father was the foreman on duty that day. A framed copy of the photo was presented to the Board to become a permanent part of the Tower or Customer Care lobby and a proclamation from Mayor Lenny Curry commemorating the day was read by Mr. Hightower. Mr. Hightower recognized special guests including J. D. Thompson and his family, as well as Karen Perkins, a JEA retiree and unofficial historian, who took an interest in the event, researching it and sparking renewed interest in the community.

Agenda Item II – Presentations and Comments

- **A.** Comments from the Public none
- **B.** Council Liaison's Comments Council Member Matt Schellenberg advised the Board that he was happy to be the new liaison and hoped to represent the council well and to contribute to the betterment of JEA.
- C. Office of the Mayor Liaison's Comments Dr. Gaffney had no comments.
- **D.** Nassau County's Ex-Officio Representative's Comments Mr. Mullin was not in attendance.

Agenda Item V - For Board Consideration

- **A. Consent Agenda** used for items that require no explanation, discussion or presentation and are approved by one motion and vote. On **motion** by Ms. Flanagan and second by Secretary Newbill, item 1 on the Consent Agenda was unanimously approved and items 2 through 5 were received for information.
 - 1. Approval of Board Meeting Minutes June 20, 2017 approved
 - 2. Sole Source and Emergency Procurement/Procurement Appeals Board Report received for information
 - 3. Monthly JEA Financial Statements received for information
 - 4. Monthly JEA Operations Report received for information
 - 5. Monthly FY17 Communications & Engagement Calendar and Plan Update received for information

B. Strategic Discussions/Action

- 1. Customer Communication Summary Kerri Stewart, Chief Customer Officer, provided an overview of JEA's customer communications, how JEA's customers view the message and the content JEA wishes to convey. Ms. Stewart discussed the multiple types of communication streams including owned media, the new JEA.com website, email communications, shared media communications, paid media communications and earned media communications. In addition, Ms. Stewart shared the results on customer recall and the impacts of positive communication, as well as JEA's strategy and next steps. This item was received for information.
- 2. JEA Quarterly Financial Summary Melissa Dykes, Chief Financial Officer, shared the financial results for the quarter ending June 30, 2017, including the impact that weather has had on those results. This item was received for information.
- 3. Monthly Operational and Financial Review Paul McElroy, Managing Director/CEO, presented the monthly review of JEA's operational and financial metrics for electric and water/wastewater services. This item was received for information.
- **C. Open Discussion** Board Members held discussions regarding open positions on the Governing Board of the St. Johns River Water Management District and the JEA Board of Directors.
- **D.** Other New Business none
- E. Old Business none

Agenda Item IV – Reports

- **A. Managing Director/CEO's Report** Paul McElroy, Managing Director/CEO provided an update on the following items:
 - 1. J. D. Power Residential results
 - 2. Two audits conducted at JEA last week: the Federal Energy Regulatory Commission (FERC) on JEA's physical security of the bulk electric system and FERC, in conjunction with the North American Electric Reliability Corporation (NERC) and the Florida Reliability Coordination Council (FRCC) on JEA's Critical Infrastructure Protection (CIP).

JEA Board Minutes July 18, 2017 Page 3

- 3. JEA is continuing work on the new downtown campus
- 4. Plant Vogtle
- 5. Recommendation to the Board that the November Board meeting be rescheduled to November 28th due to the Thanksgiving holiday
- **B.** Chair's Report none

Agenda Item V - Closing Considerations

- **A. Announcements** Next Board Meeting August 15, 2017
- B. Adjournment

With no further business claiming the attention of the Board, Chair Howard adjourned the meeting at 1:07 PM.

APPROVED BY:		
	SECRETARY	
	DATE:	
Board Meeting recorded by:		
Cheryl W. Mock Executive Assistant	_	

III. A. 2. Monthly JEA Financial Review & Statements

III. A. 2.

Monthly JEA Financial Review & Statements
Will Be Provided in a Supplemental Package

III. A. 3. Monthly JEA Operations Report

III. A. 3.

Monthly JEA Operations Report

Will Be Provided in a Supplemental Package

III. A. 4. Monthly FY17 Communications & Engagement Calendar and Plan Update

JEA Community Engagement Calendar - July - October 2017

(Events highlighted in blue are either JEA corporate or partner events)

	А	В	С	D	E	F
1	Date	Event/Activity	Location	Time	Туре	Opportunity for Public to Attend or Participate
2	Jul-17					
3	7/1/2017	Shiva Robotics Academy	Main St Lab	10am	Ambassador Facility Tour	No
4	7/3/2017	1 - Hour Power Pals	Mary Gibbs Center	11am	Ambassador Instructor	No
5	7/5/2017	Communities in Schools	Tour - Main St Lab	10am	Ambassador Facility Tour	No
6	7/6/2017	1 - Hour Power Pals	HT Jones Center	1pm	Ambassador Instructor	No
7	7/6/2017	Communities in Schools	1157 Golfair Blvd.	10am	Ambassador Speaker	No
8	7/7/2017	1 - Hour Power Pals	Julian Barrs Center	11am	Ambassador Instructor	No
9	7/11/2017	1 - Hour Power Pals	Kennedy Center	10am	Ambassador Instructor	No
10	7/14/2017	1 - Hour Power Pals	Cecil Center	1pm	Ambassador Instructor	No
11	7/14/2017	1 - Hour Power Pals	Emmett Reed Center	1pm	Ambassador Instructor	No
12	7/15/2017	Homeowner/Homebuyer Expo	Wealth Watchers - 5031 Lenox Ave	10am	Ambassador Event	Yes
13	7/17/2017	1 - Hour Power Pals	The Legends Center	1pm	Ambassador Instructor	No
14	7/19/2017	Communities In Schools	Tour - Main St Lab	10am	Ambassador Facility Tour	No
15	7/19/2017	Duval Soil & Water Conservation Group	1010 N McDuff Ave	8am	Ambassador Speaker	No
16	7/19/2017	Kirby Smith STEAM Summer Camp	Main St Lab Tour	10am	Ambassador Facility Tour	No
17	7/20/2017	Kid City USA	Main St Lab	10am	Ambassador Facility Tour	No
18	7/21/2017	1 - Hour Power Pals	Oceanway Center	11am	Ambassador Instructor	No
19	7/24/2017	Home Urban Adventures	Main St Lab	10am	Ambassador Facility Tour	No
20	7/26/2017	YMCA Thingamajig	Edward Waters College	9:30am	Ambassador Event	Yes
21						
22	Aug-17					
23	8/5/2017	Touch a Truck	Regency Square Mall	9am	Ambassador Event	Yes
24	8/5/2017	John Love Back to School	1531 Winthrop	9:30am	Ambassador Event	Yes
25	8/5/2017	New Town Back to School	Edward Waters Colleg	10am	Ambassador Event	Yes
26	8/12/2017	Girl Scout Troop	Main St Lab	10am	Ambassador Facility Tour	No
27	8/12/2017	6th Annual Health & Resource Fair	1090- Franklin St. Flossie Brunson Park	10am	Ambassador Event	Yes

JEA Community Engagement Calendar - July - October 2017

(Events highlighted in blue are either JEA corporate or partner events)

	А	В	С	D	E	F
28	8/16/2017	ACP NE Chapter	744 Riverside Ave	4pm	Ambassador Speaker	No
29						
30						
31						
32						
33						
34						
35	Sep-17					
36	9/20/2017	Osher Lifelong Learning	Buckman Wastewater Tour	10am	Ambassador Facility Tour	No
37						
38	9/21/2017	Renault Garden Club	705 Second Ave. N	10am	Ambassador Speaker	No
39	9/26/2017	TEACH Conference	Hyatt Riverfront	8am	Ambassador Event	Yes
40	9/28 - 10/1/2017	Fall Home & Patio Show	Prime Osborn	11am - 9pm	Ambassador Event	Yes
41						
42						
43						
44						
45	Oct-17					
46	10/7/2017	2017 Black Expo	Prime Osborn	10am - 7pm	Ambassador Event	Yes
47	10/19 - 22/2017	2017 Southern Womens Show	Prime Osborn	10am - 9pm	Ambassador Event	Yes
48	10/26/2017	Non-Profit Breakfast	JEA Tower	8am	Ambassador Event	Yes
49						
50						
51						
52						
53						
54						
55						
56						
57						



FY17 Communications & Community Engagement Overview and July/August Update

<u>Overview:</u> Each month we update the board on communications and community engagement activities for the previous and current months. The purpose is to keep you informed about these activities so that you are knowledgeable about JEA's efforts to keep our customers informed, to assist them in the management of their utility services and to be a good corporate citizen.

<u>Communications</u>: In July, we kicked off the JEA MyBudget My Choice Summer Giveaway. During the giveaway any customer who enrolls in JEA MyBudget between July 1 – August 31 will automatically be entered to win their choice of an Amazon or Apple gift card. On July 1st the external customer opt-in JEA SmartSavings pilot officially began and we launched new tools on jea.com, the demand appliance calculator and demand usage graph, to help with their success. July 5th we partnered with the Beaches Clean-up. Our volunteers had the chance to help clean the beaches after the 4th of July celebration. Otherwise we continued all key messages that were identified by J.D. Power as critical to customers. All paid and owned messaging is supported by social media, using Twitter, Facebook, Linkedin, Google+ and YouTube to provide additional timely, relevant information.

<u>Community Engagement:</u> JEA employees are actively involved in our community engagement efforts. JEA Ambassadors participate in activities where we have an opportunity to help customers manage their utility services and/or to educate customers about how JEA provides critical utility services to our community. These employees are trained and certified ahead of time to help JEA deliver on our mission. On the other hand, JEA Volunteers go out into the community to assist nonprofits accomplish their goals by offering their time and talents to help the nonprofit deliver their mission. Volunteers do not have to have any special training or talent; they just have a caring heart.

In July, Ambassadors were requested by several groups including; Communities in Schools and the SE CPAC. Ambassadors conducted several facility tours including; Kids City USA, Home Urban Adventures and Shiva Robotics. Ambassadors participated in a number of community events including YMCA Thingamajig and the Homeowners & Homebuyers Expo.

Below, JEA Ambassadors participated in the Annual YMCA's Thingamajig event where over 1,000 Summer Campers attended and were provided with conservation information through games and activities.



In July, JEA volunteers came out in support of the Beaches Clean-up, HabiJax Home Build, Friday Mornings in Jax Parks – Kings Road Historical Park, Dignity U Wear, No More Homeless Pets, Jax Community and Family Awareness Expo, City Rescue Mission Thrift Store, Feeding NE Florida Food Bank, Friday Mornings in Jax Parks, and Betz-Tiger Point Preserve.







City Rescue Mission



HabiJax Home Build

As a community-owned utility, JEA employees take a great pride in the Ambassador and Volunteer programs and these programs go a long way to tangibly demonstrate to customers and the community the incredible "Heart of JEA."

Со	mmunications Contacts* Generated Year to Date	226,576,860
•	Number of Paid Communications Contacts	170,454,505
	(Radio, Television, Out of Home, Online, Print)	
•	Number of Other Communications Contacts	10,826,750
	(Bill Insert, Bill Envelop, Brochure, etc.)	
•	Number of E-communications Contacts	44,739,453
	(jea.com Visitors, Email, Social Media, Videos)	
•	Number of Community Engagement Communications Contacts	556,152
	(Events Public Speaking Presentations, Training Workshops, etc.)	

^{*}Communications Contacts are the opportunities we have to communication information to our customers.

III. B. 1. Cedar Bay Transmission Service Conversion

MISSIO

Energizing our

community through high-value energy and water solutions.

JEA is a premier

service provider, valued asset and vital partner in advancing our community.

• Safety • Service • Growth²

Integrity

Accountability



III. B. 1. 8/15/2017

August 1, 2017

SUBJECT:	CEDAR BAY TRANSMISSIO	ON SERVICE CONVERSION	
Purpose:	☐ Information Only		Advice/Direction
	Agreement to transmission se		ansmission service provided by roved Open Access
	Low. This item involves termi executing a provision of JEA's		
Effect: Minor.	The transmission service as p	provided under the OATT pro	ovides the same character of
services and p	rice as the existing Cedar Bay	Agreement.	
Cost or Benef	it: Neutral. The character of s	service and price is identical	to the existing agreement.
Interconnection	d Board action: Staff recommand and Transmission Service Age Firm Point-To-Point Transmiss	greement and authorize staff	e Amendment Number Two to to execute the Service
For additional	information, contact: Mike E	Brost at 665-7547 or Garry Ba	aker at 665-7145
Submitted by: PEM	/MJB/WGB	Commi	tments to Action

2 Deliver Business Excellence

Earn Customer Loyalty





INTER-OFFICE MEMORANDUM

August 1, 2017

SUBJECT: CEDAR BAY TRANSMISSION SERVICE CONVERSION

FROM: Paul E. McElroy, Managing Director/CEO

TO: JEA Board of Directors

BACKGROUND:

On January 9, 1990, JEA entered into an Agreement with AES Cedar Bay, Inc. to provide an electrical interconnection from the AES Cedar Bay 260MW electric generating plant to JEA, provide transmission service to a Florida Power and Light (FPL) interconnection point, provide transmission losses across the JEA system, and provide standby service to support the plant facility when it is offline. In 1998, Cogentrix Energy Inc. purchased the plant from AES Cedar Bay. In 2015, Cogentrix Energy Inc. sold the plant to FPL. FPL then de-commissioned the plant in 2017.

In 1997, the JEA Board approved an Open Access Transmission Tariff (OATT) that is utilized by market entities (including The Energy Authority) desiring to utilize JEA's transmission system. The OATT defines the character of service and its price for transmission service provided. The OATT also provides a process to convert transmission service under pre-existing transmission agreements to transmission service under the OATT. At this time, the original Agreement for transmission service was "grandfathered" in as a pre-OATT service.

According to the Agreement, JEA is responsible for maintaining the interconnection, transmission service and standby service, while FPL is responsible for the financial terms of the Agreement, which runs through 2024. The transmission service and standby charges are approximately \$4.4M per year and \$1.3M per year respectively. The Cedar Bay transmission service rates are the same as JEA's current transmission rates that are contained in JEA's Open Access Transmission Tariff. FPL has no ability to utilize the Cedar Bay transmission service upon shut down of the plant.

DISCUSSION:

FPL has requested to convert the transmission service component under the Cedar Bay Agreement to JEA's OATT. Accordingly, an amendment was prepared to modify the existing Cedar Bay Agreement and a new Service Agreement to JEA's OATT was prepared to effect the changes that has the same character of service and pricing as the original agreement. FPL will then be able to use the terms and conditions of the OATT and redirect the service on the JEA system in the future, if approved by JEA. The two Agreements related to this conversion of transmission service are attached.

RECOMMENDATION:

Staff recommends that the Board approve Amendment Number Two to Interconnection and Transmission Service Agreement and authorize staff to execute the Service Agreement for Firm Point-to-Point Transmission Service with FPL.

Paul E. McElroy, Managing Director/CEO

AMENDMENT NUMBER TWO

TO

INTERCONNECTION AND TRANSMISSION SERVICE AGREEMENT

BETWEEN

CEDAR BAY GENERATING COMPANY LIMITED PARTNERSHIP,

AS SUCCESSOR IN INTEREST TO AES CEDAR BAY, INC.

AND

JEA,

Formerly known as JACKSONVILLE ELECTRIC AUTHORITY

This Amendment Number Two is made and entered into as of the ____th of ______, 2017, by and between Cedar Bay Generating Company Limited Partnership, hereinafter referred to as "Cedar Bay" as successor interest to AES Cedar Bay, Inc., and JEA (formerly known as Jacksonville Electric Authority) and collectively referred to as the "Party" or "Parties";

WHEREAS, AES Cedar Bay and JEA entered into an Interconnection and Transmission Service Agreement dated January 9, 1990;

WHEREAS, AES Cedar Bay and JEA entered into Amendment Number One to the Interconnection and Transmission Service Agreement on February 19, 1991, to relocate the Interconnection Point, provide for the continued operation of a 138 kV transmission line from its Eastport Substation north along Eastport Road to and including a terminal structure adjacent to the Interconnection Point, delay the Commercial Operation Date, and provide for continued operation of a 138 kV tie line from the JEA terminal structure to the Cedar Bay Facility;

WHEREAS, the Parties desire to amend the Agreement to substitute Cedar Bay for AES Cedar Bay; and

WHEREAS, the Parties wish to unbundle its Agreement by converting the transmission service provided under the Agreement as conditioned by the provisions of Section 5.2 hereof to transmission service provided pursuant to a service agreement under JEA's Open Access Transmission Tariff ("OATT") as conditioned by the provisions of Section 5.2 hereof.

NOW, THEREFORE, the Parties hereto agree to amend the Agreement in the following manner:

1. Each occurrence of "AES Cedar Bay" in the Agreement is replaced with "Cedar Bay."

- 2. Article 1, Definition 8 is amended to read:
 - 8. "Firm Transmission" or "Firm Transmission Service" as utilized in this Agreement means the transmission service provided pursuant to a service agreement under JEA's OATT as conditioned by the provisions of Section 5.2 hereof..
- 3. Article 1 is amended to insert the following new definition:
 - 26. "OATT" means JEA's Open Access Transmission Tariff.
- 4. Section 2.1 is amended to read:

SECTION 2.1 – TERM

This Agreement is in full force and effect as of the date first written above and shall continue for an initial period through and including December 31, 2024, and thereafter shall be subject to the rollover and private use restrictions in the OATT, except that this Agreement may be cancelled by either Party at the end of said initial period or any rollover thereof, upon written notice to the other Party, ninety (90) days prior to the end of the initial period or any rollover thereof, or at any time upon written agreement between the Parties.

5. Section 5.1 is amended to read:

SECTION 5.1 – TRANSMISSION SERVICE PROVIDED

Beginning on the effective date of this Amendment, JEA shall provide 260 MW of Firm Transmission Service to Cedar Bay for the electrical path from the CB Facility interconnecting at JEA's Eastport Substation to FP&L. The service provided, "Firm Transmission Service" hereunder, shall be the reservation and/or use of transmission capacity for the electrical path from the CB Facility interconnecting at JEA's Eastport Substation to other JEA interconnection points with FP&L that are operated pursuant to the Contract for Interchange Service between Florida Power and Light Company and Jacksonville Electric Authority dated March 12, 1979, as amended ("JEA/FP&L Agreement"). The "Firm Transmission Service" provided under this agreement is subject to the contingencies set forth in Section 5.2 hereof.

The rate for Firm Transmission Service provided pursuant to this Agreement will be the rate set forth in the OATT.

Charges for Firm Transmission Service shall be based on 260 MW of capacity reserved and will commence on the effective date of this Amendment. Capacity charges shall only be imposed to the extent that capacity is available on the path from the CB Facility interconnecting to JEA's Eastport Substation to a FP&L interconnection point.

The monthly Service Charge shall equal three (3) times the customer charge in JEA Rate Schedule GSLDT.

6. Section 5.2 is amended to read:

<u>SECTION 5.2 – ORDER OF TRANSMISSION SERVICE PRIORITY</u>

JEA shall provide the Firm Transmission Service as defined herein to Cedar Bay with a priority after territorial retail and wholesale customers and other firm commitments existing as of January 9, 1990 and ahead of Firm Transmission Service entered into after January 9, 1990, and all non-firm agreements.

7. Section 5.4 is amended to read:

SECTION 5.4 – TRANSMISSION LOSSES

JEA shall provide for transmission losses pursuant to the OATT.

SAVE AND EXCEPT as hereby expressly amended, all terms and conditions of the Interconnection and Transmission Service Agreement between Cedar Bay Generating Company Limited Partnership, as successor in interest to AES Cedar Bay, Inc., and Jacksonville Electric Authority, dated the 9th day of January, 1990, as amended on February 19, 1991, shall be and remain in full force and effect.

IN WITNESS WHEREOF, the Parties have issued this Amendment Number Two to be executed by their duly authorized officers, and copies delivered to each Party, as of the day and year first above stated.

TT 4

ATTEST:	JEA
Ву:	By:
ATTEST:	Cedar Bay Generating Company Limited Partnership
Ву:	By:

Service Agreement

For Firm Point-To-Point

Transmission Service

1.	. This Service Agreement, dated as of	_, 2017, is entered into, by and between
	JEA (formerly Jacksonville Electric Authority or	the "Transmission Provider"), and Cedar
	Bay Generating Company Limited Partnership, ("	Transmission Customer").

- 2. The Transmission Customer desires to convert 260 MW of bundled transmission service per the AES Cedar Bay Interconnection and Transmission Service Agreement ("Cedar Bay Agreement"), dated January 9, 1990, as amended (Attachment No 1), to JEA's Open Access Transmission Tariff ("Tariff") conditional with the terms as set forth in the Cedar Bay Agreement.
- 3. The Transmission Customer desires to assign its 260 MW of transmission capacity to Florida Power and Light ("FPL") per this Service Agreement and the Cedar Bay Agreement including the terms and conditions included herein.
- 4. This Service Agreement is in full force and effect as of the date first written above and shall continue for an initial period through and including December 31, 2024, and thereafter shall be subject to the rollover and private use restrictions in the Tariff, except that this Service Agreement may be cancelled by either Party at the end of said initial period or any rollover thereof, upon written notice to the other Party, no less than ninety (90) days prior to the end of the initial period or any rollover thereof, or at any time upon written agreement between the Parties.
- 5. Beginning on the effective date of this Service Agreement, Transmission Provider shall provide 260 MW of Firm Transmission Service to Transmission Customer for the electrical path from the Cedar Bay Facility interconnecting at Transmission Provider's Eastport Substation to FPL. The service provided shall be the reservation and/or use of transmission capacity for the electrical path from the Cedar Bay Facility interconnecting at Transmission Provider's Eastport Substation to other JEA interconnection points with FPL that are operated pursuant to the Contract for Interchange Service between Florida Power and Light Company and Jacksonville Electric Authority dated March 12, 1979, as amended ("JEA/FPL Agreement"). The Firm Service provided under this Service Agreement is subject to the conditions set forth in Section 6 below.

The rate for Firm Transmission Service provided pursuant to this Service Agreement will be the rate set forth in the Tariff.

Charges for Firm Transmission Service shall be based on 260 MW of capacity reserved and will commence on the effective date of this Service Agreement. Capacity charges shall only be imposed to the extent that capacity is available on the path from the Cedar Bay Facility interconnecting to Transmission Provider's Eastport Substation to a FPL interconnection point.

The monthly Service Charge shall equal three (3) times the customer charge in Transmission Provider's Rate Schedule GSLDT.

- 6. Transmission Provider shall provide the Firm Transmission Service as defined herein to Transmission Customer with a priority after territorial retail and wholesale customers and other firm commitments existing as of January 9, 1990 and ahead of Firm Transmission Service entered into after January 9, 1990, and all non-firm agreements.
- 7. The Transmission Provider agrees to provide and the Transmission Customer agrees to take and pay for Firm Point-To-Point Transmission Service in accordance with the provisions of Part II of the Tariff and this Service Agreement.
- 8. Any notice or request made to or either Party shall make regarding this Service Agreement in writing to the representative of the other Party as indicated below.

Transmission Provider:

JEA:

Attention: Director, Electric Systems Operations JEA 7720 Ramona Blvd. West Jacksonville, FL 32221

	Jacksonville, FL 32221
	Internet e-mail: TSERVE@jea.com
Transmi	ssion Customer:
9. The Tariff is	s incorporated herein and made a part hereof.
	terms and conditions that the Parties may agree on or may be required by the eservice requested.
	WHEREOF, the Parties have caused this Service Agreement to be executed by authorized officials.

Director, Electric System Operations

W. Garry Baker	Title	Date
CEDAR BAY:		
By:Name	Title	Date
Approved to Form:		
By:Name	Title	

III. B. 2. Water Supply Sustainability Plan

Return to Agenda



August 4, 2017

. . . .			
SUBJECT:	WATER SUPPLY SUSTAIN	NABLITY PLAN	
D			
Purpose:		Action Required	Advice/Direction
Duval, norther Water quality a	n St. Johns County, most of N		10,000 reclaimed customers in rtion of northwest Clay County. est objectives in JEA's current
Cignificance	The water aupply is regulate	ed by the St. Johns Diver Weter	Management District
(SJRWMD) thr JEA continues conservation, of JEA will furthe	ough a twenty-year consolidate to execute its long-term sustexpanding the reclaimed water develop the comprehensive	ainability water resource plan or er system, and transferring of w	(CUP) that was issued in 2011. centered on promoting vater through river crossings. eneration water resource portfolio
totals to 48.7 b	illion gallons per year. The J he limit. The CUP provides f	luly 31, 2017 year-to-date actua	on gallons per day (mgd) which all withdrawal is 117 mgd, which mately 2 mgd through CY2021 to t.
itemized 5-yea portfolio, which	r and 10-year capital improve	JEA's existing infrastructure, a ement plans. The cost of the namercial water purification, a 3	
prepare the Ar		n only, no Board action is requi r Plan, implement short-term ar	red. Staff will continue to nd mid-term actions, and further
For additional	linformation, contact: Brian	Roche, VP/GM Water Wastev	vater Systems at 904-665-6580
Submitted by: PEM	/BJR	Commit	tments to Action

• Safety • Service

Integrity

• Growth² • Accountability

JEA is a premier service provider, valued asset and vital

partner in advancing our community.

community through high-value energy and water solutions.

Earn Customer Loyalty

2 Deliver Business

Excellence

Develop an Unbeatable Team



INTER-OFFICE MEMORANDUM

August 4, 2017

SUBJECT: WATER SUPPLY SUSTAINABLITY PLAN

FROM: Paul E. McElroy, Managing Director/CEO

TO: JEA Board of Directors

BACKGROUND:

In 1997, JEA became the Water/Sewer provider in Duval County serving 180,000 customers and has since invested over \$3 billion in the following two decades purchasing private utilities, consolidating plants and rebuilding a significant portion of the infrastructure. Currently, JEA provides service to over 340,000 water, 265,000 sewer, and 10,000 reclaimed customers in Duval, northern St Johns County, most of Nassau County, and a small portion of northwest Clay County. Water quality and long-term sustainability of the water supply are the utmost objectives in JEA's current and future water supply plans.

Northeast Florida's water supply is regulated by the St. Johns River Water Management District (SJRWMD) through a twenty-year consolidated Consumptive Use Permit (CUP) that was issued in 2011, and administratively revised on August 4, 2016. The CUP permits and limits JEA's consolidated annual groundwater withdrawal from the Floridan Aquifer system through 50 conditions. The conditions include withdrawal limits on individual groundwater wellfields, requirements on reclaimed water, well testing, water quality monitoring, metering and reporting.

The current groundwater withdrawal limit for CY2017 is 133 million gallons per day (mgd) which totals to 48.7 billion gallons per year. The July 31, 2017 year-to-date actual withdrawal is 117 mgd, which is 12% below the limit. The CUP provides for annual increases of approximately 2 mgd through CY2021 to an expected increased limit of 142 mgd in CY2021 if all conditions are met. There is a possibility to further increase the annual consolidated groundwater withdrawal limit to 155 mgd in CY2031 if very significant reclaimed water use and additional requirements are met. However, there are other specific items in the CUP that are projected to be more restrictive than the consolidated groundwater withdrawal limit such as Condition 50, Post-River Crossing wellfield allocations. Condition 50 restricts the withdrawals from specific wellfields, including ones within the projected high growth South Grid and Nassau County service areas.

DISCUSSION:

JEA continues to make significant investments to increase water supply capacity by drilling new wells, installing water transmission lines, implementing best practices in wellfield management, promoting water conservation, and investing over \$100 million in reclaimed water infrastructure. The objective is to sustain the long-term health of the Floridan Aquifer and to provide reliable and high quality water to customers. The Total Water Management Plan (TWMP) was developed last decade as a long-term sustainability water resource plan. The TWMP continues to be implemented with a focus on promoting

Page 2

conservation, expanding the reclaimed water system, drilling new wells, implementing wellfield management programs, and transferring water through two river crossings.

Future water demand will potentially be met through innovative application of technologies such as the commercial use of water purification, a third river crossing, or the use of other supply sources such as the Intermediate Aquifer. The next generation water supply resources will be developed as part of a comprehensive plan that will include expanded use of the reclaimed water system and demand management plans, and an encompassing communication plan.

RECOMMENDATION:

Information only, no Board actions is required. Staff will continue to prepare the Annual Water Resource Master Plan, implement short-term and mid-term actions, and further develop a long-term comprehensive plan.

Paul E. McElroy, Managing Director/CEO

PEM/BJR

Water Supply Sustainability Plan

Board of Directors Meeting August 15, 2017



Agenda

Water Supply and Quality

- Water Source Floridan Aquifer
- Water Storage, Treatment and Distribution System
- Drinking Water Quality Standards
- Water and Reclaimed Unit Sales Trends
- □ Reclaimed Water Objectives
- □ Total Water Management Plan (TWMP)
- Wellfield Production Capacity, Sustainability and Water Quality
- Water Supply Sustainability Milestones

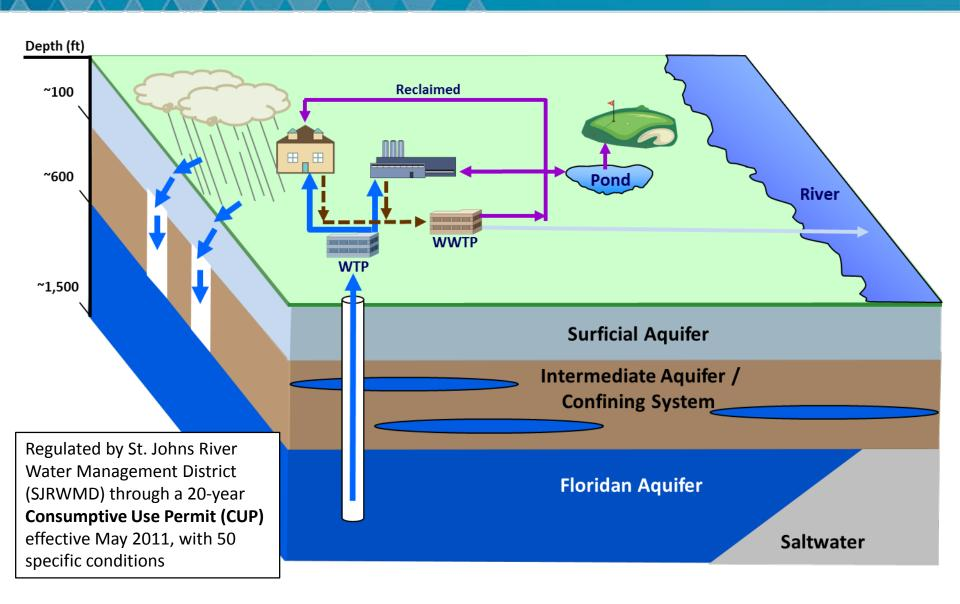
Consumptive Use Permit (CUP) Compliance

- □ Consumptive Use Permit Monitoring
- □ South Grid Water Supply Plan
- Water Purification "One Water"

Summary

Supplemental

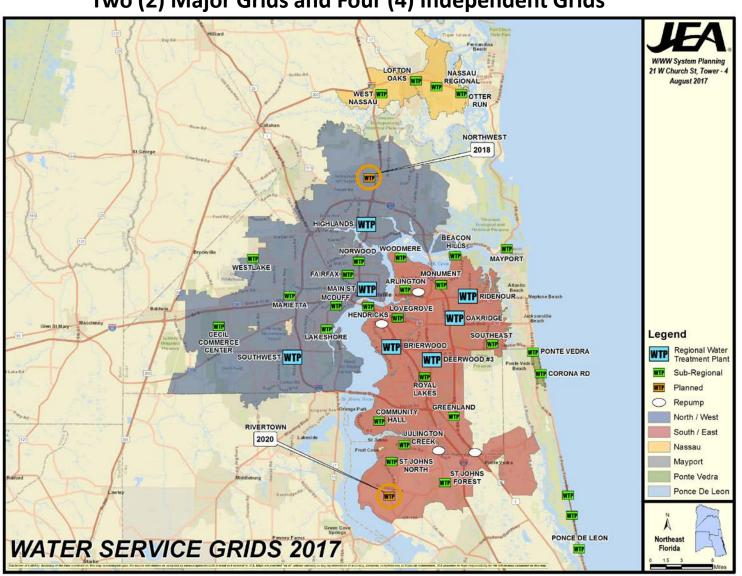
Water Source – Floridan Aquifer





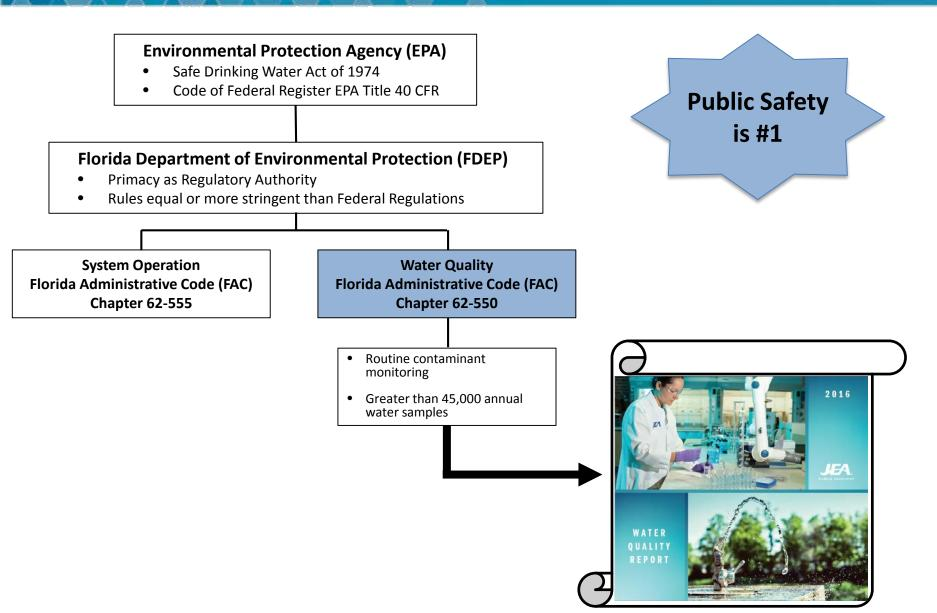
Storage, Treatment and Distribution System

Two (2) Major Grids and Four (4) Independent Grids

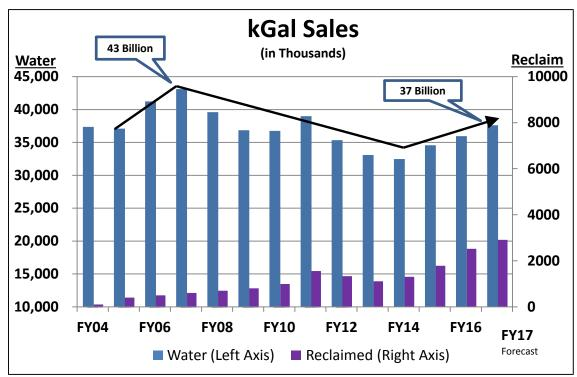




Drinking Water Quality Standards



Water and Reclaimed Unit Sales Trends



Sales Drivers

- ☐ Growth
- Weather
- **☐** Economic Conditions
- **☐** Demand Management
 - Conservation Messaging
 - Expanded Programs
 - ☐ Pricing Signals

Note: Unit sales are 12%-14% lower than CUP groundwater withdrawals due to metering, leakage, flushing, etc.

	2004	2005	2006	2007	2008	2009	2010	2011	2012	2013	2014	2015	2016	2017F
Monthly Residential kgals	6.9	6.5	7.0	7.0	6.4	5.9	5.9	6.2	5.5	5.2	5.0	5.1	5.2	5.2
kgal Sales (in 000s)	37,360	37,093	41,236	43,101	39,610	36,846	36,750	38,983	35,345	33,088	32,468	34,558	36,357	37,389
Inches of Rain	67.5	64.5	38.1	46.0	57.2	53.7	40.8	42.4	55.2	45.5	51.2	49.4	31.4	50.5 YTD
Days of Rain	125	131	97	102	106	105	96	82	103	122	119	114	98	74

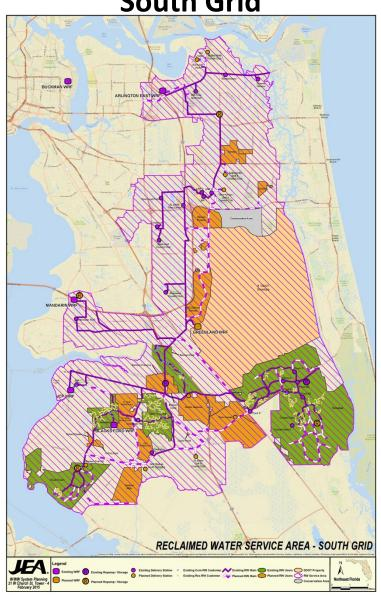
- Conservation messaging
- Economic downturn
- Increased combined utility bill

Reclaimed Water Objectives

CUP Compliance

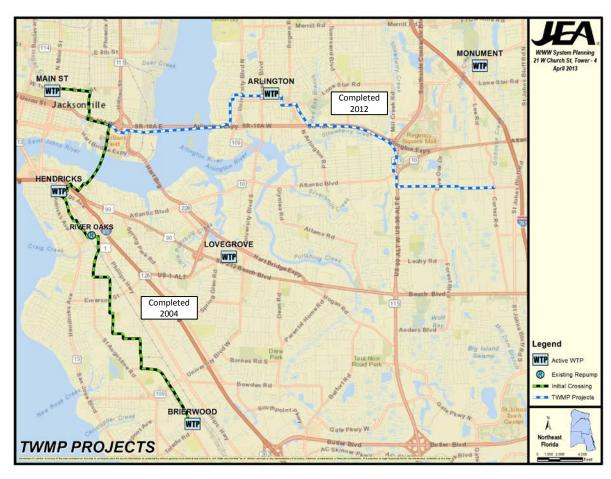
- Started in year 2000 with New Developments and bulk users such as golf courses, power plants and UNF
- Require new potable water connections within the Reclaimed Water Service Area to install reclaimed water pipe for irrigation at sites where JEA expects reclaimed service will become available within five years
- Retrofit of existing neighborhoods is not economically feasible
- Additional Reclaimed Water Service Areas include Nassau County and North Duval County





Total Water Management Plan (TWMP)

CUP Compliance







Three Key Components of TWMP

- ☐ Conservation messaging and price signals
- ☐ Reclaimed system expansion
- ☐ Transfer raw water through two river crossings

Wellfield Production Capacity, Sustainability and Water Quality CUP Compliance

CUP Condition 49

Wells of Concern

- Water quality monitoring
- Monitor chlorides and sulfides
- Prevent salt water intrusion

CUP Condition 50

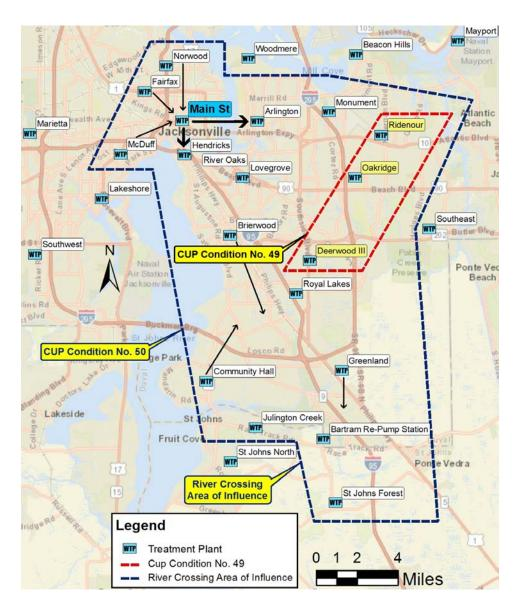
South Grid Allocation

Restrictions came into effect:

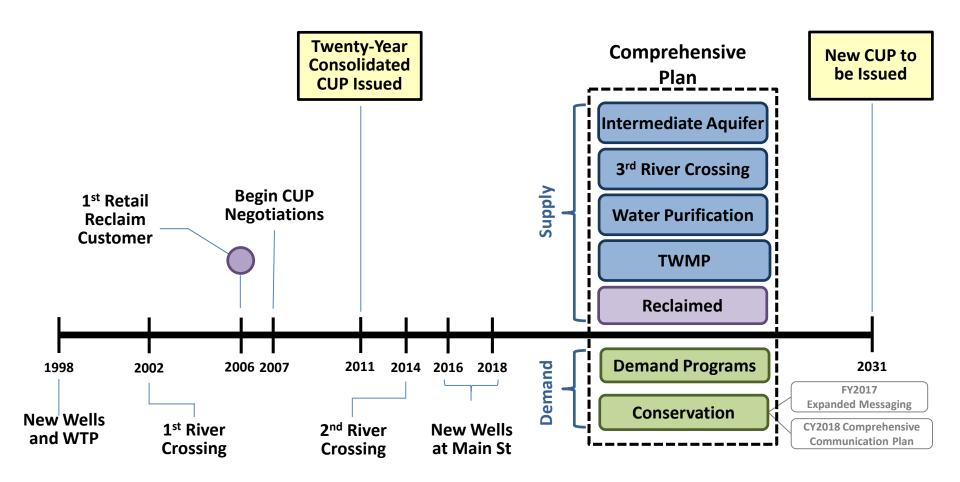
- ☐ 2nd river crossing
- 2014 Greenland WTP

iWATER:

- ☐ Integrated Water Supply Testing and Rehabilitation
- ☐ Well rehab and performance
- River crossing area of influence: 84 of JEA's 137 raw water wells
- ☐ Hydraulic and water quality modeling



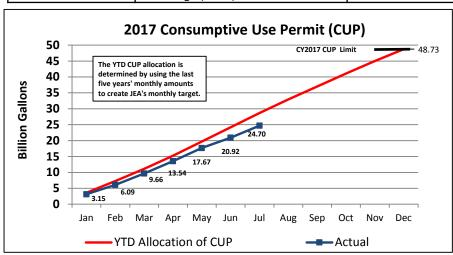
Water Supply Sustainability Milestones



Consumptive Use Permit (CUP) Compliance

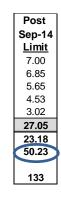
Monthly Board Operations Report – CUP Compliance

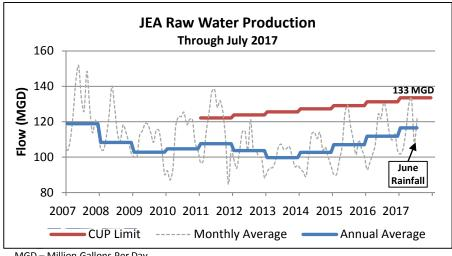
Compliance	Metric – CY Basis	FY2017	2017 Target	2016	2015
Water	CUP Limits (MGD)	117	133 limit	112 (131 limit)	107 (131 limit)
South Grid	Wellfield Allocation (MGD)	50.17	< 50.23 limit	52.95 (<50.23 limit)	47.50 (<50.23 limit)
Reclaim	Usage (MGD)	20	15	16	13

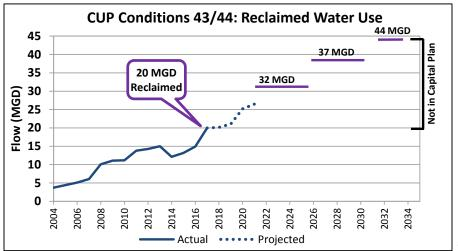


CUP Condition 50: South Grid Wellfield Allocation Limits

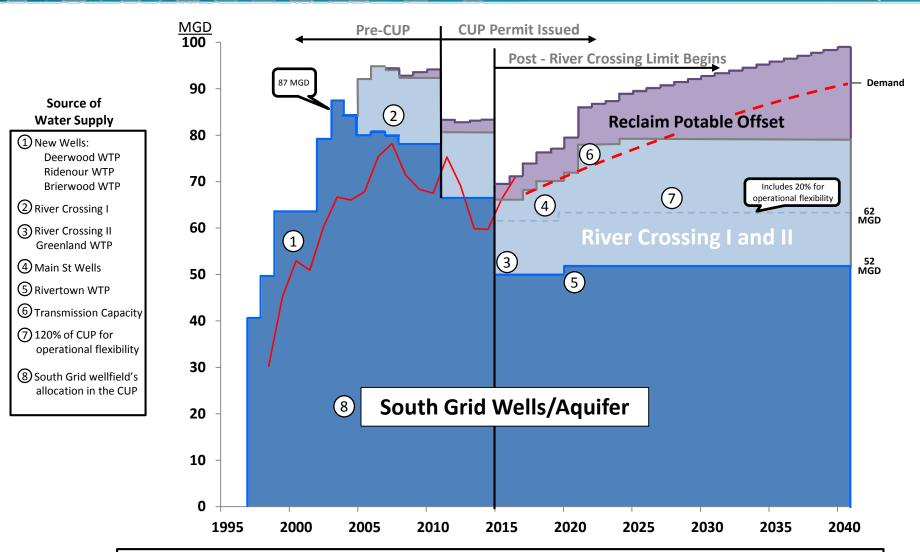
		Act	uals		
Critical Wallfields	2013	2014	2015	2016	YTD 2017
Critical Wellfields					
Deerwood III	6.96	7.01	6.67	7.88	7.96
Ridenour	5.97	6.39	6.66	7.64	6.77
Oakridge	8.78	6.23	4.99	5.79	5.18
Greenland		1.53	4.27	4.16	4.02
Brierwood	5.58	4.53	2.84	3.36	3.17
Subtotal	27.29	25.69	25.43	28.83	27.10
Other Wellfields	22.21	20.92	22.07	24.12	23.07
Total South Grid	49.50	46.61	47.50	52.95	50.17
Total System MGD	100	104	107	112	117





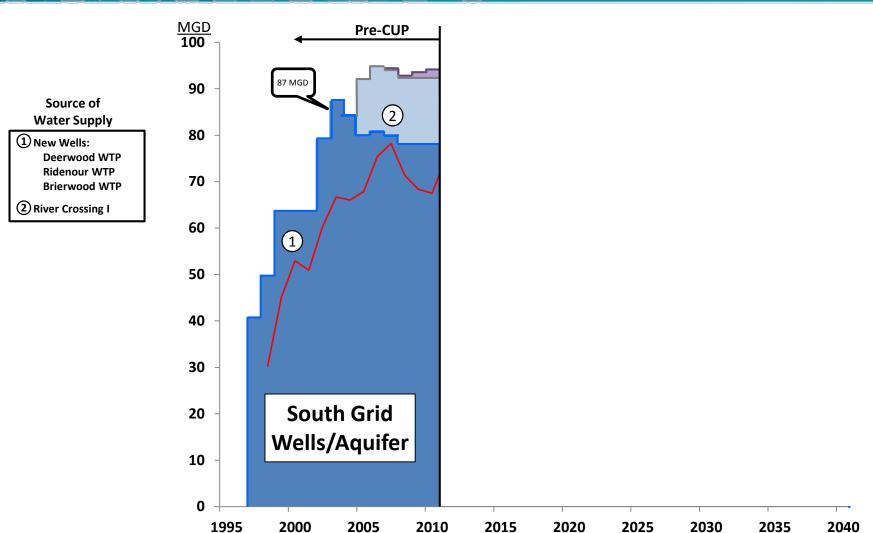


CUP Compliance



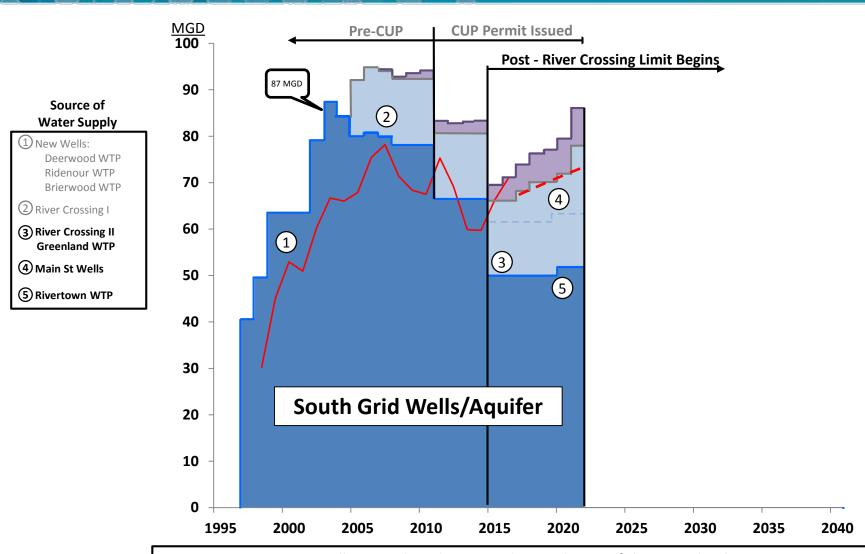
Leverage future South Grid Demand (Growth and Development) with reclaimed water, evaluate water purification, and a 3rd river crossing, or other alternate supply sources

CUP Compliance



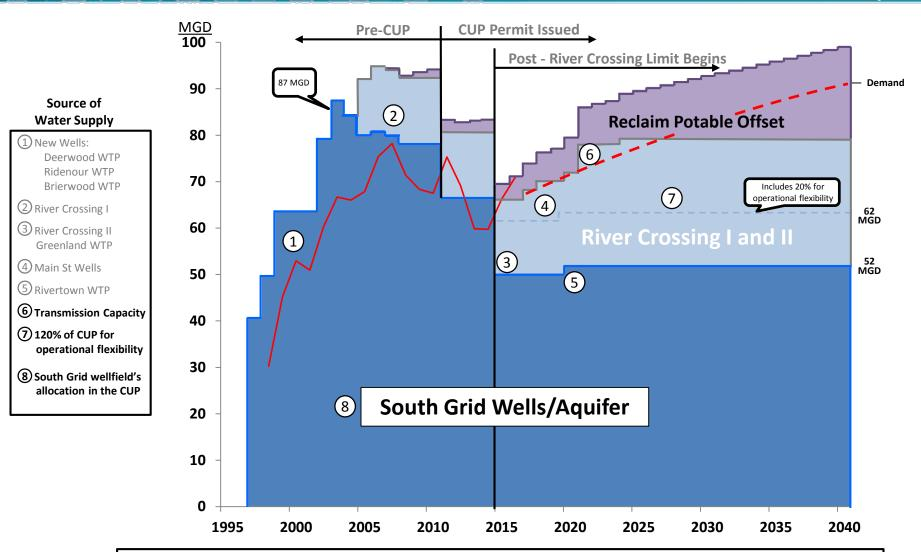
- New Wells and WTPs to rapidly provide water supply during 1998/1999 drought
- River Crossing I provided 10MGD transfer capacity beginning in CY2004
- CUP Issued effective May 2011

CUP Compliance



- Post-River Crossing allocation limit begins with completion of the Greenland WTP
- New Wells at Main St WTP in CY2016, 2017, 2018, and new Rivertown WTP in CY2020
- New Rivertown WTP in CY2020

CUP Compliance



Leverage future South Grid Demand (Growth and Development) with reclaimed water, evaluate water purification, and a 3rd river crossing, or other alternate supply sources

Water Purification - "One Water"

CUP Compliance

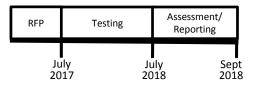


Concurrent Testing

@ Buckman &

@ Southwest

- A Reverse Osmosis (RO)
- B Biologically Active Carbon Ozone (Bac – Ozone)



- Side by side technical evaluation
- Concentrate/Permeate evaluation
- Aquifer Recharge evaluation
- Utility and District Collaboration
 - Stakeholder Outreach

Dec

2016

Phase II Pilot

\$15 million

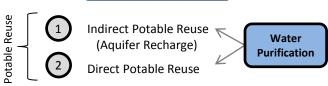
Funding: 50% / 50%

1 MGD Brick and Mortar Facility constructed at Buckman or Southwest WWTP

Phase III Commercial

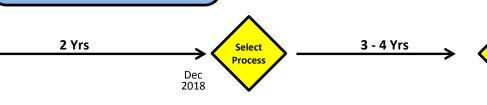
\$100's millions


Funding: 75% / 25%





Commercial scale facility would take four to five years to engineer and construct





Summary

Objective: Manage Aquifer withdrawal to most effectively sustain the water <u>supply</u> and water <u>quality</u>, while meeting the water <u>demand</u> of the growing Northeast Florida Region and the JEA Service Area

Action Plans:

- ☐ Short-term: New wells, pipelines, storage tanks, and conservation messaging
- **Mid-term**: Further develop the comprehensive plan for further expanding the water resource portfolio. Complete mid-term initiatives such as water purification evaluation, FY2018 communication plan and expanded demand management programs. Consider a 3rd river crossing, the use of the intermediate aquifer or other supply sources.
- □ **Long-term**: Implement the comprehensive plan to increase water supply and reduce per capita demand

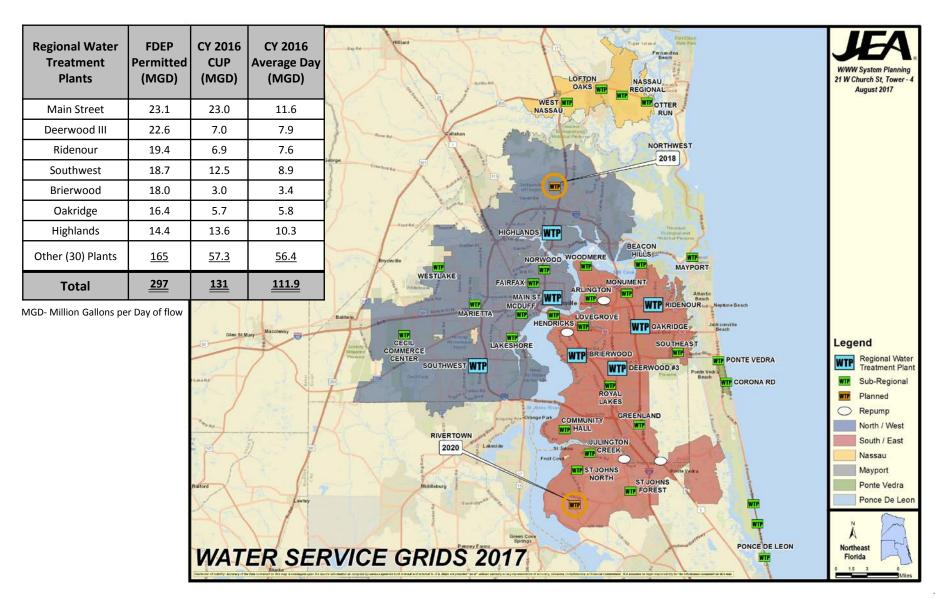
Recommendation: Information only, no Board action is required

Staff will continue to prepare the Annual Water Resource Master Plan, implement short-term and mid-term actions, and further develop a long-term comprehensive plan.

Supplemental



Water Supply - Water Treatment Plants





Public Water System – Drinking Water Quality Standards

Environmental Protection Agency (EPA)

- Safe Drinking Water Act of 1974
- Code of Federal Register EPA Title 40 CFR

Florida Department of Environmental Protection (FDEP)

- Primacy as Regulatory Authority FAC Chapter 62-550 and FAC Chapter 62-555
- Rules equal or more stringent than Federal Regulations

System Operation Florida Administrative Code (FAC) Chapter 62-555

Water Quality
Florida Administrative Code (FAC)
Chapter 62-550

- The minimum pressure for distribution system is 20 psi to prevent intrusion of materials
- There are no specifications regarding the water age as long as it meets the regulatory guidelines as established by EPA/FDEP
- If a break occurs and the main is fed from two sides, pressures may be maintained in the water main
- There are no minimum flow velocities for drinking water distribution systems

- Chlorine minimal residual ≥ 0.2 mg/L; MRDL for chlorine 4.0 mg/L
- LRAA of TTHM < 0.08 mg/L; HAAS < 0.06 mg/L
- Total Coliform Monitoring Rule Absence/Present
- Lead and Copper Rule
- Primary and Secondary List MCL; example Fluoride
- Consumer Confidence Report (JEA's Annual Water Quality Report)

Water Supply Action Plan

Short-term 0 – 6 Months	Mid-term 7 – 36 Months	Longer-term 36 – 120 Months
Ongoing: Continue rehabilitation of the south grid wellfield	2018: 3.5 MGD Main St Well # 15 South grid storage tanks	FY2020: 1.8 MGD Rivertown WTP Consider alternative water supply including intermediate aquifer wells
Dec 2017: 3.5 MGD Main Street Well #13 - transfer to south grid	Construct transmission lines to increase transfer from Main St WTP	3 rd River Crossing Pipeline Plan for 10-15 MGD from the west side of the River if needed
Optimize supply with minor CUP modifications including back-up wells Main St Wells Reclaimed Augmentation Wells	Water Purification Pursue Partnerships/Funding Sources □ \$2.3 Million R&D Bench Test □ \$15 Million, 1 MGD Pilot Plant	Study results of Water Purification and Water Supply Methodology Aquifer Recharge Direct Potable Reuse

- ☐ Sustain the pristine Floridian Aquifer fresh groundwater supply
- Diversify the source water portfolio to potentially include potable reuse, or the intermediate aquifer, prior to considering other long-term potential sources utilized in Florida such as brackish water, surface water, stormwater, or seawater

Water Demand Action Plan

Short-term 0 – 6 Months	Mid-term 7 – 36 Months	Longer-term 36 – 120 Months
Expand conservation messaging across multiple channels	Develop comprehensive CY2018 communication plan, evaluating additional customer alerts	Adapt comprehensive communication plans, and enhance specific messaging
Engage thought leaders, and local government officials	Consider partnerships with developers for Florida Friendly landscaping alternatives	Identify more ways for the community to embrace drought tolerant landscaping
Evaluate expansion of demand side management (DSM) program	Evaluate rebates in an expanded DSM program for customer efficiency and alternative supplies	Evaluate DSM program and rebates for shallow wells and efficient landscaping
Analyze price signals to curb excess water usage	JEA expansion of reclaimed supply and transmission, and developer driven distribution	Examine value of residential reclaimed retrofits in overall supply/demand

- □ Expand conservation messaging and develop a CY2018 comprehensive communications plan
 □ Evaluate expansion of DSM program including rebates
- Evaluate expansion of DSW program including repates
- ☐ Consider implementing additional conservation based price signals

III. B. 3. Recommendation to Call a Public Hearing to Modify the Water and Sewer Rate Document



July 27, 2017

SUBJECT:	RECOMMENDATION TO CALL A PUBLIC HEARING TO MODIFY THE WATER AND SEWER RATE DOCUMENT						
Purpose:	☐ Inform	nation Only		equired	Advice/Direction		
Issue: JEA has an ongoing plan to review, update, and where possible, expand its rate options, to provide customers more rate choices for their utility services.							
Significance:							
		SEE	ATTA	ACH	ED		
Effect:	ME	EMO	RANI	DUN	I FOR		
Cost or Benef	it:	Γ	ETA	ILS			
			nends that the Bo neeting on Septe		on and call a public hearing to 7.		
For additional	l information, o	contact: Meliss	a Dykes				
Submitted by: PEM	<u> </u>	JEA is a premier service provider, valued asset and vital partner in advancing our community.	• Safety • Service • Growth² • Accountability • Integrity	11 E	ments to Action Earn Customer Loyalty Deliver Business Excellence Develop an Unbeatable Team		



INTER-OFFICE MEMORANDUM

July 27, 2017

SUBJECT: RECOMMENDATION TO CALL A PUBLIC HEARING TO MODIFY THE

WATER AND SEWER RATE DOCUMENT

FROM: Paul E. McElroy, Managing Director/CEO

TO: JEA Board of Directors

BACKGROUND:

As part of providing central wastewater service to 254,000 customers located in Northeast Florida, JEA operates 11 wastewater treatment plants. JEA's largest treatment plant, the Buckman Wastewater Treatment Facility (Buckman), treats an average of about 26 million gallons of wastewater each day. In addition to providing service to the Jacksonville core downtown area and a large part of the JEA's industrial base, Buckman treats the majority of biosolids produced at JEA's other regional wastewater treatment facilities, as well as landfill leachate from the City of Jacksonville's two primary landfills. As it has been a number of years since the costs of handling leachate were evaluated, JEA engaged Burton & Associates, now a part of Stantec, to identify and analyze the costs associated with treatment of this landfill leachate.

The City of Jacksonville operates the Trail Ridge and North Landfills in order to meet its solid waste disposal requirements. Landfill leachate is generated as a result of normal operations at these facilities and must be disposed of in an environmentally responsible manner. Landfill leachate is the liquid that percolates through landfills after rainfall events. While landfill leachate can vary significantly among landfills for a number of reasons, including age and the nature of the deposited waste, it generally contains significantly elevated concentrations of a number of waste constituents. As is the case in many communities, the City relies on the regional wastewater treatment facilities for proper disposal of landfill leachate, in this case, trucking leachate from both City landfills to Buckman.

The City has relied on JEA for these treatment services for many years. The original relationship involved reciprocal treatment services provided by each entity for the benefit of the other. The City delivered landfill leachate to JEA, and JEA delivered solids from its wastewater treatment processes for landfill disposal by the City. The two entities developed a special contract-wastewater-treatment rate to be charged to the City by JEA to reflect the benefit to JEA of the City's provision of landfill services. This "net" wastewater treatment rate was calculated to be \$.39 for each 100 gallons of leachate delivered by truck to Buckman. This rate has been in effect for many years and generates approximately \$77,000 of annual revenue based on the most recent 12 months of leachate volume.

Two significant changes necessitate a review and update of JEA's charges for treatment of landfill leachate – operational issues at Buckman and JEA's solids management processes have changed. Since that time, solids are now being processed for beneficial reuse, and are no longer delivered to the City's landfills.

This review was initiated in 2014 and concluded earlier this year. The results of the cost of service study performed by Stantec report that based on current assets and operating processes, JEA's current costs for leachate treatment using current treatment technology is approximately \$2.171 million per year, or

\$11.00 per 100 gallons, of which \$5.16 is marginal cost and the remainder is capital recovery. The City is currently charged \$0.39 per 100 gallons.

Due to the nature of the leachate and its impact on the wastewater system, many of the capital assets used in the process are in need of replacement. JEA is currently evaluating a replacement system for the treatment of biosolids, including the landfill leachate. This engineering and design study will take place over the coming year. The outcome of this study could have a substantial impact on the capital recovery portion of the cost of service.

JEA is required to set rates based on cost of service. Recognizing the potential impact of the treatment process analysis, staff recommends a two-step process for the adjustments needed, first to collect the marginal cost of leachate treatment and second to collect the full cost of service once the capital study is completed. The resulting cost does not include recovery for the capital assets needed to treat the landfill leachate, but allows JEA to recover the marginal operating costs of providing treatment on an annual basis. The following rate has been proposed for FY2018. This solution is only intended for FY2018 and JEA and the City will endeavor to create a recovery mechanism for the capital components of the rate once a new treatment process has been designed and engineered.

Cost Component	Cost (Per 100 Gal)
UV Energy Costs	\$2.11
UV Technician	\$1.62
UV Bulbs	\$0.78
Strength Costs	\$0.65
Total:	\$5.16

This marginal cost option recovers most of the normal and direct operating expenses identified in the study as being incurred due to the treatment of leachate at the Buckman facility. The components consist of the additional energy, personnel, and UV bulb replacement costs associated with the operation of all UV system trains at 100% rated capacity, instead of at design capacity. In addition, this rate includes the treatment plant process costs related to treating the high strength leachate stream based on measured loadings. At \$5.16 per hundred gallons, this option would fail to recover JEA's biosolids related costs of accepting the City's leachate volumes at about \$5.84 per hundred gallons, or over half of the total; however, it recovers the costs from primary treatment operations.

During FY18, JEA will analyze the treatment technology at Buckman, including an analysis of continuing UV treatment or converting to hypochlorite treatment. Once a decision is made with respect to the future treatment technology, JEA will collaborate with the City on an appropriate capital recovery mechanism to ensure service continues to be provided at cost. The capital recovery mechanism will be implemented for the FY19 budget year.

DISCUSSION:

Subject to Board direction, staff will prepare for a September 19, 2017 Public Hearing to modify the Water and Sewer Rate Document to include a leachate treatment rate of \$5.16 charge per 100 gallons.

RECOMMENDATION:

Staff recommends that the Board take action and call a public hearing to occur during the regularly scheduled Board meeting on September 19, 2017.

Paul E. McElroy, Managing Director/CEO

PEM/MHD/RFW

III. B. 4. Monthly Operational and Financial Review

III. B. 4.

Monthly Operational and Financial Review
Will Be Provided in a Supplemental Package

IV. A. Finance & Audit Committee Report

Return to Agenda

JEA FINANCE & AUDIT COMMITTEE AGENDA

 DATE:
 August 7, 2017

 TIME:
 8:00 – 10:00 AM

 PLACE:
 21 W. Church Street

8th Floor Conference Room

			Responsible Person	Action (A) Info (I)	Total Time
I.	ОРІ	ENING CONSIDERATIONS	Kelly Flanagan		
	A.	Call to Order			
	B.	Adoption of Agenda		А	
	C.	Approval of Minutes – May 8, 2017	Melissa Charleroy	Α	
II.	NΕ\	V BUSINESS			
	A.	Approval of Annual Internal Audit Plan	Steve Tuten/Lee Montanez	А	15 mins.
	В.	Annual Approval of Audit Services Charter	Steve Tuten	А	5 mins.
	C.	Audit Services - Quarterly ERM/Audit Update	Steve Tuten/Frank DiBenedetto	I	10 mins.
	D.	Ethics Officer Quarterly Report	Walette Stanford	I	5 mins.
	E.	Ernst & Young FY2017 Annual Financial Aud	lit Plan John DiSanto	А	20 mins.
	F.	Electric System and Water and Sewer System Fund Quarterly Report	m Reserve Joe Orfano	I	5 mins.
	G.	JEA Commercial Natural Gas Sales	Steve McInall	I	5 mins.
	H.	Plant Vogtle Update	Steve McInall/ Joe Orfano	I	15 mins.
	l.	JEA Energy Market Risk Management Policy	Report Steve McInall	I	5 mins.
	J.	Announcements			
		1. Next Meeting, December 5, 2017, 12:0 Lunch available at 11:15 AM	0 – 2:00 PM		
	K.	Committee Discussion Sessions			
		1. Ernst & Young	John DiSanto	I	5 mins.
		2. Director, Audit Services	Steve Tuten	I	5 mins.
		3. Council Auditor's Office	Robert Campbell	I	5 mins.
	L.	Adjournment			

IV. A. 1.

Approval of Minutes

JEA FINANCE & AUDIT COMMITTEE MINUTES May 8, 2017

The Finance & Audit Committee of JEA met on Monday, May 8, 2017, in the 8th Floor Conference Room, JEA Plaza Tower, 21 W. Church Street, Jacksonville, Florida.

Agenda Item I – Opening Considerations

- A. Call to Order Chair Kelly Flanagan called the meeting to order at 8:00 AM with Member Husein Cumber in attendance. Board Chair Pro Tem Tom Petway attended telephonically. Others in attendance were Paul McElroy, Melissa Dykes, Brian Roche, Mike Hightower, Mike Brost, Ted Hobson, Jody Brooks, Steve Tuten, Joe Orfano, Walette Stanford, Janice Nelson, Ryan Wannemacher, Steve McInall, Larry Pinkstaff, Dan Mishra, Barry Greenleaf, Tom Davis, David Jolley, and Judi Spann. Russ Jeans, Ernst & Young; David Cawton, Financial News and Daily Record; and Rob Smedley, RS&H, were also in attendance.
- B. Adoption of Agenda The agenda was adopted on **motion** by Mr. Cumber and second by Chair Pro Tem Petway.
- C. Approval of Minutes The March 13, 2017 minutes were unanimously approved on **motion** by Husein Cumber and second by Chair Pro Tem Petway.

Agenda Item II - New Business

- A. FY2018 Budget Presentation Melissa Dykes, Chief Financial Officer, introduced Ryan Wannemacher, Director, Financial Planning and Analysis. Ms. Dykes and Mr. Wannemacher presented and reviewed the FY2018 draft budget and process. Staff requested the Committee provide feedback and direction regarding the key strategic issues and major budget assumptions used in preparing the FY2018 operating and capital budget including revenue, O&M expense levels, interest rates and debt structure, financial metrics and regulatory accounting items. The proposed budgets include considerable internal funding for the capital program in an effort to support the "pay-go" philosophy. Ms. Dykes stated the budget includes a record high contribution to the City of Jacksonville General Fund in the amount of \$117.0 million. Mr. Wannemacher noted the revision to the slide FY2018 Electric System Budget: Debt Service revising JEA's credit rating to remove the positive rating. Staff also recommended that the Finance and Audit Committee provide feedback and direction, in its report or staff presentation to the Board at the May 16, 2017 meeting for final Board approval at the June 20, 2017 meeting. This presentation was received for information, advice and direction.
- B. Quarterly Audit Services Update Steve Tuten, Director, Audit Services, provided an update to the Committee regarding vacant positions, progress of the FY17 Internal Audit Plan, open audit and investigation report issues, Enterprise Risk Management (ERM) highlights, risks and trend report, and the Ethics Hotline Report. This presentation was received for information.
- C. Identity Theft Protection Program Fair and Accurate Credit Transactions Act (FACTA) Annual Risk Assessment Dan Mishra, Director, CIP Compliance, provided the annual report to the Committee as mandated by federal regulations governing identity theft. Mr. Mishra stated the primary objective of JEA's Identity Theft Protection Program (PII) is to prevent identity fraud involving JEA customers. This presentation was provided for information.
- D. Ethics Officer Quarterly Report Walette Stanford, Ethics Officer and Director, Workforce Strategies, provided an update regarding ethics inquiries, FY17 gift registry, Business Ethics Training Survey results and information on an upcoming Ethics Decision Tree handout to be distributed in August 2017. This presentation was received for information.

E. Treasury

- 1. Electric System and Water and Sewer System Reserve Fund Quarterly Report Joe Orfano, Treasurer, reviewed the Electric System and Water and Sewer System Reserve Fund Quarterly Report, which was received for information.
- 2. JEA Investment Policy Revision to Investment Limitations Joe Orfano, Treasurer, presented a revision to Table 1 of the JEA Investment Policy. Mr. Orfano stated the recommendation is to include the State of Florida Local Government Surplus Funds Trust Fund ("Florida Prime") in Table 1. The addition of Florida Prime would provide improved portfolio diversification and day-to-day operations, providing for the opportunity to improve the investment portfolio yield. On **motion** by Mr. Cumber and second by Chair Pro Tem Petway, the revision to Table 1 of the Investment Policy was unanimously approved.
- F. JEA Energy Market Risk Management Policy Report Mike Brost, Vice President/General Manager, Electric Systems, reviewed the Energy Market Risk Management Policy Report, which was received for information.

G. Announcements

1. The next Finance and Audit Committee meeting will be held on August 7, 2017, at 8:00 AM.

Paul McElroy, Managing Director/CEO, requested to add a New Business item consisting of the Draft Definitive Agreements for the Retirement, Decommissioning and Dismantlement of the St. Johns River Power Park. Handouts were provided to Committee Members including a summary of key transactions, draft timeline, comparison of term sheet against terms in definitive agreements, and draft Asset Transfer and Contract Termination Agreement. Staff will present this item for action at the May 16, 2017 Board Meeting. Paul McElroy recognized Jody Brooks, Mike Brost, Melissa Dykes, Larry Pinkstaff, Steve McInall, Latham & Watkins, LLP, and the General Counsel with Florida Power & Light Company for their hard work.

H. Committee Discussion Sessions

- 1. Ernst & Young At 9:24 AM, Ms. Flanagan dismissed staff and the Committee held a general conversation with Russ Jeans.
- 2. Director, Audit Services At 9:28 AM, Ms. Flanagan and the Committee held a general conversation with Steve Tuten, Director, Audit Services.
- 3. Council Auditor's Office The Council Auditor's Office was not in attendance.

Closing Considerations

With no further business claiming the attention of this Committee, the meeting was declared adjourned at 9:30 AM.

APPROVED BY:	
	Kelly Flanagan, Committee Chair Date:
Submitted by:	
Melissa Charleroy	

IV. A. 2. Approval of Annual Internal Audit Plan

community through high-value energy and water solutions.

service provider, valued asset and vital partner in advancing our community.



July 14, 2017

SUBJECT:	APPROVAL O	F ANNUAL IN	TERNAL AUDI	T PLAN				
Purpose:	☐ Inform	ation Only		equired	Advice/Direction			
the Professional Committee form	Issue: JEA's Audit Services adheres to the Institute of Internal Auditors' (IIA) International Standards for the Professional Practice of Internal Auditing (Standards), which require that the Finance & Audit Committee formally approves the Annual Internal Audit Plan, as stated in the Finance & Audit Committee Operating Policy.							
Significance:	High							
reviewed and i		with the Annua			ce & Audit Committee has allow Audit Services to be in			
Cost or Benef	it: There is no c	ost. See Effec	t above for Ben	efit.				
	d Board action tached FY2018			inance & Aud	dit Committee and the Board			
For additional	information, c	ontact: Stever	n V. Tuten, Direc	ctor, Audit Se	ervices			
Submitted by: PEM	/TEH/SVT							
	Energizing our community through high-value energy	JEA is a premier service provider, valued asset and vital	Safety Service Growth ²	Comm	Earn Customer Loyalty Deliver Business Excellence			

 Accountability Integrity

3 Develop an Unbeatable Team

FY18 Internal Audit Plan

Steve Tuten – Director, Audit Services Lee Montanez – Manager, Audit Services



FY18 Internal Audit Plan - Planning Guidance

- A cornerstone of our annual planning process is conducting a risk assessment of the identified auditable entities within JEA.
- We rely on the guidance of the Institute of Internal Auditors (IIA), which
 has established the International Professional Practices Framework
 (IPPF), the global authoritative guidance for the internal audit
 profession. The IPPF, through its Standards, presents the professional
 requirements for risk assessments conducted by internal auditors.



FY18 Internal Audit Plan - Risk Assessment & Audit Planning Approach

- Interviews with the nine Senior Leadership Team members, a combination of 95 risk assessment surveys completed by department Directors and 30+ follow-up meetings were used to identify perceived areas of risk and potential internal audits.
- This information was combined into an overall audit plan designed to address critical risks to achieving JEA's objectives while being sensitive to operational and regulatory requirements.
- The following approach was taken in creating the Audit Plan:

Information Gathering and Scoping

Information Analysis

Scoring & Ranking

Development of Internal Audit Plan



FY18 Internal Audit Plan - Risk Assessment Survey

- The risk assessment survey consisted of 27 questions (23 multiple choice and 4 open questions), designed for management to help identify and document risk factors related to their business objectives. These risk factors included:
 - Key Committee of Sponsoring Organizations of the Treadway Commission (COSO) objectives of operational, compliance and reporting risk.
 - Qualitative measures (Process complexity, governance matters and degree of change).
 - Potential impact risks (Financial and Reputational)
- Internal Audit surveyed management about these risks in each of the 95 areas of JEA's audit universe. We then combined the scores to determine the highest risk areas for JEA.
- A copy of the survey form is shown on Appendix pp. A6-A13.



Audit Plan Integration with ERM and Ethics & Investigations Audit

<u>Integration with ERM and Ethics & Investigations Audit</u> - Internal Audit risk assessment surveys include detailed information on JEA's Top Corporate Risks, and results & statistics from investigative cases. The Audit Plan includes specific information on Tier 1 and 2 risks applicable to each auditable entity.





FY18 Audit Plan - Description of Scheduled Audits

- The final plan has twenty-one (21) audits/projects scheduled:
 - Thirteen (13) new audits based on the FY2018 risk assessment process.
 - Two (2) recurring audits and/or projects.
 - Three (3) follow-up audits due to "Needs improvement" audit report rating.
 - Three (3) carry-over audits from FY2017.
- The proposed timeline for these audits is shown on page 7.
- A detailed list of these audits/projects, which includes an entity description and mapping to the relevant top corporate risks, is shown on Appendix pp. A1-A5.



FY18 Internal Audit Plan - Proposed Timeline

									FY 2	2018					
Audit/Project	Budgeted Hours	Auditor-in-Charge	Estimated Draft Report Date	Oct- 17	Nov- 17	Dec- 17	Jan- 18	Feb- 18	Mar- 18	Apr- 18	May- 18	Jun- 18	Jul- 18	Aug- 18	Sep- 18
2017 Safety and Health	100	David Arnold (DA)	10/31/17												
2017 Customer Revenue – Branch	100	Rashid Brittain (RB)	10/31/17												
2017 Permitting & Regulatory Conformance	200	Troy England (TE) / New Auditor (NA)	11/15/17												
JEA and SJRPP FY2017 Performance Pay Audit	200	TE	11/30/17												
TEA Audit	300	Laurie Gaughan (LG) / RB	*Fieldwork only*												
Disaster Recovery Follow-Up	250	RB	12/15/17												
Customer Experience Centers	400	DA	01/31/18												
W/WW Project Engineering & Construction	500	TE / NA	02/15/18												
T&D Electric Transmission Planning	450	LG	02/15/18												
Telecommunications and Support	450	RB / NA	03/31/18												
Personnel Out Process (POP) Process Audit	300	DA	03/31/18												
Utility Locate Services / 3rd. Party Claims	350	TE	06/15/18												
Benefit Services	350	NA	06/15/18												
Transmission and Substation Maintenance	450	LG	06/30/18												
Tax Administration	300	DA	06/30/18												
Technology Infrastructure	500	RB	07/31/18												
Response and Environmental Programs	350	TE	09/30/18												
W/WW Reuse and Treatment	400	NA	09/30/18												
Electric Production Engineering and Outages	450	LG	09/30/18												
Meter Operations Follow-Up	275	DA	09/30/18												
Information Security Follow-Up	275	RB	10/31/18												
FY2018 Action Plan Follow-Up	625	All Staff	N/A												
FY2019 Annual Risk Assessments	300	All Staff	N/A												





Appendix

- The following supplemental documents are included in the Appendix, and were cross-referenced in the preceding presentation:
 - A1-A5 Proposed FY18 Internal Audit Plan with Details (pp. 6-7)
 - A6-A13 Risk Assessment Survey for FY18 Internal Audit Plan (pp. 3-4)



II.A. 8/7/2017

Title	Entity Description	Top Corporate Risks
Electric Systems		
Electric Transmission and Substation Maintenance	Perform required maintenance on substation equipment including tap changes, transformers, switches, and breakers. Perform and track battery maintenance per NERC reliability standards (short and long term). Provide proactive life cycle predictions based on asset health.	Tier 2 Long-term Planning/Load Forecasting (E06) FERC/NERC O&P Reliability & Compliance (E09) Infrastructure Maintenance – Electric System Assets (E11) Public and Employee Safety (H03)
T&D Electric Transmission Planning	Responsible and accountable for the long-term planning of the generation, transmission, and distribution components (i.e. production and delivery) of the electric system such that the core service of providing electricity to current and future markets is done reliably, cost effectively, and in compliance with regulatory requirements.	Tier 1 Weather and Climate Change Impact (C16) New Technology (C03) Tier 2 Long-term Planning/Load Forecasting (E06)
Electric Production Engineering and Outages	Supports both combustion turbine (CT) and solid fuel generating plants through the Availability Improvement Program (AIP), root cause analysis, capital project definition, engineering design, and efficiency monitoring & testing. Also includes predictive maintenance.	Tier 1 Effluent Limit Guidelines for Steam Units (E02) Coal Combustion Residual Rule (CCR) (E03) CIP Compliance (E07) Tier 2 Disaster Recovery/Business Continuity (C07) FERC/NERC O&P Reliability & Compliance (E09) Infrastructure Maintenance – Electric System Assets (E11) Public and Employee Safety (H03)

Title	Entity Description	Top Corporate Risks
Water / Wastewater Systems		
Water Wastewater Reuse & Treatment	Provides potable and reclaimed water for delivery to customers.	Tier 1 Water Supply Management/Long-term Planning (W01) Physical Security (Facilities Infrastructure Security and Regulatory Compliance) (C02) Sanitary Sewer Overflow Management (W03) Tier 2 Infrastructure Maintenance – Water/Wastewater Systems (W04) Infrastructure Destruction Due to Severe Weather (E13) Public and Employee Safety (H03) Water Quality Management (W06)
Water Wastewater Project Engineering & Construction	Manages the planning, engineering, and construction processes associated with upgrades, repair or new construction of water utility infrastructure.	Tier 1 Water Supply Management/Long-term Planning (W01) Physical Security (Facilities Infrastructure Security and Regulatory Compliance) (C02) Tier 2 Sanitary Sewer Overflow Management (W03) Infrastructure Maintenance – Water/Wastewater Systems (W04) Public and Employee Safety (H03)
Financial & Logistical Services		
Utility Locate Services/3 rd Party Claims	Responsible for maximizing redlining GIS, third party damage recovery, OSHA recordable incident-free and maintaining accuracy in locating lines.	Tier 2 Infrastructure Maintenance – Electric Systems (E11)

Title	Entity Description	Top Corporate Risks
Tax Administration	Responsible for the processing of tax billings, payments	Tier 2
	and exemptions.	Other Regulatory Compliance (C09)
Customer Relationships		
Water Meter Services Follow-Up	Maintains JEA's residential, commercial and industrial	<u>Tier 1</u>
	water meters and systems to ensure accurate readings	Customer Relationship Management (C01)
	for billing purposes.	Tier 2 Infrastructure Maintenance – Water/Wastewater
		Systems (W04)
		Disaster Recovery/Business Continuity (C07)
Customer Experience Centers	Responsible for handling customer inquiries as they	<u>Tier 1</u>
	relate to the start, stop and transfer of service, and billing concerns.	Customer Relationship Management (C01)
	billing concerns.	
Information Technology		
Information Security Follow-Up	Protects information and information systems from unauthorized access, use, disclosure, disruption, modification, perusal, inspection, recording or destruction.	Tier 2 Cyber Security Information Protection (T02) Cyber Security Business Disruption (T03) Technology Services Resource Optimization (T05) Customer Relationship Management (C01) Other Regulatory Compliance (C09)

Title	Entity Description	Top Corporate Risks					
Disaster Recovery Follow-Up	Provides oversight and coordination of all activities associated with system restoration tasks, including testing, updating plans and coordinating Disaster Recovery exercises.	Tier 2 Staffing (H02) Technology Infrastructure Reliability (T01) Cyber Security Business Disruption (T03) Technology Services Disaster Recovery/Business Continuity (T04) Technology Services Resource Optimization (T05)					
Technology Infrastructure	Provides infrastructure services associated with equipment and software used to support enterprise systems. Also provides support for middle-tier code deployment, tape backup and restore, Citrix, SharePoint, corporate email and Critical Cyber Assets associated with CIP.	Tier 2 Staffing (H02) Technology Infrastructure Reliability (T01) Cyber Security Business Disruption (T03) Technology Services Resource Optimization (T05)					
Telecommunications & Support	Provides communication services such as: radio, fiber, network, wireless, business phones. Also responsible for leasing fiber and cell towers.	Tier 1 Revenues and Expenses Management (F01) Tier 2 Technology Infrastructure Reliability (T01) Cyber Security Business Disruption (T03) Technology Services Resource Optimization (T05)					
Public Affairs							
Response and Environmental Programs	Responds to emergency environmental incidents and provides prompt and appropriate actions that reduce the likelihood of adverse environmental impacts.	<u>Tier 1</u> Effluent Limit Guidelines for Steam Units (E02) Coal Combustion Residual Rule (CCR) (E03) Cooling Water Intake Structures 316(b) (E05)					

Title	Entity Description	Top Corporate Risks
Human Resources		
Benefits Services	Responsible for administering benefits for JEA	Tier 1
	employees and retirees, in accordance with plan	Revenues and Expenses Management (F01)
	documents, and for ensuring consistent application of	Tier 2
	operating procedures.	Staffing (H02)
		Cyber Security Information Protection (T02)
		Tier 3
		Benefits Risk (H04)
Personnel Out Process (POP) Process	Process for removing "active" physical and system	Tier 2
	access to users due to retirement, resignation and	Staffing (H02)
	involuntary separation.	Cyber Security Information Protection (T02)
Compliance		
None.		
Recurring Audits / Projects		
JEA/SJRPP Performance Pay Audits	Determine if achieved levels of performance were	
	calculated in conformance with the incentive plan	
	approved by JEA's Board of Directors.	
The Energy Authority (TEA) Audit	Audit of TEA's East Coast Operations performed by a	
	team of representatives from several member utilities.	
Annual Risk Assessments	Identifying and prioritizing risks to the business. We will	
	use these assessments to develop the FY 2019 audit	
	plan.	
Action Plan Follow-Up & Reporting	Ensure that management's action plans are being	
	implemented and are working effectively to mitigate	
	internal control deficiencies reported in internal audit s	
	and investigations.	

II.A. 8/7/2017



Audit Services Risk Assessment Survey FY2018 Planning

Purpose

Audit Services uses this survey to generally assess the internal controls your department has in place to mitigate risks and help achieve its goals. Your survey responses will assist Audit Services in developing our annual risk-based audit plan and allocating the necessary staff resources for conducting the selected audits.

Instructions

Please read the survey questions carefully, and mark the best answer for each. Under each question, there is a section to add additional information, if necessary. Please complete <u>only</u> Section I of this assessment; Audit Services will complete Sections II-V.

Please let us know if you have any questions. Your cooperation is greatly appreciated.

Certification

The information provided is true and objective to the best of my knowledge and ability.

Completed by: Enter Name
Title: Enter Title

Department: Enter Department
Cost Center: Enter Cost Center

Date: Enter Date

Audit Services use only

Reviewed By:Enter NameDate:Enter DateApproved By:Enter NameDate:Enter Date

Section I

Enter your comments here

1. **Department's Strategic Initiatives and Goals** (*Please distinguish between short-term and long-term*)

Reserved for comments by Internal Audit 2. **Key Metrics** – Are these used to assess progress toward meeting the department's goals? Key Metrics have been developed and are used to assess progress toward established П goals. Key Metrics are in the process of being developed or are partially in place to assess progress. Key Metrics have not been developed. Enter your comments here Reserved for comments by Internal Audit **Operations or Transactions** managed by your department: inherently complex, require a significant amount of time, coordination or extensive training? Relatively simple processes and time commitments, with minimal training. Moderately complex, somewhat time-consuming, requires significant training. Extensive operations that are very time-consuming and require extensive training. Enter your comments here Reserved for comments by Internal Audit **Workforce** – How effective has been your Department in replacing employees who have 4. retired or resigned from JEA over the past 12 months? Very effective. Moderately effective, but some positions are still open. Ineffective as many positions are still open, which has affected operations. Enter your comments here Reserved for comments by Internal Audit 5. **Significant Changes** in staff size, funding, functions, systems, key positions and/or responsibilities of the department during the past year (describe changes, if applicable). No significant changes have occurred. Moderate changes. Continuous and large-scale changes have been made, or are expected in the near future. Enter your comments here Reserved for comments by Internal Audit Status of Written Policies and Procedures, including any desktop procedures. 6. Policies are in place, with no recent significant updates. Written procedures, which support the policies, are in place. Policies are in place; however, employees are not always familiar with the policies and adherence to procedures is not always enforced. Limited or no written policies and procedures, or substantially outdated.

Reserved for comments by Internal Audit 7. **Business Continuity** – Adequacy of plan after Hurricane Matthew. Plan was successfully executed during Hurricane Matthew, with short and long-term disruption coverage. Several minor issues were encountered with the execution of the plan during Hurricane Matthew. Major issues prevented the plan from being executed, which did not effectively address short and long-term disruption. Enter your comments here Reserved for comments by Internal Audit Service Level Quality - Impact on JEA if the department's services were not provided 8. at the usual or expected level? Nominal, if any. П Moderate impact, likely short-term. Significant impact creating serious internal problems that could impair JEA's reputation. Enter your comments here Reserved for comments by Internal Audit 9. Management Overrides – In your opinion, to what degree can established controls or policies be circumvented in this department? Complete inability to circumvent controls. Ability to override some controls without detection. Ability to override most controls without detection. Enter your comments here Reserved for comments by Internal Audit 10. **Departmental Training** (JEA-required training excluded) Provided at least regularly; employees consider training is adequate and effective. Some training provided, but more is needed. Little or no training provided, and may not be adequate or effective. Enter your comments here Reserved for comments by Internal Audit 11. **Impact of Federal or State Regulations** – Consider both current and pending. П None, or minimal. Moderate. Significant.

Enter your comments here

12. **Fines or Penalties** assessed or levied by regulatory agencies in the past year (*describe*): Not applicable Less than \$5,000 per occurrence, not exceeding \$20,000 in total. At least one fine or penalty exceeding \$5,000. Enter your comments here Reserved for comments by Internal Audit **Agencies/Organizations** that may review or monitor your department (*describe*) 13. Limited to local Agencies and/or Organizations, no exposure to fines or penalties. May include State/Federal Agencies and/or Organizations with exposure to fines or penalties. Enter your comments here Reserved for comments by Internal Audit 14. **Cross-Dependencies** of other JEA business units and this department: Department is mostly self-contained. П Department provides/receives limited informational/service needs to/from several dependent business units within JEA. Department provides/receives very complex informational needs to/from numerous П dependent business units within JEA. Enter your comments here Reserved for comments by Internal Audit 15. **Degree of Information Confidentiality** produced or handled by the department. Not confidential, is generally available to the public, and its release would not result in any potential loss or embarrassment to JEA. Information is available to designated employees of JEA in connection with their jobs. П Release to the public or to an unauthorized department could result in minor financial loss or moderate embarrassment or violation of an individual's privacy. Information produced by this department requires protection against unauthorized or premature disclosure. Such disclosure could result in serious loss or embarrassment or could adversely affect the department or JEA. Enter your comments here Reserved for comments by Internal Audit **Incorrect or Inaccurate Data** – its impact on the department's operations and/or ability 16. to provide service. None or minimal. Moderate impact. Serious impact.

Enter your comments here

Reserved for comments by Internal Audit

Enter your comments here			
Rese	erved for comments by Internal Audit		
17.	Management / Employee Turnover over the past 12 months.		
	None, or minimal.		
	Moderate turnover.		
	Significant turnover.		
Ente	r your comments here		
Rese	erved for comments by Internal Audit		
18.	Technology Services (TS) impact on your department over the past 12 months.		
_			
	No changes; nominal impact. Significant changes.		
	TS environment has changed or been replaced, affecting most key operations.		
_	r your comments here		
	erved for comments by Internal Audit		
11050	a vod for comments by internal radii		
19.	Communication with External Parties, such as legislators, city personnel, and news		
	media or citizens groups.		
	None, or minimal. Occasional.		
Ento	Significant and often. r your comments here		
	erved for comments by Internal Audit		
IXOSC	A ved for comments by internal radii		
20.	Inventory/Materials		
	No inventory, or nominally valued. No specialized inventory or materials.		
	Inventories are at relatively moderate dollar amounts and do not include specialized		
	items.		
	Inventories are valued at high dollar amounts or include specialized items.		
	r your comments here		
Rese	erved for comments by Internal Audit		
21.	Reputational Risk impact on JEA if errors or problems within the department receive		
	negative publicity?		
	Minimal impact, not a likely occurrence.		
	Moderate impact, but generally manageable.		
	Significant impact due to the high degree of interest emanating from customers or		
г.	external parties.		
	r your comments here		
1/626	erved for comments by Internal Audit		

Potential Fraud, Waste or Loss - What is the worst case, or most likely, scenario for possible loss in your department (description of event and estimated financial loss)?

Enter your comments here Reserved for comments by Internal Audit

23. **Total Budget** (All Accounts): Cost Center: Enter Cost Center

FY	Total Budget	Operating Budget	Capital Budget
2017	Enter Amount	Enter Amount	Enter Amount
2016	Enter Amount	Enter Amount	Enter Amount
2015	Enter Amount	Enter Amount	Enter Amount

24.	Revenue-generating activities.			
	No revenue is generated.			
	Minimal revenue is generated.			
	Moderate to high revenues are generated.			
Enter	your comments here			
Rese	rved for comments by Internal Audit			
25.	External Audits / Consulting Reviews during the past year. (Not including annual			
	Ernst & Young financial audit).			
	None.			
	Audits or reviews which are not required by external regulations.			
	Audits and/or reviews which are generally required by external regulations.			
Ente	your comments here			
Reserved for comments by Internal Audit				
26.	Next Internal Audit – If your department was selected for an audit in FY18, do you foresee obstacles regarding its timing?			
	No.			
	Maybe, based on possible events. (describe below, if known)			
	Yes, an audit scheduled next year would not be advisable.			
Ente	your comments here			
Rese	Reserved for comments by Internal Audit			

27. **Additional Concerns or Risks** – Please provide a brief description.

Enter your comments here Reserved for comments by Internal Audit

<u>Section II – Internal Audit History</u>

Please identify any audit reports related to this Department.

Fiscal Year	Audit Report Rating	Comments
Enter Year	Enter Report Rating	Enter Comments
Enter Year	Enter Report Rating	Enter Comments
Enter Year	Enter Report Rating	Enter Comments

Section III - ERM Top Corporate Risks

Please identify and provide a brief description of Top Corporate Risks that pertain to this department.

Tier	Risk Name	Description
Enter Risk	Enter Risk Name	Enter Description
Tier		
Enter Risk	Enter Risk Name	Enter Description
Tier		
Enter Risk	Enter Risk Name	Enter Description
Tier		

Section IV - EHL

Please identify any EHL case and outcome for this department.

Fiscal Year	EHC Case Number	Outcome / Comments
Enter Year	Enter Case Number	Enter Outcome /Comments
Enter Year	Enter Case Number	Enter Outcome /Comments
Enter Year	Enter Case Number	Enter Outcome /Comments

<u>Section V – Risk Scores</u>

	OSO	OR	2	4	6	7	8	Sum	Avg.
		OK							
		CR	1	1	1	2	13	Sum	Avg.
		CK							
	DD	1	4	1	.5	16	Sum	Avg.	
		RR							

	PC	3	19	20	Sum	Avg.
	10					
ive es	$\mathbf{C}\mathbf{M}$	25	26		Sum	Avg.
	GWI					
alifa Sas	DC	5	17	18	Sum	Avg.
₽Z	Me DC					
	CCE	9	10		Sum	Avg.
	CCE					

→ DEI		22	23	24	Sum	Avg.
sks	FII					
R is	DDI	21			Sum	Avg.
	rki					

IV. A. 3. Annual Approval of Audit Services Charter



July 14, 2017

SUBJECT:	ANNUAL APPROVAL OF AL	JDIT SERVICES CHARTER						
Purpose:	☐ Information Only		Advice/Direction					
	pproves the JEA Audit Service		udit Committee annually reviews no revisions to the charter since					
Significance:	Medium							
			and is in agreement with the Audit the Charter and IIA Professional					
Cost or Benefit: There is no cost. See Effect above for Benefit.								
	d Board action: Staff recommended tached version of the Audit Ser		udit Committee and the Board					
For additional	information, contact: Steven	V. Tuten, Director, Audit Ser	rvices, 904-665-5206					

Submitted by: PEM/TEH/SVT



Commitments to Action





Purpose

The purpose of JEA's internal audit function is to provide independent and objective assurance and consulting services designed to add value and improve JEA's operations. Internal Audit helps JEA to accomplish its objectives by bringing a systematic, disciplined approach to evaluate and improve the effectiveness of internal control, compliance, and governance processes.

Authority

The Director, Audit Services is the Chief Audit Executive (CAE) and reports administratively to the Chief Risk and Compliance Officer, as established by the Chief Executive Officer. On audits involving Compliance Department functions, the Director, Audit Services reports directly to the CEO. The Director, Audit Services also meets quarterly with the CEO, and reports to and meets quarterly with the Finance & Audit Committee of the Board of Directors.

The Director, Audit Services and Internal Audit Staff are authorized:

- To carry out a program of Internal Audit projects as necessary to fulfill the purpose and mission of the department, including an annual risk assessment and development of an annual audit plan.
- To have access to all JEA records, assets, properties, plants, computers, personnel, etc., with strict and absolute accountability for safekeeping and confidentiality while conducting their internal audit duties.

To minimize duplication of efforts, Audit Services will not audit JEA's financial statements, which are already audited by JEA's external auditors.

Mission

The Institute of Internal Auditors' (IIA) definition of internal auditing is: "an independent, objective assurance and consulting activity designed to add value and improve an organization's operations. It helps an organization accomplish its objectives by bringing a systematic, disciplined approach to evaluate and improve the effectiveness of risk management, control, and governance processes." The IIA's Mission of Internal Audit is "To enhance and protect organizational value by providing risk-based and objective assurance, advice, and insight."

The specific mission of JEA's Internal Audit is to perform comprehensive, objective audits (assurance services) and consulting reviews (consulting services) that fulfill the purpose outlined above while conforming to the IIA's Standard Practices, Code of Ethics, Definition of Internal Auditing, and Mission of Internal Audit.



Scope and Responsibilities

Internal Audit's responsibilities include both assurance services and consulting services, which are defined by the IIA as follows:

Assurance Services: "An objective examination of evidence for the purpose of providing an independent assessment on governance, risk management, and control processes for the organization. Examples may include financial, performance, compliance, system security, and due diligence engagements."

Consulting Services: "Advisory and related client service activities, the nature and scope of which are agreed with the client, are intended to add value and improve an organization's governance, risk management, and control processes without the internal auditor assuming management responsibility. Examples include counsel, advice, facilitation, and training."

Activities performed by Internal Audit in executing its assurance and consulting services responsibilities include, but are not limited to, the following:

Assurance/Audit Activities

- Evaluate the effectiveness of controls over the reliability and integrity of management information. Ascertain the level of compliance with policies, procedures, laws and regulations.
- Review operations to evaluate whether established objectives and goals are being achieved.
- Assist management in identifying operational, financial, regulatory and reputational risks, and assess JEA's ability to adequately mitigate these risks.
- Conduct objective reviews of company business activities, operations, internal controls and performance management systems, and report results to JEA management.
- Proactively consult with internal customers on recommendations and the implementation of action plans, and monitor results.
- Perform engagement level audit planning and risk control assessment.
- Perform action plan follow-up.

A detailed description of audit practices is contained in Procedures for Conducting Internal Audits ASC0500 113.

Annual Risk Assessment and Audit Plan Activities

 Perform annual risk assessment activities and develop an annual audit plan. The CAE will present the annual audit plan to the Finance & Audit Committee for review and approval. Annual risk assessment/audit plan development will be performed according to Audit Services Procedures ASC0500 1101 Risk Assessment/Develop Audit Plan.



• The audit scope will be based on Internal Audit's assessment of risk. Audit coverage will focus on high risk areas as defined in the annual risk assessment process.

Consulting Activities

 Provide consulting services per Audit Services' Consulting Engagement Procedure ASC0500 CE, where the level of risk warrants our involvement. However, Audit Services does not act in an operating capacity, and cannot be part of the approval process.

Auditors will not be assigned to audits or projects in areas where they previously worked within the past 24 months, or where their degree of independence could be questioned in any other way.

Quality Assurance

Adequate supervision and quality assurance will be performed and documented for each auditor and each audit assignment as defined in Audit Services' Quality Assurance Improvement Program (QAIP) Procedure ASC0500QA, which includes external peer reviews as required by the IIA, at least every five years beginning in 2005.

Reporting

Detailed written reports will be prepared and issued to management following the completion of each audit. The contents will be discussed with auditee management before the reports are finalized, except in cases of fraud. Reports will generally be distributed to the Chief/Vice President/General Manager and Director/Manager of the area being audited, along with the Chief Executive Officer and the Chief Risk and Compliance Officer. Final audit reports are also submitted to the Council Auditor's office and the Office of the Inspector General for the City of Jacksonville. Quarterly summaries of audit results are presented to the Finance & Audit Committee of the Board of Directors.

JEA Management Responsibilities

Although the role of Internal Audit is to assess internal controls, systems, procedures, risks, etc., JEA management retains full responsibility for ensuring that JEA maintains an appropriate framework of controls to reduce business risks to an acceptable level.

Management also has the responsibility and accountability for addressing weaknesses and inefficiencies identified in both External and Internal Audit Reports and for taking the necessary corrective action. If JEA management decides to accept a level of risk that Internal Audit believes is imprudent and improper, and this difference of opinion cannot be resolved, the CAE has the option to refer the matter to the Enterprise Compliance & Risk Committee (ECRC) for discussion and resolution, as stated in the ECRC Charter.



Management should immediately inform the CAE of any significant internal control problems, thefts, frauds, or unauthorized transactions.

Annual Review of Charter

This charter will be reviewed at least annually and revised as needed. The CAE will present the charter at least annually to the Finance & Audit Committee for review and approval.

Presented to the Executive Management Team October 5, 2004

Presented to JEA Board of Directors November 16, 2004

Revised January 7, 2009 to include the Finance & Audit Committee (F&AC)

Revised August 8, 2011 and presented to F&AC

Presented to the F&AC for review and approval Aug. 13, 2012, with no revisions

Presented to the F&AC for review and approval Aug. 12, 2013, with revisions

Presented to the F&AC for review and approval Aug. 11, 2014, with no revisions

Presented to the F&AC for review and approval Dec. 10, 2014, with revisions

Presented to the F&AC for review and approval Aug. 10, 2015, with no revisions

Presented to the F&AC for review and approval Aug. 8, 2016

Presented to the F&AC for review and approval Aug. 7, 2017, with no revisions

IV. A. 4. Audit Services - Quarterly ERM/Audit Update

Return to Agenda



IV. A. 4. 8/15/2017

July 14, 2017

SUBJECT:	AUDIT SERVI UPDATE	CES – QUARTI	ERLY ENTER	PRISE RISK I	MANAGEMENT (ERM)/AUDIT
Purpose:		nation Only	Action	Required	Advice/Direction
					tors with information on the ons & Audit activities.
maintain comp Program identi	liance with all p fies, assesses, up conducts inte	rocedures and r measures, mon	regulations. JE itors and activ	EA's Enterprise ely manages i	s and ensures that departments e Risk Management (ERM) risk. The Ethics Investigations to JEA's Ethics Hotline (EHL) and
	able to manageness operations		itor controls, id	dentifying issu	es to reduce and/or prevent
		to the organiza s in compliance			ce or management and the
Recommende information onl		n: No action rec	quired. The Q	uarterly Audit	Services Update is for
For additional	information, o	ontact: Steven	V. Tuten – Di	rector, Audit S	Services, 904-665-5206
Submitted by: PEM	/TEH/SVT				
	Energizing our community through high-value energy and water solutions.	JEA is a premier service provider, valued asset and vital partner in advancing our community.	Safety Service Growth ² Accountability Integrity	Commi	tments to Action Earn Customer Loyalty Deliver Business Excellence Develop an Unbeatable Team

Audit Services Q3 FY17 Report

Steve Tuten – Director, Audit Services
Lee Montanez – Manager, Audit Services
Frank DiBenedetto – Manager, Enterprise Risk Management



Audit Services Q3 FY17 Report – Table of Contents

	<u>Topic</u>	<u>Pages</u>
•	Internal Audit	3-6
•	Enterprise Risk Management (ERM)	7-14
•	Ethics Investigations & Audit	15-17



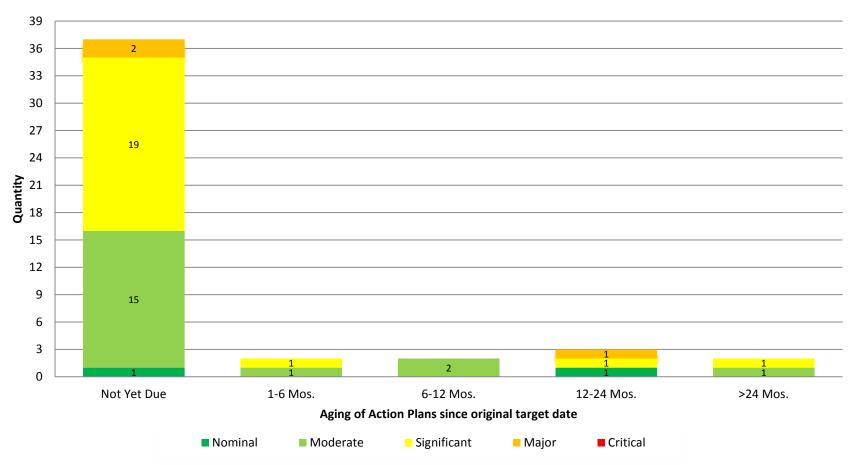
Internal Audit Team Highlights

- Senior Auditor Position Our top candidate has accepted our offer. We anticipate his start date will be in early August.
- FY17 Internal Audit Plan We are slightly behind schedule, due primarily to the open position most of the fiscal year, but still have a good chance of completing the Plan. The current timeline and details regarding the FY17 Plan is shown on pages 5-6.
- Open Audit and Investigation Report Issues As of 6/30/17, there were 46 open issues requiring management's corrective action plans. This represents an increase of 25 open items since our last report. However, this is primarily a timing issue due to the recent issuance of several audit reports. See pg. 4 for the distribution of these issues by issue rating and action plan due date.



Open Audit and Investigation Report Issues

Aging of Open Action Plans (46) by Issue Rating and Due Date





FY17 Internal Audit Plan - Schedule

			Ð	/ 2017 Hov	IZ.	Eirs	st Draft Repor	ţ		F. 1		20 Ti		
Audit/Project	Auditor-in- Charge	Status	Budgeted Hours (adjusted)	Actual Hours	Will Meet/Met Budget	Audit Estimate due date (italics if apdated)	Actual Date	Will Meet/Met Due Date	Comments	Final Draft Report Date	Audit Report Rating		Aug	
2016 Disaster Recovery <i>(360 hrs. in FY16)</i>	Rashid Brittain (RB)	Final Report Issued	0	19		8/29/2016	9/12/2016		Included in this report due to the audit rating and hours used in FY17.	4/11/2017	Needs Improvement			
2016 Distribution, Development & Joint Projects <i>(400 hrs. tatal)</i>	Troy England (TE)	Final Report Issued	60	257	•	8/29/2016	1/6/2017	•	Exceeded budget due to the time it's taken to thoroughly go through each project and grasp the processes involved.	2/27/2017	Satisfactory			
2016 Facilities Management (375 hrs. total – 116 hrs. in FY16)	David Arnold (DA) / Chris Page (CP)	Final Draft Issued	259	188	•	11/7/2016 ₍₁₎	12/2/2016	•	Audit Estimate updated due to Call Center work during Hurricane Matthew. Exceeded budget due to issues related to ADA. Chris Page hrs. not included in calculation. Working with Management to update action plans before sending to the City.	1/17/2017	Satisfactory			
2016 System Protection & Controls (350 hrs. total - 191 hrs. in FY16)	Laurie Gaughan (LG)	Final Report Issued	159	155		11/8/2016 (1)	11/8/2016		Audit Estimate updated due to Call Center work during Hurricane Matthew	11/29/2016	Satisfactory			
Information Security <i>[FY16 - 68h/s.]</i>	RB	Final Draft Issued	500	643	•	212112017 ₍₁₎	4/13/2017	•	Audit Estimate updated due to Call Center work during Hurricane Matthew. Hours overage due to complex audit report with 18 issues and a "Needs Improvement" rating.	6/16/2017	Needs Improvement			
TEA Audit	LG	Completed	100	99		No Report	N/A	N/A	Audit conducted 11/14-18/16. Nebraska Public Power District (NPPD) led audit.	N/A	Final report to be issued by NPPD.			
JEA & SJRPP FY2016 Performance Pay Audit	TE	Completed	200	79		11/22/2016 (JEA)	11/17/2016 (SJRPP) 11/22/2016 (JEA)		Memos were issued for JEA and SJRPP Performance Pay reviews.	11/17/2016 (SJRPP) 11/22/2016 (JEA)	-			
Real Estate Services & Revenue Contracts	CP/DA	Final Draft Issued	350	132		1/23/2017	2/10/2017		Hours for Randstad resource (CP) are not tracked on this spreadsheet.	5/4/2017	Satisfactory			
SJRPP Enviro Engineering & Preventive Maintenance	LG	Final Report Issued	350	348	•	2/28/2017	3/1/2017		Workpaper review is completed. First draft report is projected to be issued by due date.	3/27/2017	Satisfactory			
Security	DA/RB	Final Draft Issued	DA - 375 RB - 175	DA - 310 RB - 149		2/28/2017	3/22/2017		Estimated due date was not met due to complex workpaper review process.	5/5/2017	Satisfactory			
W/WW Reuse & Delivery	TE	Second Draft Issued	440	486		4/18/2017	5/16/2017		Estimated due date was not met due to complex report issue development.	TBD	Satisfactory			

Notes:

(1) Updated due to Hurricane Matthew call center duties.

	Audit will be/has been completed within estimated hours and due date.
0	Audit will be/has been completed slightly above estimated hours and due date. (No more than a 16% variance)
	Audit will be/has been completed significantly above estimated hours and due date.
N/A	Not Applicable or no data.



FY17 Internal Audit Plan - Schedule

			Ð	/ 2017 Hou	IIS .	Eir	st Draft Repo	d .		Final	Audit Report Rating	2017 A Timeli		
Audit/Project	Auditor-in- Charge	Status	Budgeted Hours (adjusted)	Actual Hours	Will Meet/Met Budget	Audit Estimate due date (italics if apdated)	Actual Date	Will Meet/Met Due Date	et	Draft Report Date		Jul	Aug	Sep
Electric Production CT Operations	LG/RB	Final Draft Issued	LG-400 RB-68	LG-398 RB-61		6/6/2017	6/13/2017		Met hours estimate, first draft slightly delayed.	7/12/2017	Satisfactory			
Meter Operations <i>(Formerly Water Meter Services)[2]</i>	DA/CP	First Draft Issued	450	557		6/15/2017	7/13/2017		Estimated due date not met due to complex audit and report.	TBD	Needs Improvement			
Payroll and Compensation	RB	Testing	392	270		7/31/2017	TBD		On track to meet due date and not exceed budgeted hours.					
Emergency Preparedness	TE	Testing	350	137		8/15/2017	TBD		On track to meet due date and not exceed budgeted hours.					
Electric Distribution and Construction Maintenance	LG	Planning	400	56		9/26/2017	TBD		On track to meet due date and not exceed budgeted hours.					
P-Card follow-up	DA	Planning	300	10		TBD								
Safety and Health	DA	Planning	300	8		TBD								
Customer Revenue - Branch (3)	RB	Not Started	300											
Permitting and Regulatory Conformance	TE	Not Started	400											
FY2017 Action Plan Follow-Up	All Staff	Ongoing	400	367										
FY2018 Annual Risk Assessments	All Staff	Not Started	300	201										

Notes:

(2) Business requested to also audit electric meters.

(3) Replaces Receivables and Collections audit due to Director's request.

	Audit will be/has been completed within estimated hours and due date.
	Audit will be/has been completed slightly above estimated hours and due date. (No more than a 10% variance)
	Audit will be/has been completed significantly above estimated hours and due date.
N/A	Not Applicable or no data.



ERM Committee Structure

 Purpose - JEA's ERM program identifies, assesses, measures, monitors and actively manages risk, including mitigation strategies and actions. Top corporate risks are reviewed monthly by the Enterprise Compliance & Risk Committee (ECRC) & quarterly with the Board.

ECRC & Subcommittees

- Electric Risk
- FERC/NERC/CIP Electric Compliance
- Fuel and Purchased Power
- Debt and Investment
- Revenue and Expense Management
- Technology Projects
- Information Security Governance (new)*
- Compliance Oversight
- Water and Wastewater Regulatory Compliance



The new Information Security Governance Committee establishes a corporate-wide governance structure and coordination between the corporate technology functions and those within the various operation areas. Responsibility for all company-wide activities related to identifying, assessing and mitigating significant information/cybersecurity-related exposure and threats.



ERM Corporate Risk Heat Map

iop Corporate Risk	KS	Score			
Tier 1 (See p. 10)		10-25			
Tier 2 (See p. 11)		5-9			
Tier 3 (See p. 12)		1-4			

	Almost Certain >90%	5	5	10	15	20	25			
	Likely 65-90%	4	4	8	12	16	20			
poo	Possible 35-65%	3	3	6	9	12	15			
Likelihood	Unlikely 5-35%	2	2	4	6	8	10			
	Rare <5%	1	1	2	3	4	5			
			1	2	3	4	5			
			Minor	Moderate	Significant	Major	Severe			
	Impact									

Score									
15-25	Red								
10-12	Orange								
8-9	Yellow								
4-6	Light Green								
1-3	Dark Green								

Impact x Likelihood



The risk score is a factor of the risk <u>impact</u> x <u>likelihood</u>, which helps us evaluate the criticality of the risks and the need for mitigation.

ERM - Tier 1 Top Corporate Risk Trends (Q3 FY17)

Risk E= Electric, W= Water/Wastewater. F= Financial, H= Human Resources, T= Technology, C=			FY	14		F	Y15			FY	16		ı	FY17	,	Long Term Risk Exposure Trend	Change
Corporate-wide. Risks are in order by risk score within Business Function	Q4	Q1	Q2	Q3 (Q4 Q	1 Q	2 Q:	3 Q4	Q1	Q2	Q3	Q4	Q1	Q2	Q3	(> 5 Years)	
Electric Risks																	
E01 - Carbon Emission Mitigation - Clean Power Plan	20	20	20	25	25 2	5 2	5 25	25	25	25	25	25	25	25	20	<→ Stable	х
E04 - Adverse Electric Commodity Supply and Pricing	12	12	12	12	12 1	2 1	2 12	2 12	12	12	12	12	12	12	12	⇔ Stable	
E03 - Coal Combustion Residual Rule (CCR)	15	15	15	15	15 1	5 1	10	10	10	10	10	15	15	15	15	⇔ Stable	
E05 - Cooling Water Intake Structures 316(b)	10	10	10	10	10 1	0 1	10	10	10	10	10	20	20	20	20	↔ Stable	
E06 - Long-term Planning/Load Forecast - Electric	6	6	6	10	10 1	0 1	10	10	10	10	10	10	10	10	10	↑ Increasing	
E07 - Critical Infrastructure Protection (CIP) Compliance	10	10	10	10	10 1	0 1	10	10	10	10	10	10	10	10	10	↑ Increasing	
Water/Wastewater Risks																	
W01 - Water Supply Management/Long Term Planning	12	12	12	12	15 1	5 1	5 15	15	15	15	15	15	15	15	15	↑ Increasing	
W03 - Sanitary Sewer Overflow Management	6	6	6	6	6 6	5 8	8	8	8	8	8	8	12	12	12	↓ Decreasing	
Corporate Wide Risks																	
H01 - Pensions	20	20	20	20	20 2	0 2	20	20	20	20	20	20	20	20	16	⇔ Stable	х
F01 - Revenues and Expenses Management	16	16	16	16	l.6 1	6 1	5 16	16	16	16	16	16	16	16	16	↑ Increasing	
C01 - Customer Relationship Management	12	12	12	12	12 1	2 1	2 12	2 12	12	12	12	12	12	12	12	⇔ Stable	
C02 - Physical Security (Facilities Infrastructure Security and Regulatory Compliance)	9	9	12	12	12 1	2 1	2 12	2 12	12	12	12	12	12	12	12	↑ Increasing	
C03 - New Technology				12	12 1	2 1	2 12	2 12	12	12	12	12	12	12	12	↑ Increasing	
C16 - Weather & Climate Change Impact										15	15	15	15	15	15	↑ Increasing	



These risks possess the greatest potential impacts to JEA. Most are due to external factors including economic factors, inherent risk and/or increased regulatory requirements.

ERM – Tier 2 Top Corporate Risk Trends (Q3 FY17)

Risk E= Electric, W= Water/Wastewater. F= Financial, H= Human Resources, T= Technology, C= Corporate-wide. Risks	FY13		FY	/14			FΥ	15			F	Y16			FY1	7	Long Term Risk Exposure Trend (> 5	Change
are in order by risk score within Business Function	Q4	Q1	Q2	Q3	Q4	Q1	Q2	Q3	Q4	Q1	Q2	Q3	Q	4 Q1	Q2	Q3	Years)	
Electric Risks																		
E02 - Effluent Limitation Guidelines	16	16	16	16	16	16	16	16	16	16	16	16	20	20	15	8	⇔ Stable	х
E09 - FERC/NERC (Section 693) O&P Reliability & Compliance	9	9	9	9	8	8	8	8	8	8	8	8	8	8	8	8	← Stable	
E10 - Nuclear Power Portfolio	8	8	8	8	8	8	8	8	8	8	8	8	8	8	8	9	↑ Increasing	х
E08 - SJRPP	9	9	9	9	9	9	9	9	9	9	9	9	9	9	9	6	↓ Decreasing	х
E11 - Infrastructure Maintenance - Electric Systems Assets	6	6	6	6	6	6	6	6	6	6	6	6	6	6	6	6	⇔ Stable	
E20 - Operations Technology Management - Electric	4	4	4	4	4	4	6	6	6	6	6	6	6	6	6	6	← Stable	
E12 - By Product Management	6	6	6	6	6	6	6	6	6	6	6	6	6	6	6	6	← Stable	
E13 - Infrastructure Destruction Due to Severe Weather	6	6	6	6	6	6	6	6	6	6	6	6	6	6	6	6	⇔ Stable	
Water/Wastewater Risks																		
W02 - Operations Technology Management - Water/Wastewater Systems	9	9	9	9	9	9	9	9	9	9	9	9	9	9	9	9	↔ Stable	
W04 - Infrastructure Maintenance - Water/Waste Water Systems	6	6	6	6	6	6	6	6	6	6	6	6	6	6	6	6	↔ Stable	
W06 - Water Quality Management												8	8	8	8	8	⇔ Stable	
Corporate Wide Risks																		
C05 - Records Management	9	9	9	9	9	9	9	9	9	9	9	9	9	9	9	9	↔ Stable	
C06 - Fraud Risk Management	9	9	9	9	9	9	9	9	9	9	9	9	9	9	9	9	↑ Increasing	
T02 - Cyber Security Information Protection	9	9	9	9	9	9	9	9	9	9	9	9	9	9	9	9	↑ Increasing	
H02 - Staffing	12	12	9	9	9	9	9	9	9	9	9	9	9	9	9	9	⇔ Stable	
H03 - Public and Employee Safety	6	6	6	9	9	9	9	9	9	9	9	9	9	9	9	9	↔ Stable	
T01 - Technology Infrastructure Reliability	12	12	12	12	12	12	4	4	4	4	8	8	8	8	8	8	→ Stable	
T03 - Cyber Security Business Disruption							8	8	8	8	8	8	8	8	8	8	↑ Increasing	
T04 - Technology Services Disaster Recovery/Business Continuity							8	8	8	8	8	8	8	8	8	8	→ Stable	
T05 - Technology Services Resource Optimization										9	9	9	9	9	9	9	↑ Increasing	
C07 - Disaster Recovery/Business Continuity	8	8	8	8	8	8	8	8	8	8	8	8	8	8	8	8	↔ Stable	
C08 - Black Swan (High Impact - Low probability event)	8	8	8	8	8	8	8	8	8	8	8	8	8	8	8	8	↔ Stable	
F03 - Credit Availability/Cost	6	6	6	6	6	6	6	6	6	6	6	6	6	6	6	6	↔ Stable	
C09 - Other Regulatory Compliance	6	6	6	6	6	6	6	6	6	6	6	6	6	6	6	6	↔ Stable	
F04 - Counterparty Risk	5	5	5	5	5	5	5	5	5	5	5	5	5	5	5	5	↔ Stable	
CO4 - External Influence on Policy	9	9	10	10	10	10	10	10	10	10	8	8	8	8	8	8	↔ Stable	



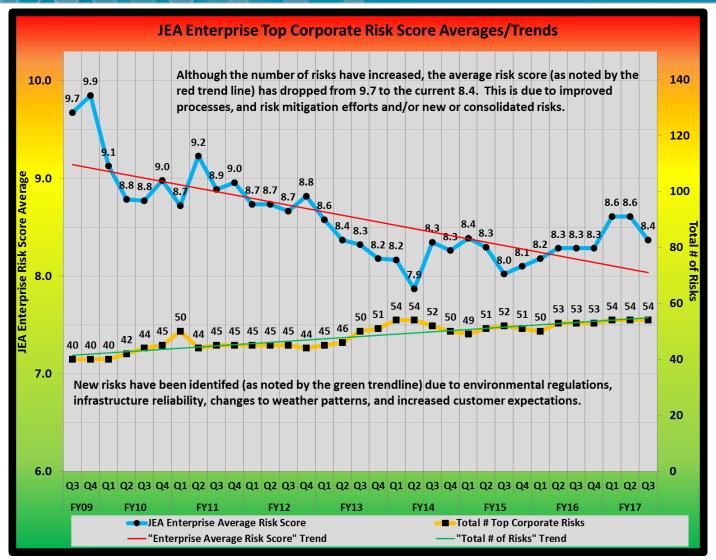
• These risks are primarily operational in nature. Although the impact can still be significant, JEA has more flexibility in mitigating the risks.

ERM – Top Corporate Risk Score Changes

Risk	Old Score	New Score	Score Change Justification
E01 - Carbon Emission Mitigation - Clean Power Plant	25	20	 We continue to monitor activities at the EPA and the Courts relating to changes to the rule. Although some form of CO2 emission reduction requirements is expected, the level of reduction may be less stringent and/or the timeframe for compliance extended. The decommissioning of SJRPP further reduces JEA's carbon footprint. Any new generation would have lower CO2 emission rates. Regardless of any future CO2 regulations (e.g. CPP), current market conditions continue to support use of natural gas which further reduces CO2 emissions. Accordingly, the risk score was changed from a 5/5 to a 5/4.
H01 - Pensions	20	16	 Based on the uncertainty of investment performance and the long term benefit of the tax revenue, the impact score remains the same. However, the likelihood of a significant negative unbudgeted financial impact has been diminished. As such, the risk score was changed from a 4/5 to a 4/4.
E02 - Effluent Limit Guidelines for Steam Units	15	8	 The rule is currently in effect with compliance as soon as possible but no later than 12/31/23. However, in response to a federal lawsuit, EPA has requested and was granted a stay of the compliance dates and may seek a reconsideration of the rule. The risk description was expanded to include potential lawsuits. Although the FDEP is considering establishing oversight over compliance with the rule, various environmental groups (e.g., Sierra Club) may still file lawsuits challenging various provisions of the rule, in an attempt to further encourage coal retirement. With the decision to decommission SJRPP, the cost of compliance was reduced from \$31M to \$6M. As such, the risk score was changed from a 3/4 to a 2/4.
E10 - Nuclear Power Portfolio	8	9	 The financial difficulties being faced by Westinghouse/Toshiba increases the likelihood that the project may experience delays and subsequent increased financial exposure. However, the financial impact, above the current reserves and the need to maintain power reserve margins with the closing of SJRPP, are expected not to exceed \$40 million. As such, the risk score was changed from a 4/2 to a 3/3.
E08 - SJRPP	9	6	 Based on the decision to decommission SJRRP, the risk description was changed to reflect the potential for cost overruns resulting from the physical dismantling of the plant and environmental remediation efforts as well as any activities such as increased traffic and noise concerns that can have negative reputational impact. The risk score was changed from 3/3 to a 3/2. The risk impact score was not changed since cost overruns may exceed \$15M, but the likelihood score was lowered from it being unlikely that those costs will be incurred.

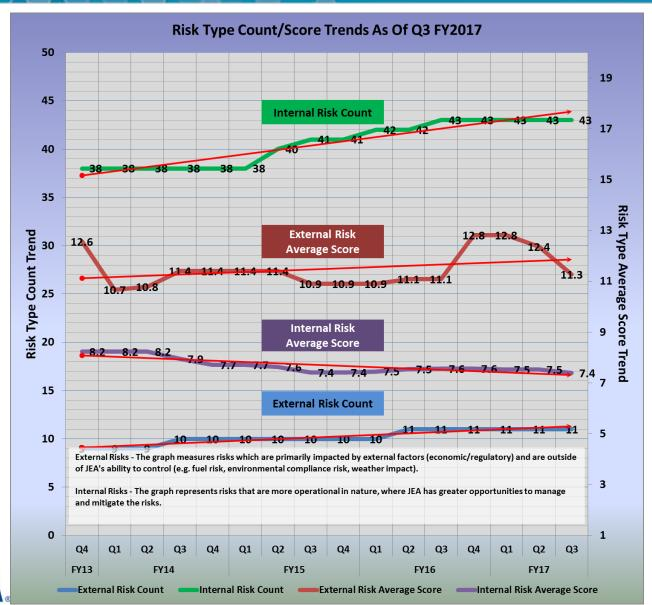


ERM – Top Corporate Risk Score Average/Trends





ERM – Top Corporate Risk Type Count/Score Trends





ERM – Current Projects

INITIATIVE	PROJECT SCOPE
Risk Validation/Key Risk Indicators (KRIs)	A pilot is underway to identify KRIs that would validate the effectiveness of current and/or open mitigations/controls and risk scores in managing risk exposure. The pilot will focus primarily on fraud risk/employee misconduct. Identifying KRIs for other top corporate risks will be determined by risk exposure and/or management concerns/feedback.
Expanding Corporate-Wide Risk Culture	We continue to train employees risk management principals, as well as skills to identify, evaluate and mitigate risks within their own business functions. Class is mandatory for all appointed staff with all managers/directors, but open to all.
District Energy (DE) Risks	Performing a risk assessment of the District Energy business with the focus on reliability, environmental compliance, and reputational impact in the event of a loss risk of services to our major customers (i.e., arena, hospital).
HIPAA Risk Assessment	In conjunction with business functions and TS, we are conducting a risk assessment of JEA's HIPAA requirements.
Supply Chain Risk Management	Working with Procurement and Financial Services areas to develop a process to evaluate counterparties utilized by various business functions both on financial stability (i.e. credit risk), potential disruption of services provided, and any vendor misconduct which can impact JEA's reputation.
Talking Points	In conjunction with the External Affairs group and risk owners developing consistent talking points for our external stakeholders (i.e. media, COJ, public) in the event any questions/concerns arise.
TEA	In conjunction with the business units, we are assessing the functions performed by TEA and how they are utilized by JEA.
Terrorism	In conjunction with Security Services, we are assessing the potential for terrorism risk to JEA in relation to potential impacts and identifying any significant gaps that require remediation – including Active Shooter risks and controls.



Ethics Hotline (EHL) Case Statistics

Open Cases	Cases Opened	Cases Closed	Open Cases
3/31/2017	3Q FY17	3Q FY17	6/30/2017
16	7	6	17

Categories For Cases Opened During 3Q FY17	
Alleged Fraud/Theft/Abuse	4
Conflict of Interest/Ethics Matters	1
Alleged Discrimination/Harassment	1
Other (General Inquiries)	1
Total	7



Summary of Closed EHL Cases - 3Q FY17

Reporting Source	Allegation	Investigation Results
External	JEA-16-09-0003 – JEA's Ethics Investigation & Audit Unit received information suggesting that a JEA employee may have falsified information on JEA's tri-annual car allowance survey. The mileage data from this survey determines the amount of the employee's monthly car allowance.	A review of the employee's mileage log documentation and other relative data determined the employee did qualify for the respective car allowance. However, our review of the survey process presented opportunities for improvement, of which feedback was provided to management.
EHL	JEA-17-03-0001 - A customer made a complaint that JEA assigned a relative's outstanding account balance of approximately \$900 to the customer's business account.	
External	JEA-17-03-0003 – An individual contacted JEA's Call Center to report that a contract employee was using drugs and selling customer social security numbers for money.	Given the nature of the allegation, law enforcement was contacted to determine the extent of any criminal activity. The investigation resulted in no evidence to substantiate the claim of ID theft. However, the allegation of ongoing drug use by the employee did have merit. As a result, the contract employee was terminated.



Summary of Closed EHL Cases - 3Q FY17 (cont.)

Reporting Source	Allegation	Investigation Results
External	JEA-17-03-0007 - A complaint came through JEA.com alleging an employee was using and selling drugs.	An employee could not be identified based on the name provided in the complaint. Several unsuccessful attempts were made to reach out to the complainant for additional information to help identify the individual in question. Also, a check with law enforcement did not result in a match for an alias name. Therefore, the case was closed.
EHL	JEA-17-05-0001 – A caller alleged a JEA Supervisor addressed a subordinate employee in a confrontational and critical manner. Also, the supervisor targeted the employee with unwarranted scrutiny.	Because this case dealt with possible workplace harassment, it was referred to Labor Relations. Their investigation did not find any specific evidence to either confirm or deny the allegation, but they indicated the employee was moved to a different position that does not report to the supervisor noted in the allegation.
External	JEA-17-05-0003 – JEA received an email containing an allegation that an employee was conducting a personal cosmetics business and often posts advertisements on social media during working hours.	We determined the individual in question was a JEA contract employee. Our investigation revealed the employee sent emails using JEA's email account to other employees for purposes of marketing cosmetic products. Additionally, the individual used a website to promote these products while at work. Based on the evidence found, the contract employee was terminated.



IV. A. 5. Ethics Officer Quarterly Report



July 18, 2017

SUBJECT:	ETHICS OFFICER QUARTERLY REPORT				
Purpose:					
Issue: The Ethics Officer Quarterly Report provides the JEA Board of Directors with information on the current ethics inquiries, hotline activity and training.					
Significance: JEA's Ethics Officer ensures information is shared and advice given regarding issues and questions.					
Effect: JEA is able to manage ethical concerns for the organization, ensuring compliance with business and governmental regulations.					
Cost or Benefit: JEA fosters an environment that ensures ethical behaviors.					
Recommended Board action: This item is for information only.					
For additional information, contact: Walette Stanford, 904-665-4282					

Submitted by: W. Stanford



Commitments to Action



JEA Ethics Officer Report

August 7, 2017

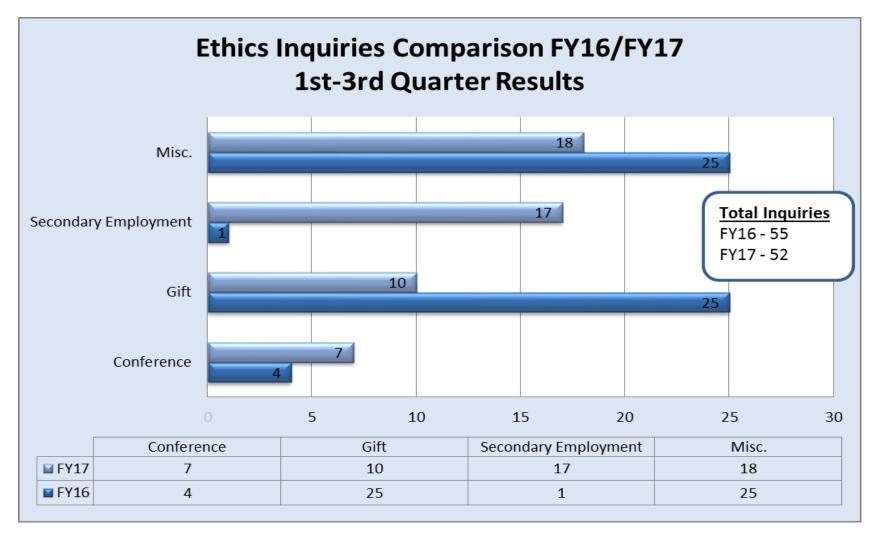
Creating an Ethical Culture

JEA will conduct its business fairly, impartially, in an ethical and proper manner, and in full compliance with all applicable laws and regulations.

Walette Stanford, Ethics Officer JEA/SJRPP



FY16/FY17 Comparisons





FY16/FY17 Gift Registry



Food Items: bakery gift basket, popcorn tins, Peterbrooke chocolate

Promotional items: t-shirts, beach towel, ball caps, promo jacket

Misc: promo water bottles, gift cards, coffee mug



^{*}FY17 Q4 value is only \$10.00 from data 9 days into the quarter.

Ethics Matter Resource Card



Ethics Matter

Reporting a Concern

JEA encourages open reporting and open communications. Reporting ethical violations is part of everyone's job and is expected. Retaliation against an employee who makes a good faith report is prohibited and will not be tolerated.

To file a report or seek guidance, you may:



Speak to your manager or next level of management



Call the Ethics Hotline at 1-800-805-3569



Email the JEA Ethics Officer Mailbox at ethicsofficer@jea.com



IV. A. 6. Ernst & Young FY2017 Annual Financial Audit Plan



July 17, 2017

SUBJECT:	ERNST & YOUNG FY201	7 ANNUAL FINANCIAL AUD	IT PLAN	
Purpose:	☐ Information Only		Advice/Direction	
(FAC) meeting outline the sco	to review the FY2017 annu	ual financial audit scope and ap / the E&Y team that will perforr	017 Finance & Audit Committee oproach. At that meeting, they will in the audit and present the key	
Significance: Auditing standards require the auditors to communicate certain matters to the governing board that may assist the Board in overseeing management's financial reporting process.				
Effect: To keep in compliance with the FAC Policy, a formal approval of the annual audit plan is required. The effect of the formal approval is to demonstrate that the governing board has reviewed and is in agreement with the plan. In addition, meeting with auditors to discuss the audit plan, assists the Board in overseeing management's financial reporting process.				
Cost or Benefit: There is no cost. See effect above for benefits.				
Recommende Audit Plan.	d Board action: Staff reco	ommends that the Board approv	ve the attached FY2017 Annual	
For additional information, contact: Janice Nelson				
Submitted by: PEM/MHD/JRN				





Commitments to Action



JEA

2017 audit plan

August 7, 2017





Ernst & Young LLP Suite 2400 201 North Franklin St. Tampa, Florida 33602 Tel: +1 813 225 4957 Fax: +1 866 870 7196 john.disanto@ey.com

The Finance and Audit Committee JEA

July 26, 2017

Dear Members of the Finance and Audit Committee,

We look forward to discussing the current year audit plan for JEA on August 7, 2017.

At that meeting, we will outline the scope of our services, identify the EY team that will perform the audit and present the key considerations that will affect the 2017 audit. We are providing the enclosed materials so you can familiarize yourselves with them prior to our meeting.

The audit is designed to express an opinion on the 2017 financial statements.

We are currently completing the planning phase of our audit, and have aligned our procedures to consider JEA's current and emerging business risks and evaluate those risks that could materially affect the financial statements.

We appreciate that JEA selected EY to perform its 2017 audit and are committed to executing a quality audit that embraces the responsibility of serving the Finance and Audit Committee.

Very truly yours,

John DiSanto Executive Director



Contents

Э.	-	
_	7	
u	n	
-	T 1	
•	7	
_		
1	~	
-	•	
ਢ		
	۲١	
'Д	n	
u		
ਢ		
-		

Executive summary

EY critical insights

Audit analytics roadmap

Our audit plan

5

6

7

- Client service team
- 8 Audit timetable
- 10 Areas of audit emphasis
- 11 Involvement of council auditors

12 Inquiries relating to matters relevant to the audit

13 Appendices

- Appendix A Areas of audit emphasis (detail)
- Appendix B Peer Review Report
- Appendix C Required communications with audit committees
- Appendix D 2017 engagement agreement - Draft

2017 EY services

Services and deliverables

Audit and auditrelated services

- Express an opinion on, and report to to the Finance and Audit Committee, the results of our audit of:
 - The financial statements of JEA the audit will meet the requirements of Florida Statutes and Rules of the Auditor General of the State of Florida and will be conducted in accordance with auditing standards related to financial statement audits as set forth in the US Government Accountability Offices Government Auditing Standards.
- ► JEA's Electric System, Water and Sewer System, Bulk Power Supply, and St. John's River Power Park System of debt service coverage
- SJRPP FY2016 Pension Plan
- Other reports:
 - Issue a report on internal control over financial reporting compliance with certain provisions of laws, regulations, contracts, and grants and other matters.
 - Issue a report on compliance with requirements applicable to each major federal awards program and internal control over compliance in accordance with the Uniform Guidance, if required
 - Issue a management letter including recommendations for improvements of internal controls and other opportunities based on observations made during the course of the audit
 - Report on other matters as required by Chapter 10.550, Rules of the Auditor General, which govern the conduct of local government entity audits in Florida

Other services

- Prepare a schedule of findings and questioned costs pursuant to the Uniform Guidance, if required
- Issue reports on compliance with debt covenants as required by JEA credit agreements
- Issue a summary results report to the Audit Committee
- Provide comfort and consent letters for bond offerings, if applicable

Confidential - Ernst & Young LLP

Executive summary

Audit timeline

We will perform our interim procedures during the months of April through August and our year end procedures during the months of October through December. Refer to the audit timetable on page 8.

Audit scope and strategy

 Our audit scope and strategy for the 2017 audit are outlined in the Areas of audit emphasis and the EY Services Appendixes.

Accounting developments

- ► GASB Statement No. 74, Financial Reporting for Postemployment Benefit Plans Other Than Pension Plans - Effective FY17
- GASB Statement No. 75,
 Accounting and Financial
 Reporting for Postemployment
 Benefits Other Than Pensions Effective FY18
- ► GASB Statement No. 77, Tax Abatement Disclosures - Effective FY17 - No Impact
- GASB Statement No. 78, Pensions Provided Through Certain Multiple-Employer Defined Benefit Pension Plans - Effective FY17 - No impact
- GASB Statement No. 81, Irrevocable Split-Interest Agreements - Effective FY18 -No Impact
- ► GASB Statement No. 82, an amendment of GASB Statement No. 67, No. 68 and No. 73. -Effective FY17/18 - Impacts RSI Disclosures
- GASB Statement No. 83, Certain Asset Retirement Obligations – Effective FY19 – Impacts SJRPP Decommissioning
- ► GASB Statement No. 84, Fiduciary Activities - Effective FY20 -Impacts Pension Plan and OPEB Reporting
- ► GASB Statement No. 85, Omnibus 2017 - Effective FY18
- GASB 86, Certain Debt
 Extinguishment Issues Effective
 FY18 Potential Impact on Future
 Debt Extinguishments
- ► GASB 87, Leases Effective FY21

Topics to be discussed at the meeting with the Finance and Audit Committee:

EY critical insights

Audit analytics roadmap (page 6)

Significant 2017 considerations (page 10)

- Revenue recognition
- Allowance for doubtful accounts
- Regulatory accounts
- Legal reserves
- Derivative instruments and hedging activities
- ► Pollution remediation obligations
- OPEB liabilities
- Pension plan accounting and reporting
- ► Investments
- ▶ Capital assets
- ► Asset impairments
- SJRPP decommissioning
- ► Plant Vogtle

Our audit plan (page 7)

Inquiries relating to matters relevant to the audit (page 12)



EY critical insightsAudit analytics roadmap

EY critical insights

Audit analytics roadmap

Topic summary

Companies are investing heavily in people, processes and technology to analyze "big data" – including vast amounts of financial data. Audit committees are expecting auditors to leverage their investment in analytics by challenging traditional audit procedures and providing more relevant business insights. The effective use of analytics can bring confidence, transparency and perspective for a higher quality audit.

Impact of analytics on the audit

EY Helix, our suite of analytics, enables us to deliver a high quality audit by:

- Allowing us a deeper understanding of your business by analyzing larger populations of audit relevant data, to present a fuller picture of what happened and identify relevant risks.
- ▶ Identifying trends and anomalies in your processes to help direct our audit efforts in the right areas.
- ▶ Using complete data populations to obtain higher quality audit evidence within areas of higher risk.
- Delivering relevant feedback and insights during the audit, so you can optimize your business processes and controls.
- Saving the Company valuable time and effort through our repeatable data capture process using globallyintegrated data extraction tools and processes.

Keys to a successful integration of analytics

- Commitment from management to support the planned data capture and analysis strategy
- Confirmation that the right people from finance and IT are available to provide approval and access rights for data extraction
- Support in creating an efficient, repeatable data capture process as quickly as possible to allow for the use of analytics throughout the audit



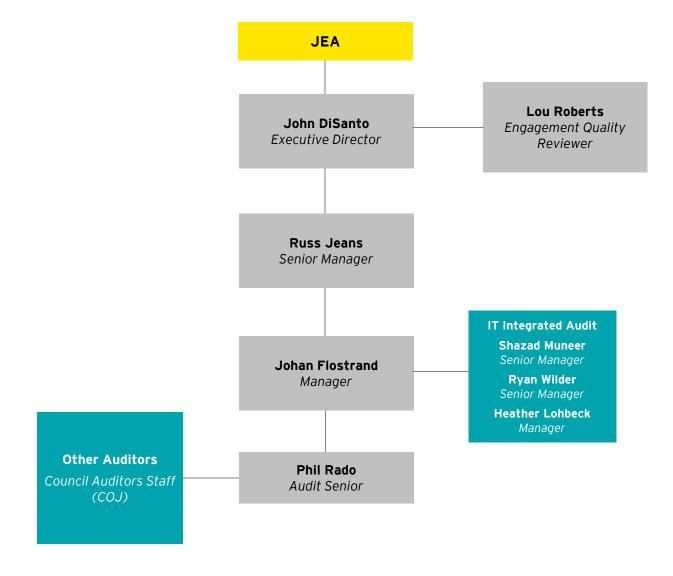
Comments from the team

- ► Current or prior use of analytics in the audit in past periods the EY team has leveraged JEA's general ledger journal entry data to make journal entry selections based on pre-determined parameters. Sub-ledger data has not been previously used by the audit team.
- ▶ **Preliminary plan for the use of analytics going forward** establishing a repeatable data capture process for the general ledger journal entry data, and possible use of sub-ledger data from CC&B.

Relevant materials are available on the Center for Board Matters (www.ey.com/boardmatters)

Big data and analytics in the audit process: mitigating risk and unlocking value – In just the last few years, the terms "big data" and "analytics" have become hot topics in company boardrooms around the world. This article helps board members understand the complexities and have a grasp of the issues surrounding these technology trends.

Client service team



Audit timetable

	Apr	May	Jun	Jul	Aug	Sep	Oct	Nov	Dec	Jan	Feb	Mar
Planning and risk identification												
Understand service requirements and audit scope and coordinate with management and internal audit												
Update our understanding of the business												
Establish the team including determining the need for specialized skills or knowledge												
Audit planning including identification of significant risks and budgeting												
Strategy and risk assessment												
Update our understanding of the Company's use of technology, including relevant IT applications, and develop overall audit strategy and audit program												
Evaluate entity level internal controls												
Update our understanding of significant classes of transactions and perform walkthroughs												
Make combined (inherent and control) risk assessments and develop audit approach												
Execution of audit procedures												
Perform FY16 SJRPP pension plan audit												
Perform interim substantive procedures												
Perform year end substantive procedures												
Design and perform tests of controls												
Perform general audit procedures												

	Apr	May	Jun	Jul	Aug	Sep	Oct	Nov	Dec	Jan	Feb	Mar
Conclusion and reporting												
Issue audit opinion on the financial statements												
Communicate audit results to management and the Finance and Audit Committee												
Issue reports to management and the Finance and Audit Committee on any significant deficiencies or material weaknesses												
Issue a management letter including recommendations for improvements in controls and procedures												

Areas of audit emphasis

Our audit procedures emphasize testing those accounts, contracts, or transactions where we believe there is the greatest risk of material misstatement to the financial statements, whether due to error or fraud. We consider the effects of current market risk factors on JEA, and also place emphasis on those areas requiring subjective determinations by management. We will reassess our risk assessment and other internal and external factors influencing JEA throughout our audit, and communicate to you any changes to our initial plan, as necessary. Our areas of audit emphasis are as follows.

- ► Revenue recognition
- Allowance for doubtful accounts
- Regulatory accounts
- Legal reserves
- Derivative instruments and hedging activities
- Pollution remediation obligations
- Other postretirement benefits liabilities

- Pension plan accounting and reporting
- Investments
- Capital assets
- Asset impairments
- SJRPP Decommissioning
- Plant Vogtle

Involvement of council auditors

Areas where EY is using the work of council auditors for direct assistance:

- Test of controls/transactions
- Substantive procedures for certain audit areas (including cash and investments, accounts receivable, capital assets, accounts payable, long-term debt)

Direct assistance model (1):

- ► EY will work closely with council auditors who provide us direct assistance:
 - On-site direction and supervision
 - Detailed review of working papers

Confidential - Ernst & Young LLP

⁽¹⁾ Direct assistance model – When we use the direct assistance model, we treat internal audit, or in this instance council auditors, as our own staff by providing audit programs, supervising their work, and performing a detail and second-level review of the workpapers.

Inquiries relating to matters relevant to the audit

We perform inquiries related to fraud and other matters to help inform our audit strategy and execution of our audit procedures. As a part of our upcoming meeting, we would like to discuss the following topics with you in order to understand any matters of which you believe we should be aware, including, but not limited to:

- Your views about the risks of material misstatements due to fraud, including the risks of management override of controls
- Your knowledge of any actual, alleged or suspected fraud
- How you exercise oversight over the Company's assessment of fraud risks and the establishment of controls to address these risks
- Your awareness of tips or complaints regarding the Company's financial reporting (including those received through those charged with governance's own "whistleblower" program, if any) and its response to such tips and complaints.
- Your awareness of other matters, you believe, are relevant to the audit including, but not limited to, violations or possible violations of laws or regulations

- Your understanding of the Company's relationships and transactions with related parties that are significant to the Company
- Whether you have any concerns regarding relationships or transactions with related parties and, if so, the substance of those concerns

When we identify a fraud risk, including a fraud risk that arises through or is associated with the risk of management override of controls, we perform audit procedures to address those risks. An overview of these planned procedures is covered on page 14 in this booklet. In addition to any specific responses related to the fraud risk, we also examine journal entries, review accounting estimates for management bias and evaluate the business rationale of significant unusual transactions as required by our professional standards.



Area of emphasis Revenue recognition

Summary of planned audit procedures

JEA recognizes revenues for estimated services provided on its electric and water and sewer infrastructure. Unbilled revenue relates to services that have not yet been billed to the end customer at fiscal period-end. The calculation is based upon approved rates and historical consumption trends.

JEA is a member of The Energy Authority (TEA), a municipal power marketing and risk management joint venture. In addition to providing its members with wholesale power marketing and resource management services, TEA also assists JEA with natural gas procurement and related gas hedging activities. JEA records energy marketing activity in the period when the energy is delivered.

Intergovernmental revenues are recognized when the applicable eligibility requirements, including time requirements, are met. Resources remitted before the eligibility requirements are met should, under most circumstances, be reported as deferred revenue. JEA receives revenue from various federal and state-assisted grant programs.

Programs are generally reimbursement-based, and JEA records revenue once expenditures for allowable purposes are made or upon compliance with the terms and conditions of grant agreements and applicable regulations.

- Review calculation of unbilled revenue
- Test contractual arrangements, including unique terms and conditions, to obtain reasonable assurance of compliance with the applicable accounting standards
- Test timing of revenue recognition based on the terms of the arrangement
- Confirm terms and conditions with both customers and management as considered necessary
- Test account reconciliations to determine timely completion and review
- Perform detailed analytical review procedures, by system, including predictive analytics based on verifiable consumption and production data
- Perform detailed tests over a sample of revenue transactions to assess the appropriateness and accuracy of recorded amounts
- Through the use of data analytics we will analyze 100% of the revenue data within the general ledger and perform a correlation analysis between revenue, AR and cash

Allowance for doubtful accounts

An allowance for doubtful accounts is established based on JEA's best estimate of billed amounts that will not be collected from its customers.

- Test allowance for doubtful accounts calculation, including the aging of receivables
- Validate assumptions based on retrospective review of prior estimates
- Evaluate the appropriateness of the financial statement presentation and disclosure

Area of emphasis

Summary of planned audit procedures

Regulatory accounts

Regulatory accounts are recorded when either future revenues are expected to recover incurred expenses or when amounts have been collected through rates in advance. JEA's regulatory accounts are associated with the Electric, Waster & Sewer, SJRPP and Bulk power systems pursuant to 3rd party agreements, and generally relate to the timing differences between recognition of capital asset costs (depreciation) and amounts collected in rates to cover debt service requirements.

- Test approval of any new regulatory assets/liabilities
- Verify that amortization and expense recognition are consistent with rate recovery
- Vouch significant activity
- Test account reconciliations
- Perform projection tests to determine that regulatory accounts will be recovered/amortized over the remaining maturities/useful lives of related debt and capital assets

Legal reserves

Accruals are recorded for regulatory and legal proceedings that arise in the ordinary course of business when probable and subject to reasonable estimation.

Many factors are considered in making an assessment of a contingency, including history and stage of litigation. Estimates are based upon consultation with legal counsel (in-house and/or external). Legal fees are generally expensed as incurred.

- Interview management and in-house legal counsel regarding all litigation
- Obtain external letters from counsel
- Review legal accruals and expenses for appropriateness based on management inquiry and responses from outside counsel

Derivative instruments and hedging activities

JEA uses derivative contracts to manage its exposure to changes in energy commodity prices and interest rates. Derivative contracts are accounted for in accordance with GASB 53. The gains and losses from the change in fair market value of JEA's derivative instruments are deferred if hedge effectiveness is maintained.

- ▶ Test assessment of hedge effectiveness documentation, including re-performance where quantitative methods are used
- Confirm instruments with counterparties
- Test recorded market values using independently developed estimates
- Test fuel hedge contract settlements
- Evaluate disclosures
- Reconsider normal purchase/normal sales assumptions for commodity contracts

Area of emphasis

Summary of planned audit procedures

Pollution remediation obligations

JEA records accruals for costs for future and ongoing remediation, litigation and administrative expenses when these amounts are estimable. As required by GASB 49, management applies probability assessments to expected future cash outflows for remediation activities to determine the amounts accrued.

- Inquire of management and internal or external engineers regarding remediation plans and efforts
- Obtain evidence of the remediation plans and review and test management's probability assumptions for remediation activities
- Review estimated recoveries and obtain evidence that amounts recorded are considered probably of occurring

Other postretirement benefits liabilities

JEA engages an actuary to calculate the liability related to the other post-employment benefit liability.

JEA's benefit obligations recognizable under these standards are significantly affected by certain assumptions, among which are the discount rate, long-term rate of return on plan assets, life expectancies and the assumed health care cost trend rate assumption.

- Review key assumptions for reasonableness
- Test census data provided to the actuaries
- Develop independent estimates for corroboration

Pension plan accounting and reporting - COJ Plan

In accordance with GASB 68 JEA is required to record a liability for it's unfunded pension obligations for the City of Jacksonville (COJ) cost-sharing multi employer pension plan.

- Review actuary reports for reasonableness of assumptions and methodology
- For cost sharing plan (City Plan) obtain allocation schedule to determine the City's liabilities, expenses, deferred inflows and outflows
- In accordance with AU-C 805, obtain a report on elements from CRI
- Census data testing for JEA plan participants
- Assess reasonableness of require disclosures

Area of emphasis

Summary of planned audit procedures

Pension plan accounting and reporting - SJRPP Plan

In accordance with GASB 68 JEA is required to record a liability for it's unfunded pension obligations for the SJRPP single employer pension plan.

- Review actuary reports for reasonableness of assumptions and methodology
- For single employer plan, obtain actuary's reports and procedures performed by plan auditors
- We will issue and opinion on the plan for the year ended September 30, 2016.
- Census data testing for JEA plan participants
- Assess reasonableness of require disclosures
- Test plan assets

Investments

All investments are stated at fair value based on quoted market prices or other observable market inputs (e.g., matrix pricing for fixed income securities).


- Assess estimation uncertainty for significant classes of securities in JEA's portfolio
- Confirm investments with custodial institutions and managers
- Test valuation for selected securities using alternative pricing sources
- Test selected transactions
- Evaluate GASB 40 risk disclosures
- Evaluate GASB 72 fair market value disclosures

Capital assets

Property and equipment is carried at historical cost. Depreciation is determined using the straight-line method over the estimated useful lives of the related assets ranging from 5 to 50 years.

- Review expenses to determine expenses should be capitalized versus expensed
- Test selection of assets added during fiscal year
- Review depreciation for reasonableness

Area of emphasis Summary of planned audit procedures **Asset impairments** JEA assesses recoverability of long-lived assets as Review and evaluate impairment indicators through indicators of impairment become known, as required inquiries and review of other records and meeting by GASB Statement No. 42. If an indicator or change minutes in circumstance affecting the value of the asset has Discuss and understand management's assessment occurred. JEA would evaluate the need for an if a change in circumstance potentially effects the impairment charge by determining whether the value of an asset carrying value is recoverable based on expected future cash flows of the asset. The assets are reduced If applicable, test impairment computations and to reflect their fair value if they are determined to be disclosures unrecoverable. SJRPP decommissioning The Company announced that they, along with ► The Company will adopt GASB No. 83, Certain Florida Power and Light Co., will be decommissioning Asset Retirement Obligations, to account for the the St. Johns River Power Park in early 2018. The decommissioning of SJRPP. 1,252-megawatt coal-fired electric generating plant, We will engage internal specialists to value the which is owned jointly by JEA and FPL, was built in decommissioning valuation provided by the early 1980s. management, and assess for reasonableness. We will evaluate management's use of a specialist, obtain and inspect executed agreements, for any expenditures incurred during the year we will test a sample of the expenditures and vouch for existence and valuation. As part of our review of the financial statements we will assess any required disclosures in accordance with GASB 83. Plant Vogtle Management will continue to monitor the As part of our procedures we will continue to developments of the nuclear power plant inquire of management, and evaluate the possible construction at Plant Vogtle to evaluate the possible impact on JEA's financial statements including impact on JEA's financial statements including any disclosures required disclosures.



Peer Review Report



KPMG LLP 345 Park Avenue New York, NY 10154-0102

System Review Report

To the Partners of Ernst & Young LLP And the National Peer Review Committee of the AICPA Peer Review Board

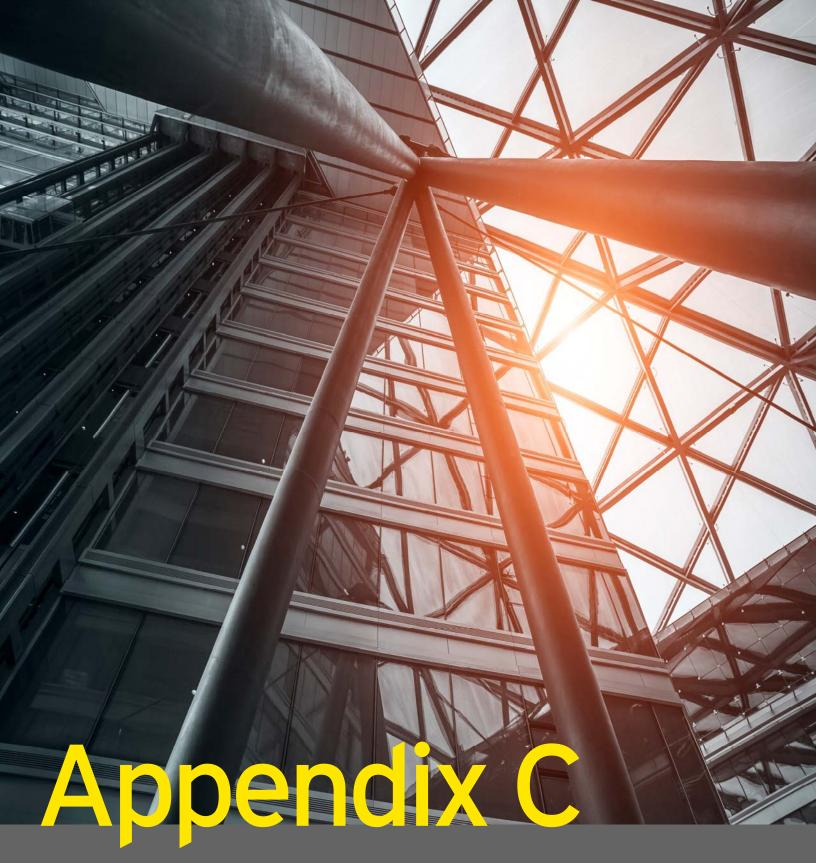
We have reviewed the system of quality control for the accounting and auditing practice of Ernst & Young LLP (the Firm) applicable to engagements not subject to PCAOB permanent inspection, in effect for the year ended June 30, 2016. Our peer review was conducted in accordance with the Standards for Performing and Reporting on Peer Reviews established by the Peer Review Board of the American Institute of Certified Public Accountants. As a part of our peer review, we considered reviews by regulatory entities, if applicable, in determining the nature and extent of our procedures. The Firm is responsible for designing a system of quality control and complying with it to provide the firm with reasonable assurance of performing and reporting in conformity with applicable professional standards in all material respects. Our responsibility is to express an opinion on the design of the system of quality control and the Firm's compliance therewith based on our review. The nature, objectives, scope, limitations of, and the procedures performed in a System Review are described in the standards at www.aicpa.org/prsummary.

As required by the standards, engagements selected for review included engagements performed under *Government Auditing Standards*, audits of employee benefit plans, audits performed under FDICIA, audits of carrying broker-dealers, and examinations of service organizations [Service Organization Control (SOC) 1 and SOC 2 engagements].

In our opinion, the system of quality control for the accounting and auditing practice of Ernst & Young LLP, applicable to engagements not subject to PCAOB permanent inspection, in effect for the year ended June 30, 2016, has been suitably designed and complied with to provide the Firm with reasonable assurance of performing and reporting in conformity with applicable professional standards in all material respects. Firms can receive a rating of pass, pass with deficiency(ies) or fail. Ernst & Young LLP has received a peer review rating of pass.

KPMG LLP

December 2, 2016

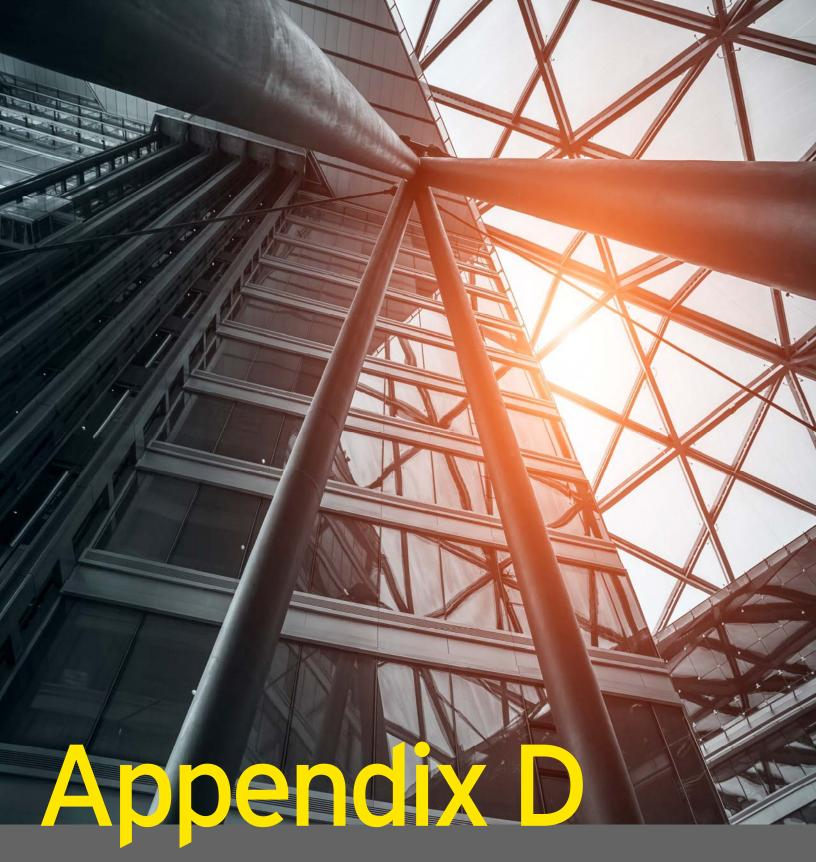


Required communications with audit committees

Summary of required communications

Provided below is a summary of required communications between the audit team and those charged with governance.

Services and deliverables	Communicate when event occurs	Communicate on a timely basis, at least annually
Overview of the planned scope and timing of the audit		X
Auditor's responsibility under generally accepted auditing standards, including discussion of the type of auditor's report we are issuing and if there are any events or conditions that cause us to conclude that there is substantial doubt about the entity's ability to continue as a going concern		X
Our views about the qualitative aspects of the entity's significant accounting practices, including:		
Accounting policies		X
Additional views		X
Uncorrected misstatements, related to accounts and disclosures, considered by management to be immaterial		X
Material corrected misstatements, related to accounts and disclosures		X
Significant deficiencies and material weaknesses in internal control	X	Х
Our responsibility, any procedures performed and the results relating to other information in documents containing audited financial statements		X
Fraud and non-compliance with laws and regulations (illegal acts)	X	
Independence matters		Х
Representations we are requesting from management		Х
Changes to the terms of the audit with no reasonable justification for the change	X	
Significant findings and issues arising during the audit relating to related parties	X	
Significant findings or issues, if any, arising from the audit that were discussed, or the subject of correspondence, with management	X	
Significant difficulties encountered during the audit	X	
Disagreements with management	X	
Management's consultations with other accountants	X	
Findings regarding external confirmations	X	
AICPA ethics ruling regarding third-party service providers		X
Other findings or issues regarding the oversight of the financial reporting process	X	



2017 engagement agreement – Draft



Ernst & Young LLP One Tampa City Center Suite 2400 201 North Franklin Street Tampa, Florida 33602 Tel: +1 813 225 4800 Fax: +1 813 225 4711 ev.com

Jacksonville Electric Authority 21 W Church Street Jacksonville, FL 32202 Attention: Ms. Melissa Dykes, CFO June 26, 2017

Ladies and Gentlemen:

This agreement (together with all attachments hereto, "the Agreement") confirms the engagement 1. of Ernst & Young LLP ("we" or "EY") to audit and report on the basic financial statements and supplementary information of Jacksonville Electric Authority ("JEA" or the "Company") for the year ended September 30, 2017. In addition, we will audit the financial statements of JEA's SJRPP Defined Benefit Pension Plan for the year ended September 30, 2017. We will conduct the audit of the financial statements and supplementary information in accordance with the standards for financial audits contained in Government Auditing Standards issued by the Comptroller General of the United States and thus will also provide a report on internal control over financial reporting related to the financial statements and compliance with laws, regulations and the provisions of contracts or grant agreements and other matters, noncompliance with which could have a material effect on the financial statements, as required by Government Auditing Standards. We will conduct the audit of JEA's SJRPP Defined Benefit Pension Plan in accordance with auditing standards generally accepted in the United States and the standards applicable to financial audits contained in Government Auditing Standards issued by the Comptroller General of United States. If required, we also will audit and report on each major program of JEA for the year ended September 30, 2017 in accordance with the Single Audit Act Amendments of 1996, and the audit requirements of Title 2 U.S. Code of Federal Regulations Part 200, Uniform Administrative Requirements, Cost Principles, and Audit Requirements for Federal Awards (Uniform Guidance). All of the services described in this paragraph are referred to collectively as the "Audit Services" or the "audits."

Audit responsibilities and limitations

2. The objective of the audit of the financial statements is to express an opinion on whether the financial statements are presented fairly, in all material respects, in conformity with U.S. generally accepted accounting principles and whether the supplementary information is fairly stated, in all material respects, in relation to the financial statements as a whole. We also will conduct an audit in accordance with the Single Audit Act Amendments of 1996 and the provisions of the Uniform Guidance, if required, and Chapter 10.550, Rules of the Auditor General, and will include tests of accounting records, a determination of major program(s) in accordance with the Uniform Guidance ("Uniform Guidance compliance audit"), and other procedures we consider necessary to enable us to express an opinion on compliance for each major program and to render the required reports.



- 3. In connection with our audit of the financial statements, we will not perform sufficient procedures to render an opinion on internal control over financial reporting nor on compliance with provisions of laws, regulations, contracts or grant agreements and other matters, and therefore, we will not express such an opinion.
- 4. If required, we will report on internal control over compliance related to major programs and provide an opinion on compliance with federal statutes, regulations and terms and conditions of federal awards that could have a direct and material effect on each major program in accordance with the Single Audit Act Amendments of 1996 and the Uniform Guidance.
- 5. Should conditions not now anticipated preclude us from completing the audits and issuing our reports as contemplated by the preceding paragraphs, we will advise you and the Audit and Finance Committee promptly and take such action as we deem appropriate.
- We will conduct the audit of the basic financial statements in accordance with auditing standards generally accepted in the United States, as established by the American Institute of Certified Public Accountants (the "AICPA") and the standards for financial audits contained in Government Auditing Standards issued by the Comptroller General of the United States. Those standards require that we obtain reasonable, rather than absolute, assurance that the financial statements are free of material misstatement whether caused by error or fraud. As management is aware, there are inherent limitations in the audit process, including, for example, selective testing and the possibility that collusion or forgery may preclude the detection of material error, fraud or non-compliance with laws and regulations. Accordingly, because of the inherent limitations of an audit, together with the inherent limitations of internal control, an unavoidable risk exists that some material misstatements may not be detected, even though the audit is properly planned and performed in accordance with the applicable auditing standards. Also, an audit is not designed to detect error or fraud that is immaterial to the financial statements. We will conduct the Uniform Guidance compliance audit in accordance with auditing standards established by the AICPA, the standards for financial audits contained in Government Auditing Standards issued by the Comptroller General of the United States, the Single Audit Act Amendments of 1996 and the audit requirements of the Uniform Guidance. As part of the financial statement audit, we will consider, solely for the purpose of planning the audit and determining the nature, timing and extent of our audit procedures, the Company's internal control. Our consideration of internal control for the audit of the financial statements will not be sufficient to enable us to express an opinion on the effectiveness of internal control over financial reporting or to identify all significant deficiencies and material weaknesses.



- 7. In accordance with AICPA auditing standards, we will communicate certain matters related to the conduct and results of the audit to the Audit and Finance Committee. Changes to the scope of the Audit Services may occur as a result of the issuance of new standards and interpretations or inspections findings. We will communicate any significant changes in the scope of the Audit Services and related procedures to management and the Audit and Finance Committee on a timely basis.
- 8. If we determine that there is evidence that fraud or possible non-compliance with laws and regulations may have occurred, we will bring such matters to the attention of the appropriate level of management. If we become aware of fraud involving senior management or fraud (whether committed by senior management or other employees) that causes a material misstatement of the financial statements, we will report this matter directly to the Audit and Finance Committee. We will determine that the Audit and Finance Committee and appropriate members of management are adequately informed of instances of non-compliance with laws and regulations that come to our attention unless they are clearly inconsequential. We also will inform the Audit and Finance Committees and appropriate members of management of significant corrected misstatements and uncorrected misstatements noted during our audit procedures other than those that are clearly trivial. In accordance with *Government Auditing Standards*, we will determine that appropriate members of management and Audit and Finance Committee are adequately informed of:
 - ► Fraud, and noncompliance with provisions of laws or regulations that have a material effect on the financial statements or financial data significant to the audit objectives and any other instances that warrant the attention of Audit and Finance Committee,
 - ▶ Noncompliance with provisions of contracts or grant agreements that have a material effect on the financial statements or financial data significant to the audit objectives, or
 - ▶ Abuse that is material, either quantitatively or qualitatively to the financial statements or financial data significant to the audit objectives.
- 9. We will communicate in writing to management and the Audit and Finance Committees all significant deficiencies and material weaknesses identified during the audit, including those that were remediated during the audit. We also will communicate any significant deficiencies and material weaknesses communicated to management and the Audit and Finance Committee in previous audits that have not yet been remediated.
- 10. We also may communicate other opportunities we observe for economies in or improved controls over the Company's operations.



- 11. As part of our engagement, we will apply certain limited procedures to JEA's required supplementary information (RSI). The RSI consists of Management's Discussion and Analysis, the schedule of changes in net pension liability and related ratios, schedules of funding progress, and schedule of employer contributions to the SJRPP pension and OPEB plans. Those limited procedures will consist of inquiries of management about the methods of preparing the information and comparing the information for consistency with management's responses to our inquiries, the basic financial statements, and other knowledge we obtained during the audit of the basic financial statements. We will not express an opinion or provide any assurance on the information because the limited procedures do not provide us with sufficient evidence to express an opinion or provide any assurance. The measurement and presentation of RSI, in accordance with prescribed guidelines, will be affirmed to us by management in its letter of representations.
- 12. To the extent required by law, we will make our audit documentation available to a federal agency or the Comptroller General of the United States Government Accountability Office and provide copies upon their request. Audit documentation, as well as appropriate individuals, will also be made available upon request to appropriate auditors and reviewers. We shall promptly notify JEA of any such request to review our audit documentation.
- 13. An audit performed in accordance with *Government Auditing Standards* is not designed to detect noncompliance with provisions of laws, regulations, contracts or grant agreements that do not have a direct and material effect on the financial statements or other financial data significant to the audit objectives.
- 14. Because the determination of abuse is subjective, an audit conducted in accordance with *Government Auditing Standards* does not require us to detect abuse.
- 15. In some circumstances, in accordance with *Government Auditing Standards*, we may be required to report known or likely fraud and noncompliance with provisions of laws, regulations, contracts or grant agreements and abuse directly to parties external to JEA.
- 16. In accordance with *Government Auditing Standards*, we will report in a management letter instances of noncompliance with provisions of contracts or grant agreements or abuse that have an effect on the financial statements or other financial data significant to the audit objectives that are less than material but warrant the attention of Audit and Finance Committee.
- 17. Under *Government Auditing Standards*, we are required to provide to JEA our most recent peer review report, as well as subsequent peer review reports received during the term of this Agreement. Our most recent peer review report dated December 2, 2016 accompanies this Agreement as Appendix B.



Management's responsibilities and representations

- 18. The financial statements (and disclosures) are the responsibility of management. Management also is responsible for the design, implementation, and maintenance of internal control relevant to the preparation and fair presentation of financial statements that are free of material misstatement, whether due to error or fraud, for properly recording transactions in the accounting records, for safeguarding assets and for the overall fair presentation of the financial statements in conformity with U.S. generally accepted accounting principles. Management also is responsible for the identification of, and for the Company's compliance with, the laws and regulations and provisions of contracts and grant agreements applicable to its activities.
- 19. Management is responsible for adjusting the financial statements to correct material misstatements and for affirming to us in its letter of representations certain representations made to us during the performance of the Audit Services, including that the effects of any uncorrected misstatements aggregated by us during the current audit and pertaining to the latest period presented are immaterial, both individually and in the aggregate, to the financial statements as a whole.
- 20. Management is responsible for communicating to us on a timely basis all instances of alleged, identified or suspected non-compliance with laws and regulations that could have an effect on the financial statements or the effects of which should be considered by management when preparing the financial statements, and all instances of alleged, identified or suspected financial improprieties, of which management or the Audit and Finance Committee is aware (regardless of the source or form in which they may have been discovered or communicated to them and including, without limitation, instances identified by "whistle-blowers"), and providing us full access to information and any internal investigations related to them. Such instances include, without limitation, manipulation of financial results by management or employees, misappropriation of assets by management or employees, intentional circumvention of internal controls, inappropriate influence on related party transactions by related parties, intentionally misleading EY or other alleged, identified or suspected illegal acts or fraud that could result in a misstatement of the financial statements or otherwise affect the financial reporting of the Company. If the Company limits the information otherwise available to us under this paragraph (based on the Company's claims of attorney/client privilege, work product doctrine or otherwise), the Company will immediately inform us of the fact that certain information is being withheld from us. Any such withholding of information could be considered a restriction on the scope of the audit and may prevent us from opining on the Company's financial statements; alter the form of report we may issue on such financial statements; or otherwise affect our ability to continue as the Company's independent auditors. We will disclose any such withholding of information to the Audit and Finance Committee.



- 21. Management is responsible for providing us access to: all information of which management is aware that is relevant to the Audit Services, such as records, documentation and other matters to complete the Audit Services on a timely basis; additional information that we may request from management for purposes of the audit; and unrestricted access to persons within the Company from whom we determine it necessary to obtain audit evidence. Management's failure to do so may cause us to delay our report, modify our procedures, or even terminate the Audit Services.
- 22. As required by AICPA auditing standards, we will make specific inquiries of management about the representations contained in the financial statements and supplementary information. AICPA auditing standards also require that, at the conclusion of the applicable Audit Services, we obtain a letter of representations from certain members of management about these matters and to represent that management has fulfilled its responsibilities as set forth in this Agreement, including that all material transactions have been recorded in the accounting records and are reflected in the financial statements and supplementary information. The responses to those inquiries, the written representations and the results of our procedures comprise evidence on which we will rely in completing the applicable Audit Services.
- 23. Management shall make appropriate inquiries to determine whether the Company has a capital lease, material cooperative arrangement or other business relationship with EY or any other member firm of the global Ernst & Young organization (any of which, an "EY Firm") other than one pursuant to which an EY Firm performs professional services.
- 24. Management shall discuss any independence matters with EY that, in management's judgment, could bear upon EY's independence.
- 25. The Company shall be responsible for its personnel's compliance with the Company's obligations under this Agreement. Management shall allow those providing direct assistance to EY in the course of the audit (e.g., members of the City of Jacksonville Council Auditor's staff) to follow EY's instructions and JEA will not intervene in the work those individuals perform for EY.
- 26. Management is responsible for the following, as provided in *Government Auditing Standards*:
 - ▶ Distributing the report on internal control over financial reporting and on compliance and other matters, as well as the steps being taken to make the report available to the public.
 - ► Identifying for us previous audits, attestation engagements, and other studies that directly relate to the objectives of the audit, including whether related recommendations have been implemented.
 - ► Applying a process to track the status of audit findings and recommendations.



- ▶ Providing views on any of our current findings, conclusions and recommendations, as well as management's planned corrective actions, for the report, and the timing and format for providing that information.
- ► Taking timely and appropriate steps to remedy fraud, noncompliance with the provisions of laws, regulations, contracts or grant agreements, or abuse that we report.
- 27. Management is responsible for the following as provided in the Uniform Guidance and Chapter 10.550, Rules of the Auditor General, if applicable:
 - ► Complying with the provisions of the Uniform Guidance, *Audits of States, Local Governments, and Non-Profit Organizations*.
 - ▶ Preparing the appropriate financial statements, including the schedule of expenditures of federal awards, in accordance with the Uniform Guidance and Chapter 10.550, Rules of the Auditor General.
 - ▶ Establishing and maintaining effective internal control over compliance for federal programs that provides reasonable assurance that federal awards are being managed in compliance with federal statutes, regulations and the terms and conditions of awards that could have a material effect on each of its federal programs.
 - ► Complying with federal statutes, regulations and the terms and conditions of federal awards related to each of its federal programs.
 - ► Following up and taking corrective action on audit findings, including preparing a summary schedule of prior audit findings on JEA letterhead and corrective action plans as required by the Uniform Guidance and Chapter 10.550, Rules of the Auditor General.
 - ▶ Submitting the reporting package to required recipients and the data collection form to the designated federal audit clearinghouse.
 - ► Communicating to EY any significant contractor relationships where the contractor is responsible for program compliance.
- 28. Management is responsible for the preparation of the supplementary information in conformity with Uniform Guidance, Chapter 10.550, Rules of the Auditor General, and if applicable, the Governmental Accounting Standards Board. For any document that contains the supplementary information and that indicates that we have issued a report on the supplementary information, management will include the audit report on such supplementary information. Management will make appropriate representations to us regarding these matters.



Assistance with preparing the financial statements

- 29. We will assist management with the preparation of the financial statements as requested by the Company. The objective of our assistance will be to help management present financial information in the form of financial statements in conformity with the applicable financial reporting framework.
- 30. We will perform this service in accordance with applicable professional standards promulgated by the AICPA.
- 31. In performing this service, we will not take any action that we reasonably believe could impair our independence with respect to the governmental entity.
- 32. Management agrees to retain all management responsibilities related to this service. Without limiting the foregoing, management shall maintain the books and records underlying the financial statements in accordance with the applicable financial reporting framework and provide source documents for all transactions including a complete and final trial balance.
- 33. Management shall assign a qualified person possessing suitable skill, knowledge and/or experience to oversee this service.
- 34. Management is responsible for all decisions and significant judgments related to this service, the results and use or implementation of the output and for determining whether the output is appropriate and adequate for management's purposes.
- 35. Management shall provide (or cause others to provide) to us, promptly, the information, resources and assistance (including access to records, systems, premises and people) that we reasonably require to perform this service.
- 36. All information provided by management or on management's behalf will be accurate and complete in all material respects and the provision of such information to us will not infringe any copyright or other third-party rights.
- 37. We will not identify, address or correct any errors or defects in the governmental entity's computer systems, other devices or components thereof ("Systems"), whether or not due to imprecise or ambiguous entry, storage, interpretation or processing or reporting of data. We will not be responsible for any defect or problem arising out of or related to data processing in any Systems.
- 38. We do not assume any responsibility for any third-party products, programs or services, their performance or compliance with management's specifications or otherwise.



39. The terms, conditions and provisions applicable to the Audit Services and the Company, as set forth in paragraphs 18, 19, 20, 21 and 26 under Management's responsibilities and representations, the paragraphs under *Fees and billings* and *Other matters* below and in the final two paragraphs of this Agreement shall apply equally to this service.

Full scope benefit plan audits

- 40. In addition to the Audit Services, we also will audit and report on the financial statements and supplemental schedules of JEA's SJRPP Defined Benefit Pension Plan for the year ended September 30, 2017 (the "Plan Audit Services" or the "Plan Audit"). In connection with the Plan Audit, references to "management" shall mean management of the Plan Sponsor, acting for the Plan Sponsor in its capacity as such.
- 41. The objective of the Plan Audit is to express an opinion on whether the financial statements are presented fairly, in all material respects, in conformity with U.S. generally accepted accounting principles and whether the supplemental schedules are fairly stated, in all material respects, in relation to the financial statements as a whole. Should conditions not now anticipated preclude us from completing the Plan Audit and issuing a report, we will advise the Audit Committee and management promptly and take such action as we deem appropriate.
- 42. We will conduct the Plan Audit in accordance with auditing standards generally accepted in the United States, as established by the AICPA. Those standards require that we obtain reasonable, rather than absolute, assurance that the financial statements are free of material misstatement, whether caused by error or fraud. As management is aware, there are inherent limitations in the audit process, including, for example, selective testing and the possibility that collusion or forgery may preclude the detection of material error, fraud or illegal acts. Accordingly, because of the inherent limitations of internal control, an unavoidable risk exists that some material misstatements may not be detected, even though the audit is properly planned and performed in accordance with auditing standards generally accepted in the United States, as established by the AICPA. Also, an audit is not designed to detect error or fraud that is immaterial to the financial statements.
- 43. The provisions of paragraphs 4, 5, 6, 7, and 8 above shall apply to the Plan Audit Services. Any reference to the Audit Committee shall be deemed to apply to the Audit Committee overseeing the Plan.
- 44. Management shall have the responsibilities for the financial statements of the Plan as set forth in paragraphs 18 and 19 above, and otherwise as set forth in paragraphs 20, 21, 22, 23, 24 and 25 with respect to the Plan and the Plan Audit.



- 45. Management is responsible for the preparation of any supplemental schedules and the form and content of the supplemental schedules. For any document that contains the supplemental schedules and indicates that we have issued a report on the supplemental schedules, management will include our report on such supplemental schedules. The supplemental schedules will be presented with the audited financial statements. Management will make appropriate representations to us regarding these matters.
- 46. Management is responsible for informing EY about any related party transactions, including transactions with parties in interest, sales, purchases, loans, transfers, leasing arrangements, and guarantees, and amounts receivable from or payable to related parties. We will assess whether all identified prohibited party-in-interest transactions are included in the supplemental schedule of nonexempt transactions.
- 47. The terms, conditions and provisions applicable to the Audit Services and JEA, as set forth in the paragraphs under Fees and billings and Other matters below and in the final two paragraphs of this Agreement, shall apply equally to the Plan Audit Services and the Plan Sponsor, and any reference therein to "Audit Services" shall be deemed to include the Plan Audit Services and any reference to the "JEA" shall be deemed to apply to it in its capacity as the Plan Sponsor.

Fees and billings

- 48. We estimate that our fees for the 2017 Audit Services will be as described in the attached fee schedule. However, our actual fees may exceed the top of this range based on changes to the business (e.g., nature of the business or change in business entities) or additional unplanned effort. Any changes to the fess must be mutually agreed-to by JEA and EY and documented in writing. We will submit our invoices monthly, and you agree to pay our invoices timely in accordance with JEA standard practice.
- 49. Our estimated pricing and schedule of performance are outlined in the attached fee schedule. Our estimated pricing and schedule of performance are based upon, among other things, our preliminary review of the Company's records, including, the number of major programs and whether the Company qualifies as a low risk auditee in accordance with the Uniform Guidance, and the representations Company personnel have made to us and are dependent upon the Company's personnel providing a reasonable level of assistance. Should our assumptions with respect to these matters be incorrect or should the condition of records, degree of cooperation or other matters beyond our reasonable control require additional commitments by us beyond those upon which our estimates are based, we may adjust our fees and planned completion dates. Fees for any special audit-related projects, such as proposed business combinations or research and/or consultation on special business or financial issues, non-recurring transactions or implementation of new accounting or auditing standards such as GASB Statement No. 74, decommissioning of



SJRPP, etc., will be billed separately from the fees referred to above and will be the subject of other written agreements. Any changes to the fees must be mutually agreed-to by JEA and EY and documented in writing.

50. If we are requested or authorized by the Company or are required by government regulation, subpoena or other legal process to produce our documents or our personnel as witnesses with respect to the Audit Services for the Company, the Company will, so long as we are not a party to the proceeding in which the information is sought, reimburse us for our professional time and expenses, as well as the fees and expenses of our counsel, incurred in responding to such requests.

Other matters

- 51. From time to time, and depending on the circumstances, (1) we may subcontract portions of the Audit Services to other EY Firms (listed at www.ey.com), who may deal with the Company or its affiliates directly, although EY alone will remain responsible to you for the Audit Services, and (2) personnel (including non-certified public accountants) from an affiliate of EY or another EY Firm or any of their respective affiliates, or from independent third-party service providers (including independent contractors), may participate in providing the Audit Services. Unless prohibited by applicable law, we may provide Company information to other EY Firms and their personnel, as well as third-party service providers acting on our or their behalf, who may collect, use, transfer, store or otherwise process (collectively, "Process") it in various jurisdictions in which they operate to facilitate performance of the Audit Services, to comply with regulatory requirements, to check conflicts, to provide financial accounting and other administrative support services, or for quality and risk management purposes. We shall be responsible to you for maintaining the confidentiality of Company information, regardless of where or by whom such information is Processed on our behalf. Either EY or the Company may use electronic media to correspond or transmit information relating to the Audit Services, and such use will not, in itself, constitute a breach of any confidentiality obligations.
- 52. The Company shall not, during the term of this Agreement and for 12 months following its termination for any reason, without the prior written consent of EY, solicit for employment or a position on its Board of Directors, or hire or appoint to its Board of Directors, any current or former partner, principal or professional employee of EY, any affiliate thereof, any other EY Firm or any of their respective affiliates, if any such professional either: (i) performed any audit, review, attest or related service for or relating to the Company at any time (a) during the then current fiscal year of the Company up to and including the date of the audit report for that year or (b) in the 12 months ended on the audit report date for the immediately preceding fiscal year; or (ii) influences EY's operations or financial policies or has any capital balances or any other continuing financial arrangement with EY.



- 53. EY shall remain fully responsible for the Audit Services and for all of its other responsibilities, covenants and obligations under this Agreement, notwithstanding that we may subcontract portions of the Audit Services to other EY Firms or that other EY Firms may participate in the provision of the Audit Services. The Company may not make a claim or bring proceedings relating to the Audit Services or otherwise under this Agreement against any other EY Firm and EY shall not contest its responsibility for the Audit Services on the basis that any of them were performed by another EY Firm. The Company shall make any claim or bring proceedings only against EY. This paragraph is intended to benefit the other EY Firms, which shall be entitled to enforce it. Each EY Firm is a separate legal entity.
- 54. If we Process Company information that can be linked to specific individuals ("Personal Data"), we will Process it in accordance with paragraph 51 of this Agreement, as well as applicable law and professional regulations, including, where applicable, the EU-U.S. Privacy Shield Framework, administered by the U.S. Department of Commerce ("Privacy Shield"), to which EY has self-certified. Further information (including disclosures required by Privacy Shield) is set out at www.ey.com/us/privacyshield. We will require any service provider that Processes Personal Data on our behalf to provide at least the same level of protection for such data as is required by Privacy Shield and other legal and regulatory requirements applicable to us. If any Company information is protected health information under the Health Insurance Portability and Accountability Act, as amended, this Agreement is deemed to incorporate all of the terms otherwise required to be included in a business associate contract relating to such information. The Company warrants that it has the authority to provide the Personal Data to EY in connection with the performance of the Audit Services and that the Personal Data provided to us has been Processed in accordance with applicable law.
- 55. In order to provide the Audit Services, we may need to access Personal Data consisting of protected health information, financial account numbers, Social Security or other government-issued identification numbers, or other data that, if disclosed without authorization, would trigger notification requirements under applicable law ("Restricted Personal Data"). In the event that we need access to such information, you will consult with us on appropriate measures (consistent with professional standards applicable to us) to protect the Restricted Personal Data, such as deleting or masking unnecessary information before it is made available to us, encrypting any data transferred to us, or making the data available for on-site review at a Company site. You will provide us with copies of any Restricted Personal Data only in accordance with mutually agreed protective measures.
- 56. You acknowledge that to the extent the Company is regulated by or under the supervision of a federal, state or other regulator (including, without limitation, the Board of Governors of the Federal Reserve, the Office of the Comptroller of the Currency and the New York State Department of Financial Services) (collectively, "Regulators"), you may be in possession of confidential supervisory information as defined in relevant law or regulations ("CSI"), including



without limitation documents and information comprising CSI arising from, relating to, or concerning inspections and examinations by such Regulator(s). As set forth in paragraph 22, we may require access to such CSI in order to perform the Audit Services. However, CSI may be subject to regulatory restrictions on disclosure to and/or use by third parties. Accordingly: (1) management will identify to EY the Regulators that regulate and/or exercise supervisory oversight over the Company; (2) management will identify to EY all CSI in your possession; (3) to the extent management's provision of CSI to EY is not authorized by applicable law or regulation absent Regulator approval, management will obtain authorization from the applicable Regulator to provide us access to any and all CSI for the purposes of performing the Audit Services with respect to CSI already in its possession immediately following execution of this Agreement (and with respect to any later-identified CSI immediately upon learning of the examination, inspection or other activity that could result in such materials being deemed CSI); and (4) management will not provide any such access prior to having received such authorization and having identified to EY with specificity the information that constitutes CSI. You acknowledge that any failure to provide any such information could be considered a restriction on the scope of the audit, and the parties agree that they shall engage in good faith discussion regarding the effect of any withholding in the Audit Services.

- 57. By your signature below, you confirm that the Company, through its Board of Directors, has expressly authorized you to enter into this Agreement on behalf of, and to bind, the Company. In addition, you confirm that management agrees to, acknowledges, and understands its responsibilities as outlined in "Management's responsibilities and representations." Either EY or the Company may execute this Agreement (and any supplements or modifications hereto) by electronic means, and each of EY and the Company may sign a different copy of the same document.
- 58. EY retains ownership in the workpapers compiled in connection with the performance of the Audit Services.
- 59. This Agreement, and any non-contractual matters or obligations arising out of this Agreement or the Audit Services, including (without limitation) claims arising in tort, fraud, under statute or otherwise relating to the Audit Services, or questions relating to the scope or enforceability of this paragraph, shall be governed by, and construed in accordance with, the laws of New York applicable to agreements made, and fully to be performed, therein by residents thereof. Except for a claim limited solely to seeking non-monetary or equitable relief, any dispute or claim arising out of or relating to the Audit Services, this Agreement or any other services provided by or on behalf of EY or any of its subcontractors or agents to the Company or at the Company's request, shall be resolved by mediation or arbitration as set forth in the attachment to this Agreement, which is incorporated herein by reference. Judgment on any arbitration award may be entered in any court having jurisdiction.



60. If any portion of this Agreement is held to be void, invalid, or otherwise unenforceable, in whole or part, the remaining portions of this Agreement shall remain in effect. This Agreement applies to all Audit Services (as defined in paragraph 1), including any such services performed or begun before the date of this Agreement.

To the extent that EY agrees to perform Audit Services for a subsequent fiscal year, the terms and conditions set forth in this Agreement shall apply to the performance of such Audit Services, except as specifically modified, amended or supplemented in writing by the parties. Changes in the scope of the Audit Services and estimated fees for such services in subsequent fiscal years will be communicated in supplemental agreements. We may terminate performance of the Audit Services and this Agreement upon written notice if we reasonably determine that we can no longer provide the Audit Services in accordance with applicable law or professional obligations. Upon any termination of the Audit Services or this Agreement, the Company shall pay EY for all work-in-progress, Audit Services already performed and expenses incurred by us up to and including the effective date of such termination.

EY appreciates the opportunity to be of assistance to the Company. If this Agreement accurately reflects the terms on which the Company has agreed to engage EY, please sign below on behalf of the Company and return it to John Di Santo 201 N Franklin St Suite 2400, Tampa, FL 33602.

very tr	ily yours,
Agreed	and accepted by:
JEA	
By:	
	Ms. Melissa Dykes, CFO

Dispute resolution procedures

Mediation

A party shall submit a dispute to mediation by written notice to the other party or parties. The mediator shall be selected by the parties. If the parties cannot agree on a mediator, the International Institute for Conflict Prevention and Resolution ("CPR") shall designate a mediator at the request of a party. Any mediator must be acceptable to all parties and must confirm in writing that he or she is not, and will not become during the term of the mediation, an employee, partner, executive officer, director or substantial equity owner of any EY Firm audit client.

The mediator shall conduct the mediation as he/she determines, with the agreement of the parties. The parties shall discuss their differences in good faith and attempt, with the mediator's assistance, to reach an amicable resolution of the dispute. The mediation shall be treated as a settlement discussion and shall therefore be confidential. The mediator may not testify for either party in any later proceeding relating to the dispute. The mediation proceedings shall not be recorded or transcribed.

Each party shall bear its own costs in the mediation. The parties shall share equally the fees and expenses of the mediator.

If the parties have not resolved a dispute within 90 days after written notice beginning mediation (or a longer period, if the parties agree to extend the mediation), the mediation shall terminate and the dispute shall be settled by arbitration. In addition, if a party initiates litigation, arbitration or other binding dispute resolution process without initiating mediation or before the mediation process has terminated, an opposing party may deem the mediation requirement to have been waived and may proceed with arbitration.

Arbitration

The arbitration will be conducted in accordance with the procedures in this document and the CPR Rules for Non-Administered Arbitration ("Rules") as in effect on the date of the Agreement or such other rules and procedures as the parties may agree. In the event of a conflict, the provisions of this document will control.

The arbitration will be conducted before a panel of three arbitrators, to be selected in accordance with the screened selection process provided in the Rules. Any issue concerning the extent to which any dispute is subject to arbitration, or concerning the applicability, interpretation or enforceability of any of these procedures, shall be governed by the Federal Arbitration Act and resolved by the arbitrators. No potential arbitrator may be appointed unless he or she has agreed in writing to these procedures and has confirmed in writing that he or she is not, and will not become during the term of the arbitration, an employee, partner, executive officer, director or substantial equity owner of any EY Firm audit client.

The arbitration panel shall have no power to award non-monetary or equitable relief of any sort or to make an award or impose a remedy that (i) is inconsistent with the agreement to which these procedures are attached or any other agreement relevant to the dispute, or (ii) could not be made or imposed by a court deciding the matter in the same jurisdiction. In deciding the dispute, the arbitration panel shall apply the limitations period that would be applied by a court deciding the matter in the same jurisdiction, and shall have no power to decide the dispute in any manner not consistent with such limitations period.

Discovery shall be permitted in connection with the arbitration only to the extent, if any, expressly authorized by the arbitration panel upon a showing of substantial need by the party seeking discovery.

All aspects of the arbitration shall be treated as confidential. The parties and the arbitration panel may disclose the existence, content or results of the arbitration only in accordance with the Rules or applicable professional standards. Before making any such disclosure, a party shall give written notice to all other parties and shall afford them a reasonable opportunity to protect their interests, except to the extent such disclosure is necessary to comply with applicable law, regulatory requirements or professional standards.

The result of the arbitration shall be binding on the parties and judgment on the arbitration award may be entered in any court having jurisdiction.

Appendix A

Service	FY	17 Fees	Notes
JEA Financial Statement Audit	\$	380,000	Base audit fee does not include additional required procedures (for example, SJRPP decommissioning)
Federal Florida Single Audit	\$	20,000	Assumes 1 major program (if required)^ and new OMB Uniform Guidance
Debt Issuance AUP Report	\$	11,000	Per bond issue, issued at closing (as required)
Consent Letter	\$	10,500	Per bond issue, issued at closing (as required)
Debt Covenant Compliance Report	\$	1,500	Per report (approx. 11 per year), in connection with financial statement audit
Report on Compliance with Internal Debt Management Policy	\$	2,400	Per report (if required) – Has not been required for several years
SJRPP Pension Plan Audit	\$	18,500	FY 16 plan financial statements
DEP Certificate	\$	2,384	Per report
Additional Services, As Requested, per Hour:			
Partner	\$	580	
Senior Manager	\$	435	
Manager	\$	345	
Senior	\$	240	
Staff	\$	160	

 $^{^{\}wedge}$ Each additional major program will be billed at 50% of the stated fee.

FY17 Financial statement audit billing schedule

Bill No.	Bill date	Bill a	mount
1	06/19/17	\$	65,000
2	08/04/17	\$	78,750
3	10/06/17	\$	78,750
4	11/03/17	\$	78,750
5	12/01/17	\$	78,750

All other services will be billed at the time of performing the service.

EY | Assurance | Tax | Transactions | Advisory

About EY

EY is a global leader in assurance, tax, transaction and advisory services. The insights and quality services we deliver help build trust and confidence in the capital markets and in economies the world over. We develop outstanding leaders who team to deliver on our promises to all of our stakeholders. In so doing, we play a critical role in building a better working world for our people, for our clients and for our communities.

EY refers to the global organization, and may refer to one or more, of the member firms of Ernst & Young Global Limited, each of which is a separate legal entity. Ernst & Young Global Limited, a UK company limited by guarantee, does not provide services to clients. For more information about our organization, please visit ey.com.

Ernst & Young LLP is a client-serving member firm of Ernst & Young Global Limited operating in the US.

About EY's Assurance Services

Our assurance services help our clients meet their reporting requirements by providing an objective and independent examination of the financial statements that are provided to investors and other stakeholders. Throughout the audit process, our teams provide a timely and constructive challenge to management on accounting and reporting matters and a robust and clear perspective to audit committees charged with oversight.

The quality of our audits starts with our 60,000 assurance professionals, who have the breadth of experience and ongoing professional development that comes from auditing many of the world's leading companies.

For every client, we assemble the right multidisciplinary team with the sector knowledge and subject matter knowledge to address your specific issues. All teams use our Global Audit Methodology and latest audit tools to deliver consistent audits worldwide.

 $\ensuremath{\mathbb{C}}$ 2017 Ernst & Young LLP. All Rights Reserved.

1707-2358425

IV. A. 7.

Electric System and Water and Sewer System Reserve Fund Quarterly Report



July 17, 2017

SUBJECT: ELECTRIC SYSTEM AND WATER AND SEWER SYSTEM RESERVE FUND QUARTERLY REPORT
Purpose: ☐ Information Only ☐ Action Required ☐ Advice/Direction
Issue: Electric System and Water and Sewer System Reserve Fund Quarterly Report as of June 30, 2017. This report is provided for transparency into JEA's reserve fund accounts and various cash balances.
Significance: High. JEA's liquidity position is an important balance between operating security and
flexibility, financial metrics, and carrying cost of cash.
Effect: JEA operational needs, bond resolution requirements, and credit ratings.
Cost or Benefit: JEA's reserves are an important component of operating security and flexibility, a critical
credit ratings factor.
Recommended Board action: No action required; provided for information only.
For additional information, contact: Joe Orfano, Treasurer, 665-4541

Submitted by: PEM/MHD/JEO/BHG



Commitments to Action







INTER-OFFICE MEMORANDUM

July 17, 2017

SUBJECT: ELECTRIC SYSTEM AND WATER AND SEWER SYSTEM RESERVE

FUND QUARTERLY REPORT

FROM: Paul E. McElroy, Managing Director/CEO

TO: JEA Finance and Audit Committee

Kelly Flanagan, Chair

Husein Cumber

BACKGROUND:

At the May 7, 2012 Finance and Audit Committee meeting, JEA staff presented schedules reflecting historical and projected activity in JEA's Electric System and Water and Sewer System unrestricted and restricted fund balances. Many of these reserves are required under the respective System's bond resolutions or under Board approved policies such as Pricing Policy or Debt Management Policy. JEA staff also stated that these schedules would be provided to the JEA Board on a quarterly basis beginning in August 2012.

DISCUSSION:

Attached are the reserve fund schedules referenced above for the period ending June 30, 2017.

RECOMMENDATION:

No action required; provided for information only.

Paul E. McElroy, Managing Director/CEO

PEM/MHD/JEO/BHG

Electric System and Water & Sewer System Reserve and Fund Balances (1)

For the Fiscal Quarter Ending June 30, 2017 (In Thousands of Dollars)

	Fi	iscal Year		Fiscal Year	Fiscal Year		Fiscal Year		Fiscal Year	Detail
Electric System		FY 2013		FY 2014	FY 2015		FY 2016		FY 2017	Page #
Unrestricted										
Operations/Revenue Fund	\$	46,588	\$	43,178	\$ 46,624	Ś	56,665	\$	44,650	
Debt Management Strategy Reserve	·	-	•	-	-	•	-	·	-	3
Self Insurance Reserve Fund										
 Property 		10,000		10,000	10,000		10,000		10,000	4
 Employee health insurance 		15,914		10,749	10,937		11,179		9,179	5
Rate Stabilization										
• Fuel		108,289		105,457	150,742		180,115		130,371	6
 DSM/conservation 		3,891		3,570	2,886		3,515		3,386	7
 Environmental 		10,023		16,639	23,430		29,975		36,210	8
 Debt Management 		42,126		42,126	42,126		42,126		29,884	9
 Non-Fuel Purchased Power 		-		12,000	38,000		34,400		25,727	10
Environmental		18,662		18,662	18,662		18,556		18,556	11
Customer Deposits		44,882		42,688	42,389		41,084		41,657	12
Total Unrestricted		300,375		305,069	385,796		427,615		349,619	-
Days of Cash on Hand (2)		172		166	225		270		211	
Restricted										
Debt Service Funds (Sinking Funds)		101,305		120,458	134,927		136,232		168,025	13
Debt Service Reserve Funds		64,841		64,841	64,595		60,582		60,582	14
Renewal and Replacement Funds/OCO (3)		140,486		146,910	145,711		192,179		161,966	15
Construction Funds		5,184		42	-		-		-	16
Total Restricted		311,816		332,251	345,233		388,993		390,573	_
Total Electric System	\$	612,191	\$	637,320	\$ 731,029	\$	816,608	\$	740,192	-
										<u>.</u>
Water and Sewer System										
Unrestricted										
Operations/Revenue Fund	\$	5,886	\$	9,227	\$ 22,588	\$	42,948	\$	68,495	
Debt Management Strategy Reserve		304		304	-		-		-	17
Rate Stabilization										
 Debt Management 		20,290		20,291	20,290		20,290		14,209	18
 Environmental 							1,699		2,857	19
Customer Deposit		13,860		12,787	13,255		13,910		14,797	20
Total Unrestricted		40,340		42,609	56,133		78,847		100,358	_
Days of Cash on Hand (2)		395		438	466		528		494	
Restricted										
Debt Service Funds (Sinking Funds)		80,317		75,019	67,720		65,410		82,870	21
Debt Service Reserve Funds		119,915		116,829	108,849		108,086		107,488	22
Renewal and Replacement Funds										
 R&R/OCO (4) 		78,689		59,295	37,337		76,020		60,682	23
 Capacity Fees/State Revolving Loans 		60,360		76,887	90,912		103,411		81,861	24
 Environmental 		(9,857)		5,299	19,245		2,659		1,411	25
Construction Funds		2,305		326	664		152		-	26
Total Restricted		331,729		333,655	324,727		355,738		334,312	_
										_
Total Water & Sewer System	\$	372,069	\$	376,264	\$ 380,860	\$	434,585	\$	434,670	=

⁽¹⁾ This report does not include Scherer, SJRPP, DES or funds held on behalf of the City of Jacksonville.

⁽²⁾ Days of Cash on Hand includes R&R Fund in the cash balances, and includes the Contribution to the City of Jacksonville General Fund with the Operating Expenses net of Depreciation.

⁽³⁾ Balance includes \$47,000 of Electric System Renewal and Replacement Reserve for MADS calculation.

⁽⁴⁾ Balance includes \$20,000 of Water & Sewer System Renewal and Replacement Reserve for MADS calculation.

Funds Established Per the Bond Resolutions

Fund/Account Description	Electric System	Water and Sewer System
Revenue Fund	Net Revenues (i.e. Revenues minus Cost of Operation and Maintenance), pledged to bondholders, balance available for any lawful purpose after other required payments under the bond resolution have been made.	Pledged to bondholders; balance available for any lawful purpose after other required payments under the bond resolution have been made, however, revenues representing impact fees may only be used to finance costs of expanding the system or on the debt service on bonds issued for such expansion purposes.
Rate Stabilization Fund	Not pledged to bondholders; available for any lawful purpose.	Pledged to bondholders; able to transfer to any other fund or account established under the resolution or use to redeem Bonds.
Subordinated Rate Stabilization Fund	Pledged to bondholders; available for any lawful purpose.	Pledged to bondholders; available for any lawful purpose.
Debt Service Account	Pledged to bondholders; used to pay debt service on bonds.	Pledged to bondholders; used to pay debt service on bonds.
Debt Service Reserve Account	Pledged to bondholders; used to pay debt service on bonds in the event revenues were insufficient to make such payments.	Pledged to bondholders; used to pay debt service on bonds in the event revenues were insufficient to make such payments.
Renewal and Replacement Fund	Not pledged to bondholders but required amounts deposited into this Fund pursuant to the bond resolution are limited as to what they can be spent on (e.g. capital expenditures and, bond redemptions).	Pledged to bondholders; but required amounts deposited into this Fund pursuant to the bond resolution are limited as to what they can be spent on (e.g. capital expenditures and, bond redemptions).
Construction Fund	Pledged to bondholders; applied to the payment of costs of the system.	Pledged to bondholders; applied to the payment of costs of the system.
Subordinated Construction Fund	Pledged to bondholders; applied to the payment of costs of the system	Pledged to bondholders; applied to the payment of costs of the system
Construction Fund - Construction Reserve Account	Pledged to bondholders; applied to fund downgraded reserve fund sureties.	Pledged to bondholders; applied to fund downgraded debt service reserve fund sureties.
General Reserve Fund	Not pledged to bondholders; available for any lawful purpose.	n/a

Regardless of whether the Funds/Accounts are designated as pledged, in the event that monies in the Debt Service Account are insufficient to pay debt service on the bonds, pursuant to the respective bond resolutions, amounts in the various Funds/Accounts are required to be transferred to the respective Debt Service Accounts and used to pay debt service.

Electric System Debt Management Reserve

For the Fiscal Quarter Ending June 30, 2017

Reserve/Fund Authorization: Debt Management Policy

Metric: One-half percent of the par amount of outstanding variable debt (adjusted for variable to fixed rate long term swaps). Capped at 3% of the par amount of outstanding variable debt

Definitions and Goals: For the period FY 04 through FY 09, an annual budgeted reserve contribution for variable rate debt was made. The calculation was based upon one half percent of the par amount of outstanding variable rate debt (adjusted for variable rate to fixed rate long term swaps). The budget reserve was capped at three percent of the par amount of the outstanding variable rate debt. The reserve can be used for any lawful purpose including debt service, debt repayment, and capital outlay and must be approved in writing by the CEO.

	Actro Curre	ual as of 06/30/201	7	2017	Full Year 2017	Prior Year			
(In Thousands)	Quart		-Date	Forecast	Budget	Actual	<u>2018</u>	<u>2019</u>	<u>2020</u>
Opening Balance Additions: Contributions	\$	<u>-</u> \$	<u>-</u> \$	<u>-</u>	N/A	\$ -	\$ -	\$ -	\$ -
Sub-total Withdrawals	\$	- \$	- \$	-	\$ - N/A	\$ -	\$ -	\$ -	\$ -
Sub-total Ending Balance	\$ \$	<u>-</u> \$	- - \$	-	\$ - N/A	\$ - \$ -	\$ - \$ -	\$ - \$ -	\$ - \$ -

				Hi	storical						Stati	stical		
		2012	2013		<u>2014</u>	<u>2015</u>		<u>201</u>	<u>16</u>	Low	Median		Mean	High
Opening Balance Additions: Contributions	\$	12,257	\$ 12,257	\$	-	\$	<u>-</u> -	\$		\$ -	\$ -	\$	4,903 -	\$ 12,257 -
Sub-total Withdrawals	\$	<u>-</u>	\$ 12,257	\$	<u>-</u>	\$	<u>-</u> -	\$	-	- - -	- - 6,129 -		- - 6,129 -	- - 12,257 -
Sub-total Ending balance	\$ \$	12,257	\$ 12,257	\$	<u>-</u> -	\$	<u>-</u> - -	\$	-	\$ -	\$ -	\$	- 2,451	\$ - 12,257

Observations:

- This reserve fund discontinued contributions in FY 2009 due to adoption of new policy. Reserve activity reflected in RSF Debt Management for that year.
- A portion of this reserve was used to pay on interest rate swap terminations in connection with a refunding of variable rate debt in February 2013, and the remainder was used in Sept 2013 for a defeasance.

Electric System Self Insurance - Property

For the Fiscal Quarter Ending June 30, 2017

Reserve/Fund Authorization: Budget Appropriation

Metric: Budgeted Deposit = \$10 million

Definitions and Goals: JEA's self-insurance fund is for catastrophic damage to JEA's electric lines (transmission and distribution) caused by the perils of hurricanes, tornadoes, and ice storms. This fund was established in October, 1992, as an alternative to JEA's procurement of commercial property insurance.

		Actual as of 06/30/2017					Full '	Y ear				Projection							
(In Thousands)		Current Quarter	Yea	r -to-Date	2017 Forecast		20 Buc		Prior Year Actual		2018		<u>2019</u>			<u>2020</u>			
Opening Balance Additions: Reserve Contribution	\$	10,000	\$	10,000	\$	10,000		/A /A	\$	10,000	\$	10,000	\$	10,000	\$	10,000			
Sub-total Deductions: Reserve Withdrawal	\$		\$	<u>-</u>	\$	-	\$ N	- /A	\$		\$	-	\$	-	\$	-			
Sub-total Ending Balance	\$ \$	10,000	\$	10,000	\$	10,000	\$ N		\$	10,000	\$	10,000	\$	10,000	\$	10,000			

				His	storical							Stat	istical		
	2012	<u>2013</u>			<u>2014</u>	<u>2015</u>		<u>2016</u>		Low		Median		Mean	High
Opening Balance Additions:	\$ 10,000	\$	10,000	\$	10,000	\$ 10,000	\$	10,000	\$	10,000	\$	10,000	\$	10,000	\$ 10,000
Reserve Contribution										-		-		-	-
Sub-total Deductions:	\$ -	\$	-	\$	-	\$ -	\$	-				-		-	_
Reserve Withdrawal										-		-		-	-
Sub-total Ending balance	\$ 10,000	\$	10,000	\$	10,000	\$ 10,000	\$	10,000	\$	10,000	\$	10,000	\$	10,000	\$ 10,000

Electric System Self Insurance - Employee Health Insurance

For the Fiscal Quarter Ending June 30, 2017

Reserve/Fund Authorization: Florida Statute for self insured government plans

Metric: An actuary calculates amount annually

Definitions and Goals: This reserve fund is a requirement under Florida Statute 112.08 that requires self insured government plans to have enough money in a reserve fund to cover the Incurred But Not Reimbursed (IBNR) claims and a 60 day surplus of claims. The IBNR claims are claims that would still need to be paid if the company went back to a fully insured plan or dropped coverage all together. An actuary calculates this amount annually.

		Actual as of	06/30/	/2017			Ful	l Year				F	Projection	
	(Current				2017	2	2017	Pr	ior Year				
(In Thousands)	(Quarter	Yea	ır -to-Date	F	orecast	В	udget		Actual	<u>2018</u>		<u>2019</u>	<u>2020</u>
Opening Balance	\$	10,073	\$	11,179	\$	11,179		N/A	\$	10,937	\$ 9,179	\$	8,279	\$ 8,279
Additions:						<u>.</u>								
Employee Contributions		1,503		4,366		5,869		N/A		5,460	5,986		6,286	6,600
Retiree & Other Contributions		1,869		5,067		6,936				5,694	7,075		7,428	7,799
Employer Contributions		4,695		14,324		19,195				24,231	18,739		21,586	23,701
Sub-total	\$	8,067	\$	23,757	\$	32,000	\$	-	\$	35,385	\$ 31,800	\$	35,300	\$ 38,100
Deductions:						<u>.</u>				<u> </u>				
Payments for Claims		7,626		23,264		31,381		N/A		32,946	29,950		32,413	35,069
Actuary & Other Payments		487		1,645		2,619				2,197	2,750		2,887	3,031
Sub-total	\$	8,113	\$	24,909	\$	34,000	\$	-	\$	35,143	\$ 32,700	\$	35,300	\$ 38,100
Ending Balance	\$	10,027	\$	10,027	\$	9,179		N/A	\$	11,179	\$ 8,279	\$	8,279	\$ 8,279

				Hi	storical							Sta	tistical		
(In Thousands)	<u>2012</u>	<u>2013</u>		<u>2014</u>		<u>2015</u>		<u>2016</u>		Low	Median		Mean		High
Opening Balance	\$ 12,505	\$	15,440	\$	15,914	\$	10,749	\$	10,937	\$ 10,749	\$	12,505	\$	13,109	\$ 15,914
Additions:															
Employee Contributions	6,147		5,893		4,573		5,447		5,460	4,573		5,460		5,504	6,147
Retiree & Other Contributions	6,910		5,701		5,188		5,141		5,694	5,141		5,694		5,727	6,910
Employer Contributions	21,155		20,629		14,252		22,220		24,231	14,252		21,155		20,497	24,231
Sub-total	\$ 34,212	\$	32,223	\$	24,013	\$	32,808	\$	35,385						
Deductions:	_		_	-					_						
Payments for Claims	29,220		29,354		27,157		30,408		32,946	27,157		29,354		29,817	32,946
Actuary & Other Payments	2,057		2,395		2,021		2,212		2,197	2,021		2,197		2,176	2,395
Sub-total	\$ 31,277	\$	31,749	\$	29,178	\$	32,620	\$	35,143						
Ending balance	\$ 15,440	\$	15,914	\$	10,749	\$	10,937	\$	11,179	\$ 10,749	\$	11,179	\$	12,844	\$ 15,914

Observations:

- Self Insurance for Employee Health Insurance began in July 2009.
- Projections are using the 8% rate of increase based on information obtained from the Actuarial Memorandum and Report.
 Calendar year data is presented above in fiscal year format.

Electric System Rate Stabilization - Fuel Management

For the Fiscal Quarter Ending June 30, 2017

Reserve/Fund Authorization: Bond Resolution and Pricing Policy Metric: Targeted 15% of total annual projected energy costs

Definitions and Goals: The Electric System Bond Resolution authorizes the establishment of a Rate Stabilization Fund in which contributions or withdrawals shall be made as set forth in the current annual budget or an amount otherwise determined by an authorized officer of JEA. The Rate Stabilization Fund provides a means to minimize the year-to-year impact to customer charges and support financial metrics by providing consistent revenue collection for expenditures impacted by external factors such as fuel, debt management and regulatory requirements or initiatives. Established pursuant to the section VII and Section IX of the Pricing Policy, the Fuel Reserve target is 15% of the greater of (a) the maximum 12-month historical fuel cost or (b) the projected 12-month fuel cost. Withdrawals from the Rate Stabilization Fund for fuel stabilization are limited to the following purposes: (a) to reduce the variable fuel rate charge to the customers for a determined period of time; (b) to reduce the excess of the actual fuel and purchased power expense for the fiscal year over the variable fuel rate revenues; (c) to be rebated back to the customers as a credit against the electric bill; and/or (d) to reimburse the costs associated with any energy risk management activities.

	Actual as of	06/30	/2017			F	ull Year				Pi	rojection	
	Current				2017		2017	Р	rior Year				
(In Thousands)	Quarter	Yea	ar -to-Date	ı	orecast		Budget		Actual	<u>2018</u>		<u>2019</u>	<u>2020</u>
Opening Balance	\$ 166,397	\$	180,115	\$	180,115		N/A	\$	150,742	\$ 130,371	\$	97,571	\$ 86,268
Additions: Contributions			2,845		2,845		37,705		85,979				3,600
Sub-total	\$ 	\$	2,845	\$	2,845	\$	37,705	\$	85,979	\$ 	\$		\$ 3,600
Withdrawals Customer Fuel Rebate Credit	19,331		35,894		52,589		-		- 56,606	32,800		11,303	2,003
Sub-total	\$ 19,331	\$	35,894	\$	52,589	\$		\$	56,606	\$ 32,800	\$	11,303	\$ 2,003
Ending Balance	\$ 147,066	\$	147,066	\$	130,371		N/A	\$	180,115	\$ 97,571	\$	86,268	\$ 87,865

				Hi	storical				Stat	istical		
		2012	<u>2013</u>		<u>2014</u>	<u>2015</u>	<u>2016</u>	Low	Median		Mean	High
Opening Balance Additions:	\$	24,990	\$ 92,362	\$	108,289	\$ 105,457	\$ 150,742	\$ 24,990	\$ 105,457	\$	96,368	\$ 150,742
Contributions		76,763	52,523		22,496	95,224	85,979	22,496	76,763 -		66,597 -	95,224
Sub-total	\$	76,763	\$ 52,523	\$	22,496	\$ 95,224	\$ 85,979	-	-		-	-
Deductions: Withdrawals Customer Fuel Rebate C	redit	9,391	36,596		25,328	49,939	56,606	9,391 25,328	9,391 43,268		9,391 42,117	9,391 56,606
Sub-total Ending balance	\$	9,391 92,362	\$ 36,596 108,289	\$	25,328 105,457	\$ 49,939 150,742	\$ 56,606 180,115	\$ - 92,362	\$ - 108,289	\$	- 127,393	\$ - 180,115

Observations

Actual and historical numbers reflect fuel recovery contributions and withdrawls on a gross basis. Forecast and projected numbers reflected on a net basis. The fuel recovery charge ended 12/31/11.

Electric System Rate Stabilization - Demand Side Management (DSM)

For the Fiscal Quarter Ending June 30, 2017

Reserve/Fund Authorization: Bond Resolution and Pricing Policy

Metric: \$0.50 per 1,000 kWh plus \$0.01 per kWh residential conservation charge for consumption greater than 2,750 KWh monthly

Definitions and Goals: The Electric System Bond Resolution authorizes the establishment of a Rate Stabilization Fund in which contributions or withdrawals shall be made as set forth in the current annual budget or an amount otherwise determined by an authorized officer of JEA. The Rate Stabilization Fund provides a means to minimize the year-to-year impact to customer charges and support financial metrics by providing consistent revenue collection for expenditures impacted by external factors such as fuel, debt management and regulatory requirements or initiatives. Pursuant to section VII of the Pricing Policy, \$0.50 per 1,000 kWh plus \$0.01 per kWh residential conservation charge for consumption greater than 2,750 kWh monthly. These revenue sources are to fund demand side management and conservation programs.

		Actual as of	06/30/	2017			Full Year				Pro	ojection	
		Current				2017	2017	Pri	or Year				
(In Thousands)	C	Quarter	Year	r -to-Date	Fo	orecast	Budget	A	Actual	<u>2018</u>		<u>2019</u>	<u>2020</u>
Opening Balance	\$	3,235	\$	3,515	\$	3,515	N/A	\$	2,886	\$ 3,386	\$	2,770	\$ 2,650
Additions:		,		,			 						
Contributions		1,635		4,493		6,578	7,200		7,232	7,510		6,586	6,586
Other													
Sub-total	\$	1,635	\$	4,493	\$	6,578	\$ 7,200	\$	7,232	\$ 7,510	\$	6,586	\$ 6,586
Withdrawals		1,572		4,710		6,707	8,117		6,603	8,126		6,706	6,706
Sub-total	\$	1,572	\$	4,710	\$	6,707	\$ 8,117	\$	6,603	\$ 8,126	\$	6,706	\$ 6,706
Ending Balance	\$	3,298	\$	3,298	\$	3,386	 N/A	\$	3,515	\$ 2,770	\$	2,650	\$ 2,530

			His	storical				Stati	istical		
	2012	<u>2013</u>		<u>2014</u>	<u>2015</u>	<u>2016</u>	Low	Median		Mean	High
Opening Balance Additions:	\$ 10,703	\$ 6,912	\$	3,891	\$ 3,570	\$ 2,886	\$ 2,886	\$ 3,891	\$	5,592	\$ 10,703
Contributions Transfer from Rev Fd	6,657	6,683		6,929	7,059	7,232	6,657 -	6,929 -		6,912 -	7,232 -
Sub-total Deductions:	\$ 6,657	\$ 6,683	\$	6,929	\$ 7,059	\$ 7,232	-	=		-	-
Withdrawals	10,448	9,704		7,250	7,743	6,603	6,603 -	7,743 -		8,350 -	10,448 -
Sub-total	\$ 10,448	\$ 9,704	\$	7,250	\$ 7,743	\$ 6,603	-	-		-	-
Ending balance	\$ 6,912	\$ 3,891	\$	3,570	\$ 2,886	\$ 3,515	\$ 2,886	\$ 3,570	\$	4,155	\$ 6,912

Observations:

• Rate Stabilization Fund for Demand Side Management began in April 2009.

Electric System Rate Stabilization - Environmental

For the Fiscal Quarter Ending June 30, 2017

Reserve/Fund Authorization: Bond Resolution and Pricing Policy

Metric: \$0.62 per 1,000 kWh

Definitions and Goals: The Electric System Bond Resolution authorizes the establishment of a Rate Stabilization Fund in which contributions or withdrawals shall be made as set forth in the current annual budget or an amount otherwise determined by an authorized officer of JEA. The Rate Stabilization Fund provides a means to minimize the year-to-year impact to customer charges and support financial metrics by providing consistent revenue collection for expenditures impacted by external factors such as fuel, debt management and regulatory requirements or initiatives. Deposits to this fund began in fiscal year 2010 for amounts representing the Electric System Environmental Charge (\$0.62 per 1000 kWh). Withdrawals from this reserve will represent payments for regulatory initiatives such as the premium cost of renewable energy generation which is considered available for JEA's capacity plans.

	Actual as of	06/30/	2017	2017	F	ull Year		,		Pr	ojection	
(In Thousands)	Current Quarter	Yea	r -to-Date	2017 Forecast		2017 Budget	Р	rior Year Actual	2018		2019	<u>2020</u>
Opening Balance	\$ 32,995	\$	29,975	\$ 29,975		N/A	\$	23,430	\$ 36,210	\$	42,101	\$ 46,981
Additions: Contributions	1,910		5,173	7,363		7,564		7,700	7,942		7,320	7,320
Sub-total	\$ 1,910	\$	5,173	\$ 7,363	\$	7,564	\$	7,700	\$ 7,942	\$	7,320	\$ 7,320
Withdrawals	365		608	1,128		2,078		1,155	2,051		2,440	3,660
Sub-total	\$ 365	\$	608	\$ 1,128	\$	2,078	\$	1,155	\$ 2,051	\$	2,440	\$ 3,660
Ending Balance	\$ 34,540	\$	34,540	\$ 36,210		N/A	\$	29,975	\$ 42,101	\$	46,981	\$ 50,641

			His	torical					Stat	istical		
	<u>2012</u>	<u>2013</u>		<u>2014</u>	<u>2015</u>	2016	Low	I	Median		Mean	High
Opening Balance Additions:	\$ 4,232	\$ 5,343	\$	10,023	\$ 16,639	\$ 23,430	\$ 4,232	\$	10,023	\$	11,933	\$ 23,430
Contributions	2,436	5,650		7,395	7,586	7,700	2,436		7,395		6,153	7,700
							-		-		-	-
Sub-total Deductions:	\$ 2,436	\$ 5,650	\$	7,395	\$ 7,586	\$ 7,700	-		-		-	-
Withdrawals	1,325	970		779	795	1,155	779		970		1,005	1,325
							-		-		-	-
Sub-total	\$ 1,325	\$ 970	\$	779	\$ 795	\$ 1,155						
Ending balance	\$ 5,343	\$ 10,023	\$	16,639	\$ 23,430	\$ 29,975	\$ 5,343	\$	16,639	\$	17,082	\$ 29,975

Ohservations

• Rate Stabilization Fund for Environmental began in June 2010.

Electric System Rate Stabilization - Debt Management

For the Fiscal Quarter Ending June 30, 2017

Reserve/Fund Authorization: Bond Resolution and Pricing Policy

Metric: Difference in actual interest rates for interest expense on the unhedged variable rate debt as compared to the budgeted assumptions for interest expense on unhedged variable rate debt

Definitions and Goals: The Electric System Bond Resolution authorizes the establishment of a Rate Stabilization Fund in which deposits or withdrawals shall be made as set forth in the current annual budget or an amount otherwise determined by an authorized officer of JEA. The Rate Stabilization Funds provide a means to minimize the year-to-year impact to customer charges and support financial metrics by providing consistent revenue collection for expenditures impacted by external factors such as fuel, debt management and regulatory requirements or initiatives. Deposits are made to this Rate Stabilization Fund for the purpose of managing JEA's debt portfolio. Deposits to this reserve reflect the difference in the actual interest rates for interest expense on the unhedged variable rate debt as compared to the budgeted assumptions for interest expense on the unhedged variable rate debt. Additionally, deposits can be made from excess debt service budget over the actual debt service expense for any fiscal year. However, the total amounts deposited (in addition to actual debt service costs for the fiscal year) cannot exceed the total amount of the budgeted debt service for any fiscal year. At a minimum, 50% of the calculated reserve contribution, if any, will be recorded and deposited each fiscal year. Debt and Investment Committee will review and record at their option an additional contribution amount, up to the full value of the calculated reserve contribution (the remaining 50%). The reserve contributions will be calculated on a system basis; however, based on the calculation, any mandatory deposit will exclude the District Energy System. The reserve contributions shall cease in the event the reserve balance exceeds the cap of five percent of the par amount of the total outstanding variable rate debt of all systems. Withdrawals from the Rate Stabilization Fund for Debt Management Strategy can be made for expenses related to market disruption in the capital markets, disruption in availability of credit or unantici

		Actual as of	06/30/	2017		Full Year					Pi	rojection	
(In Thousands)		urrent uarter	Year	r -to-Date	2017 orecast	2017 Budget	ļ	Prior Year Actual		2018		2019	<u>2020</u>
Opening Balance Additions: Contributions	\$	29,884	\$	42,126	\$ 42,126	N/A N/A	\$	42,126	\$	29,884	\$	29,884	\$ 29,884
Sub-total Withdrawals	\$	<u>-</u>	\$	12,242	\$ 12,242	\$	- \$	<u> </u>	\$		\$		\$ -
Sub-total Ending Balance	\$ \$	29,884	\$	12,242 29,884	\$ 12,242 29,884	\$ N/A	<u>-</u> \$	42,126	\$ \$	29,884	\$	29,884	\$ - 29,884

				His	torical					Stat	istical		
		<u>2012</u>	<u>2013</u>		<u>2014</u>	<u>2015</u>	<u>2016</u>	Low	ſ	Median		Mean	High
Opening Balance Additions:	\$	35,930	\$ 41,611	\$	42,126	\$ 42,126	\$ 42,126	\$ 35,930	\$	42,126	\$	40,784	\$ 42,126
Contributions		5,681	6,581					5,681		6,131		6,131	6,581 -
Sub-total Deductions:	\$	5,681	\$ 6,581	\$		\$ -	\$ -	-		-		-	-
Withdrawals			6,066					6,066 -		6,066		6,066 -	6,066 -
Sub-total Ending balance	\$ \$	41,611	\$ 6,066 42,126	\$	42,126	\$ 42,126	\$ 42,126	\$ 41,611	\$	42,126	\$	42,023	\$ 42,126

Observations:

Rate Stabilization Fund for Debt Management began in May 2009.

Electric System Rate Stabilization - Non-Fuel Purchased Power

For the Fiscal Quarter Ending June 30, 2017

Reserve/Fund Authorization: Bond Resolution and Pricing Policy

Metric: Difference in actual interest rates for interest expense on the unhedged variable rate debt as compared to the budgeted assumptions for interest expense on unhedged variable rate debt

Definitions and Goals: The Electric System Bond Resolution authorizes the establishment of a Rate Stabilization Fund in which deposits or withdrawals shall be made as set forth in the current annual budget or an amount otherwise determined by an authorized officer of JEA. The Rate Stabilization Funds provide a means to minimize the year-to-year impact to customer charges and support financial metrics by providing consistent revenue collection for expenditures impacted by external factors such as fuel, debt management and regulatory requirements or initiatives. Deposits to the Rate Stabilization Fund for Non-Fuel Purchased Power Stabilization during the fiscal year are made with the approval of the CEO or CFO, provided such deposits are not in excess of JEA's total operating budget for the current fiscal year. Withdrawals from the Rate Stabilization Fund for Non-Fuel Purchased Power are to reimburse the costs associated with any non-fuel purchased power activities. Withdrawals can be made as necessary during the fiscal year and requires the approval of the CEO or the CFO.

	Actual as of	f 06/30/	2017		F	ull Year			Pı	rojection	
(In Thousands)	Current Quarter	Yea	r -to-Date	2017 orecast		2017 Budget	rior Year Actual	2018		<u>2019</u>	<u>2020</u>
Opening Balance Additions: Contributions	\$ 30,885	\$	34,400	\$ 34,400		N/A -	\$ 38,000	\$ 25,727	\$	13,982	\$ 540
Sub-total	\$ 	\$		\$ 	\$		\$ 	\$ 	\$		\$ -
Withdrawals	2,850		6,365	8,673		9,232	3,600	11,745		13,442	540
Sub-total	\$ 2,850	\$	6,365	\$ 8,673	\$	9,232	\$ 3,600	\$ 11,745	\$	13,442	\$ 540
Ending Balance	\$ 28,035	\$	28,035	\$ 25,727		N/A	\$ 34,400	\$ 13,982	\$	540	\$ -

						His	torical				Stati	istical		
		<u>2012</u>		<u>2013</u>			<u>2014</u>	<u>2015</u>	<u>2016</u>	Low	Median		Mean	High
Opening Balance Additions:	\$	-	\$			\$		\$ 12,000	\$ 38,000	\$ -	\$ -	\$	10,000	\$ 38,000
Contributions							12,000	26,000		12,000	19,000		19,000	26,000
								 	 	-	-		-	-
Sub-total Deductions:	<u>\$</u>	-	\$_		_	\$	12,000	\$ 26,000	\$ 					
Withdrawals									3,600	3,600 -	3,600 -		3,600	3,600
								 	 	-	-		-	-
Sub-total	\$	-	\$		-	\$		\$ 	\$ 3,600					
Ending balance	\$	-	\$		-	\$	12,000	\$ 38,000	\$ 34,400	\$ -	\$ 12,000	\$	16,880	\$ 38,000

Observations:

• The Non-Fuel Purchased Power Rate Stabiliation Fund began in FY 2014.

Electric System Environmental Reserve

For the Fiscal Quarter Ending June 30, 2017

Reserve/Fund Authorization: Pricing Policy

Metric: Target equals the balance in the environmental liability account

Definitions and Goals: This reserve represents the initial amounts collected from the Electric System Environmental Charge and will be deposited until the balance in this reserve equals the balance in the environmental liability account. Withdrawals from this account will represent payments for these liabilities.

	Actual as of Current	66/30/	2017		2017	Full Year 2017	D	rior Year		Pr	ojection	
(In Thousands)	Quarter	Yea	r -to-Date	F	orecast	Budget		Actual	2018		2019	<u>2020</u>
Opening Balance	\$ 18,556	\$	18,556	\$	18,556	N/A	\$	18,662	\$ 18,556	\$	18,556	\$ 18,556
Additions: Contributions					-	N/A		-				
Sub-total	\$ 	\$		\$		\$ -	- \$	<u> </u>	\$ 	\$		\$
Withdrawals					-	N/A		106				
Sub-total	\$ 	\$		\$		\$ -	. \$	106	\$ 	\$		\$
Ending Balance	\$ 18,556	\$	18,556	\$	18,556	N/A	\$	18,556	\$ 18,556	\$	18,556	\$ 18,556

					His	torical							Stati	stical		
		<u>2012</u>		<u>2013</u>		<u>2014</u>		<u>2015</u>		<u>2016</u>	Low	N	Лedian		Mean	High
Opening Balance Additions:	\$	20,899	\$	18,359	\$	18,662	\$	18,662	\$	18,662	\$ 18,359	\$	18,662	\$	19,049	\$ 20,899
Contributions				970							970		970		970	970
											-		-		-	-
											-		-		-	-
Sub-total	\$		\$	970	\$		\$		\$							
Deductions: Withdrawals		2,540		667						106	106		667		1,104	2,540
											-		-		-	-
Sub-total	<u> </u>	2,540	<u> </u>	667	ċ		ċ		ć	106	-		-		-	-
Ending balance	\$	18,359	\$	18,662	\$	18,662	\$	18,662	\$	18,556	\$ 18,359	\$	18,662	\$	18,580	\$ 18,662

Observations:

• The Environmental Reserve began in FY 2008.

Electric System Customer Deposits

For the Fiscal Quarter Ending June 30, 2017

Reserve/Fund Authorization: Management Directive 302 Credit and Collections and Internal Procedure CR40400 MBC302

Metric: Internal procedure CR40400 MBC302 Credit and Collections

Definitions and Goals: Pursuant to internal procedure CR40400 MBC302 Credit and Collections, JEA accesses customers a deposit that may be used to offset any future unpaid amounts during the course of providing utility service to a customer.

	Actual as of	F06/30/	2017		F	ull Year			Pı	ojection	
(In Thousands)	Current Quarter	Yea	r -to-Date	2017 orecast		2017 Budget	ior Year Actual	2018		<u>2019</u>	<u>2020</u>
Opening Balance	\$ 41,709	\$	41,084	\$ 41,084		N/A	\$ 42,389	\$ 41,657	\$	41,657	\$ 41,657
Additions: Net Customer Activity Loan Repayment to ES Revenue Fund			573	573		N/A	-				
Sub-total	\$ 	\$	573	\$ 573	\$	-	\$ 	\$ -	\$		\$ -
Net Customer Activity Loan to ES Revenue Fund	52			-		N/A	1,305				
Sub-total	\$ 52	\$		\$ 	\$	-	\$ 1,305	\$ 	\$		\$ -
Ending Balance	\$ 41,657	\$	41,657	\$ 41,657		N/A	\$ 41,084	\$ 41,657	\$	41,657	\$ 41,657

			Hi	storical						Stat	istical			
	<u>2012</u>	<u>2013</u>		<u>2014</u>	<u>2015</u>	<u>2016</u>		Low	ı	Median		Mean		High
Opening Balance Additions:	\$ 42,767	\$ 43,454	\$	44,882	\$ 42,688	\$ 42,389	\$	42,389	\$	42,767	\$	43,236	\$	44,882
Net Customer Activity Loan Repayment to ES Revenue Fund	905	1,430						905 -		1,168 -		1,168 -		1,430 -
Sub-total Deductions:	\$ 905	\$ 1,430	\$		\$ 	\$ 		-		-		-		-
Net Customer Activity Loan to ES Revenue Fund	218	2		2,194	299	1,305		2		299 -		804 -		2,194 -
Sub-total Ending balance	\$ 218 43,454	\$ 2 44,882	\$	2,194 42,688	\$ 299 42,389	\$ 1,305 41,084	¢	41,084	¢	42,688	¢	42,899	¢	44,882

Observations

• JEA is in the process of implementing a prepaid meter program which could reduce customer deposits starting in Fiscal Year 2014.

Electric System Debt Service Sinking Fund

For the Fiscal Quarter Ending June 30, 2017

Reserve/Fund Authorization: Bond Resolution

Metric: Accrued interest and principal currently payable on fixed and variable rate bonds pursuant to the Bond Resolutions

Definitions and Goals: JEA is required monthly to fund from revenues an amount equal to the aggregate of the Debt Service Requirement for senior and subordinated bonds for such month into this account. On or before such interest payment date, JEA shall pay out of this account to the paying agents the amount required for the interest and principal due on such date.

	Actual as of	06/30	/2017			F	ull Year				P	rojection	
(In Thousands)	Current Quarter	Yea	ar -to-Date	F	2017 Forecast		2017 Budget	F	Prior Year Actual	2018		<u>2019</u>	<u>2020</u>
Opening Balance Additions: Revenue Fund Deposits Bond funded interest	\$ 89,157 58,123	\$	136,232 151,338	_\$	136,232 212,462		N/A	\$	134,927 177,847	\$ 168,025 210,807	\$	161,153 201,948	\$ 149,799 141,059
Sub-total	\$ 58,123	\$	151,338	\$	212,462	\$	-	\$	177,847	\$ 210,807	\$	201,948	\$ 141,059
Principal and Int Payments	36,838		177,128		180,669		N/A		176,542	217,679		213,302	199,191
Sub-total	\$ 36,838	\$	177,128	\$	180,669	\$	-	\$	176,542	\$ 217,679	\$	213,302	\$ 199,191
Ending Balance	\$ 110,442	\$	110,442	\$	168,025		N/A	\$	136,232	\$ 161,153	\$	149,799	\$ 91,667

			Hi	storical				Stat	istical		
	<u>2012</u>	<u>2013</u>		<u>2014</u>	<u>2015</u>	<u>2016</u>	Low	Median		Mean	High
Opening Balance Additions:	\$ 125,988	\$ 107,754	\$	101,305	\$ 120,458	\$ 134,927	\$ 101,305	\$ 120,458	\$	118,086	\$ 134,927
Revenue Fund Deposits Bond funded interest	159,724	159,072		167,340	181,006	177,847	159,072 -	167,340 -		168,998 -	181,006 -
Sub-total Deductions:	\$ 159,724	\$ 159,072	\$	167,340	\$ 181,006	\$ 177,847	-	-		-	-
Principal and Int Payments	177,958	165,521		148,187	166,537	176,542	148,187	166,537 -		166,949 -	177,958 -
Sub-total	\$ 177,958	\$ 165,521	\$	148,187	\$ 166,537	\$ 176,542	-	-		-	-
Ending balance	\$ 107,754	\$ 101,305	\$	120,458	\$ 134,927	\$ 136,232	\$ 101,305	\$ 120,458	\$	120,135	\$ 136,232

Observations

- September 30th ending balances are used to pay the October 1st interest and principal payments.
- This report does not include any Scherer debt service sinking funds.
- Timing differences occur due to the accrual of debt service during one fiscal year and the payment in the following fiscal year (primarily fixed rate principal and interest on October 1st of the following fiscal year).

Electric System Debt Service Reserve Account

For the Fiscal Quarter Ending June 30, 2017

Reserve/Fund Authorization: Bond Resolution

Metric: Maximum interest payable on outstanding senior Electric System bonds as required by the Bond Resolutions

Definitions and Goals: This reserve will be funded, maintained and held for the benefit of bondholders as specified in the Supplemental Resolution authorizing the sale of the bonds to pay principal and/or interest on the bonds should revenues from operations not be sufficient for such purpose in accordance with the appropriate bond resolution. It is JEA's current practice to fund this reserve account with cash from the sale of bonds; however, revenues may be utilized to fund this reserve if necessary.

		Actual as of	f 06/30/	2017		Fu	ll Year Budge	t Amo	unts			Projection	
	(Current				2017	2017		Pi	rior Year			
(In Thousands)	((uarter	Yea	r -to-Date	F	orecast	Budge	et		Actual	2018	<u>2019</u>	<u>2020</u>
Opening Balance Additions:	\$	60,582	\$	60,582	\$	60,582	N/A		\$	64,595	\$ 60,582	\$ 60,582	\$ 60,582
Sub-total	\$		\$		\$		\$	-	\$	<u> </u>	\$ 	\$ 	\$ -
Release to Revenue Fund							N/A			4,013			
Sub-total	\$		\$		\$		\$	-	\$	4,013	\$ 	\$ 	\$ -
Ending Balance	\$	60,582	\$	60,582	\$	60,582	N/A		\$	60,582	\$ 60,582	\$ 60,582	\$ 60,582

			Histori	ical Actuals					St	atistica	al	
	<u>2012</u>	<u>2013</u>		<u>2014</u>	<u>2015</u>	<u>2016</u>	Low	ı	Median		Mean	High
Opening Balance Additions: Proceeds from Bonds	\$ 72,226	\$ 72,226	\$	64,841	\$ 64,841	\$ 64,595	\$ 64,595	\$	64,841	\$	67,746	\$ 72,226
Proceeds from Bollus					-	-	-		-		-	-
Sub-total	\$ -	\$ 	\$		\$ 	\$ 	-		-		-	-
Deductions: Defeasance		7,385			 246	4,013	246		4,013		3,881	7,385
							-		-		-	-
Sub-total	\$ -	\$ 7,385	\$	-	\$ 246	\$ 4,013						
Ending balance	\$ 72,226	\$ 64,841	\$	64,841	\$ 64,595	\$ 60,582	60,582		64,841		65,417	72,226

Ohservations

- This report does not include any Scherer debt service reserves.
- In FY 2007, the debt service reserve requirement was satisfied 100% by the use of debt service reserve surety policies. In accordance with the bond resolution, beginning in FY 2008, cash/investments replaced the downgraded sureties due to their downgrade by the rating agencies. Sureties of \$67.6 million are still outstanding but are not eligible to be utilized as debt service reserve deposits per the Bond Resolutions.
- The debt service reserve account balance is currently in excess of the the debt service reserve requirement under the bond resolution by \$8.0 million. The excess will be used, if needed, to (1) fund an increase in the reserve requirement caused by a future issuance of new money bonds and/or variable to fixed refunding bonds, (2) help satisfy cash reserve targets instituted by the rating agencies, and/or (3) redeem bonds, in accordance with applicable tax laws.

Electric Renewal and Replacement (R&R) / Operating Capital Outlay (OCO)

For the Fiscal Quarter Ending June 30, 2017

Reserve/Fund Authorization: Bond Resolution, Article 21 of the City of Jacksonville Charter and Pricing Policy

Metric: Renewal and Replacement required to deposit from the revenue fund annually an amount equal to the greater of 10% of the prior year defined annual net revenues or 5% of the prior year defined gross revenues per JEA's Electric System bond resolutions. Operating Capital Outlay - by 2013 the goal is to fund all non-capacity capital expenditures.

Definitions and Goals: Pursuant to the Electric System bond resolution and Article 21 of the City of Jacksonville Charter, JEA is required to deposit from the revenue fund annually an amount for Renewal and Replacement of system assets. According to the bond resolutions the amount is equal to the greater of 10% of the prior year defined annual net revenues or 5% of the prior year defined gross revenues. The funds shall be used for the purposes of paying the cost of extensions, enlargements or additions to, or the replacement of capital assets of the Electric System. In addition, as a portion of the base rate, JEA will recover from current revenue a formula driven amount for capital expenditures which is referred to as Operating Capital Outlay. This amount is calculated separately from the R&R deposit and may be allocated for use between capacity or non-capacity related expenditures based on the most beneficial economic and tax related financing structure incorporating the use of internal and bond funding.

		Actual as of	06/30	/2017			F	ull Year				P	rojection	
		Current				2017		2017	l	Prior Year				
(In Thousands)	(Quarter	Ye	ar -to-Date	F	Forecast		Budget		Actual	<u>2018</u>		<u>2019</u>	<u>2020</u>
Opening Balance	\$	154,721	\$	192,179	\$	192,179		N/A	\$	145,711	\$ 161,966	\$	156,587	\$ 98,985
Additions:		<u>.</u>				<u>.</u>								
R&R/OCO Contribution		51,550		125,253		146,000				200,692	164,146		160,837	141,317
Loans betw Capital Fds								-		-				
Other		1,548		3,319		16,181		-		3,744	18,590			
Sub-total	\$	53,098	\$	128,572	\$	162,181	\$	-	\$	204,436	\$ 182,736	\$	160,837	\$ 141,317
Deductions:											 			
Capital Expenditures		39,101		101,553		138,545				157,201	188,115		218,439	128,069
Transfers betw Capital Fds								-		765				
R&R/OCO Contribution														
Debt Defeasance				37,200		37,200		-		-				
Other		3,391		16,671		16,649								
Sub-total	\$	42,492	\$	155,424	\$	192,394	\$	-	\$	157,966	\$ 188,115	\$	218,439	\$ 128,069
Ending Balance	\$	165,327	\$	165,327	\$	161,966		N/A	\$	192,181	\$ 156,587	\$	98,985	\$ 112,233

			His	storical				Stat	istical		
	<u>2012</u>	<u>2013</u>		2014	<u>2015</u>	<u>2016</u>	Low	Median		Mean	High
Opening Balance	\$ 73,727	\$ 105,235	\$	140,486	\$ 146,910	\$ 145,711	\$ 73,727	\$ 140,486	\$	122,414	\$ 146,910
Additions:											
R&R/OCO Contribution	142,822	124,630		85,639	110,351	200,692	85,639	124,630		132,827	200,692
Loans betw Capital Fds	-	-		-			-	-		-	-
Other	943	2,423		4,014	970	 3,744	943	2,423		2,419	4,014
Sub-total	\$ 143,765	\$ 127,053	\$	89,653	\$ 111,321	\$ 204,436					
Deductions:											
Capital Expenditures	112,257	91,802		82,889	112,483	157,201	82,889	112,257		111,326	157,201
Bond Buy Back	-					2	-	1		1	2
Transfer to Scherer											
Loans betw Capital Fds				340	37	765					
Other		-			-		-	-		-	-
Sub-total	\$ 112,257	\$ 91,802	\$	83,229	\$ 112,520	\$ 157,968					
Ending balance	\$ 105,235	\$ 140,486	\$	146,910	\$ 145,711	\$ 192,179	\$ 105,235	\$ 145,711	\$	146,104	\$ 192,179

Observations:

- Other includes the Oracle Financing and Sale of Property.
- Includes \$47 million for Maximum Annual Debt Service calculation.

Electric Construction / Bond Fund

For the Fiscal Quarter Ending June 30, 2017

Reserve/Fund Authorization: Bond Resolution

Metric: Target = Capital expenditures per year minus internal funding available

Definitions and Goals: JEA maintains a senior and subordinated construction fund of which bonds proceeds are deposited and used for the payment of the costs of additions, extensions and improvements to the Electric System. The senior construction fund is limited to the costs of additions, extension and improvements relating to non-generation capital expenditures. The subordinated construction fund is used for capital projects relating to all categories of capital expenditures but primarily targeted to fund generation capital expenditures.

	Actual as of	06/30/20	017		Full Year				Proj	ection	
(In Thousands)	rrent iarter	Year -	to-Date	017 recast	2017 Budget	or Year ctual	20	018	<u>2</u>	<u>019</u>	<u>2020</u>
Opening Balance	\$ 268	\$	-	\$ -	N/A	\$ 4	\$	_	\$	-	\$ -
Additions:											
Bond Proceeds			429	429	-	-					
Line of Credit					-	-					
Transfers b/w Capital Fds	-				-	-					
Other					-	2					
Sub-total	\$ 	\$	429	\$ 429	\$ -	\$ 2	\$		\$	-	\$ -
Deductions:	 		<u>.</u>			 					
Capital Expenditures						6		-		-	-
Bond Funded Interest					-	-					
Transfers b/w Capital Fds						-					
Other	229		390	429	-	-					
Sub-total	\$ 229	\$	390	\$ 429	\$ -	\$ 6	\$	-	\$	-	\$ -
Ending Balance	\$ 39	\$	39	\$ -	N/A	\$ -	\$	-	\$	-	\$ -

				His	torical							Stat	istical			
(In Thousands)		<u>2012</u>	2013		2014	<u>2015</u>	<u>2</u>	016		Low	N	∕ledian		Mean		High
Opening Balance Additions:	\$	63,915	\$ 40,034	\$	5,184	\$ 42	\$	4_	\$	4	\$	2,613	\$	18,203	\$	63,915
Bond Proceeds Line of Credit			1,550							1,550 -		1,550 -		1,550 -		1,550 -
Transfers b/w Capital Fds Other			34		3,091 340	37		2		3,091 2		3,091 36		3,091 103		3,091 340
Sub-total Deductions:	\$	-	\$ 1,584	\$	3,431	\$ 37	\$	2								
Capital Expenditures Bond Funded Interest Line of Credit		23,385	35,253		4,821	75		6		- 6		4,821 -		12,708 -		35,253 -
Transfers b/w Capital Fds Other		496	35 1,146		3,091 661					35 496		1,563 661		1,563 768		3,091 1,146
Sub-total	\$	23,881	\$ 36,434	\$	8,573	\$ 75	\$	6		.50						
Ending balance	Ş	40,034	\$ 5,184	\$	42	\$ 4	\$	-	Ş	-	\$	42	Ş	9,053	Ş	40,034

Observations

- JEA's philosophy has been to borrow bond funds on a "just-in-time" basis. Staff has used line of credit borrowings and loans between capital funds to decrease borrowing costs.
- No new debt issues for the FY 2017 2019 projection period.

Water and Sewer Debt Management Reserve

For the Fiscal Quarter Ending June 30, 2017

Reserve/Fund Authorization: Debt Management Policy

Metric: One-half percent of the par amount of outstanding variable debt (adjusted for variable to fixed rate long term swaps). Capped at 3% of the par amount of outstanding variable debt.

Definitions and Goals: For the period FY 04 through FY 09, an annual budgeted reserve contribution for variable rate debt was made. The calculation was based upon one half percent of the par amount of outstanding variable rate debt (adjusted for variable rate to fixed rate long term swaps). The budget reserve was capped at three percent of the par amount of the outstanding variable rate debt. The reserve can be used for any lawful purpose including debt service, debt repayment, and capital outlay and must be approved in writing by the CEO.

		f 06/30/2017	7	20	4-	Full Year	 v			Projec	tion		
(In Thousands)	rent arter	Year -to	-Date	20 Fore		2017 Budget	Year tual	<u>20:</u>	<u>18</u>	<u>201</u>	<u>19</u>	<u>20</u>	020
Opening Balance Additions: Contributions	\$ <u>-</u>	\$	<u>-</u>	\$	<u>-</u>	N/A	\$ <u>-</u> -	\$	<u>-</u>	\$	-	\$	-
Sub-total Deductions: Withdrawals	\$ <u> </u>	\$	-	\$		\$ -	\$ -	\$	-	\$	<u>-</u>	\$	-
Sub-total Ending Balance	\$ <u>-</u>	\$	<u>-</u>	\$	<u> </u>	\$ - N/A	\$ 	\$	-	\$	-	\$	-

			Hist	orical								Stati	istical			
2	<u>2012</u>	<u>2013</u>	<u> </u>	<u> 2014</u>	2	<u>2015</u>	2	016		Low	N	/ledian		Mean		High
\$	6,458	\$ 6,458	\$	304	\$	304	\$		\$	-	\$	304	\$	2,705 -	\$	6,458 -
\$	-	\$ 	\$		\$		\$			-		-		-		-
		6,154				304				304 -		3,229 -		3,229		6,154 -
\$		\$ 6,154	\$	- 204	\$	304	\$			-	•	-	A	-	.	- 6,458
	\$	\$ 6,458 \$ \$ - \$	\$ 6,458 \$ 6,458 \$ - \$ - 6,154 \$ - \$ 6,154	2012 2013 \$ 6,458 \$ 6,458 \$ - \$ - \$ 6,154 \$ - \$ 6,154	\$ 6,458 \$ 6,458 \$ 304 \$ - \$ - \$ - 6,154 \$ - \$ 6,154	2012 2013 2014 \$ 6,458 \$ 6,458 \$ 304 \$ \$ - \$ - \$ \$ - \$ \$ \$ - \$ 6,154 \$ - \$ \$	2012 2013 2014 2015 \$ 6,458 \$ 6,458 \$ 304 \$ 304 \$ - \$ - \$ - \$ - \$ - \$ - \$ - \$ - \$ 304 \$ 304 \$ - \$ 6,154 \$ - \$ 304	2012 2013 2014 2015 2 \$ 6,458 \$ 304 \$ 304 \$ \$ - \$ - \$ - \$ 6,154 \$ - \$ 304 \$	2012 2013 2014 2015 2016 \$ 6,458 \$ 6,458 \$ 304 \$ 304 \$ - \$ - \$ - \$ - \$ - \$ - \$ - \$ - \$ - \$ - \$ -	2012 2013 2014 2015 2016 \$ 6,458 \$ 304 \$ 304 \$ - \$ \$ - \$ - \$ - \$ - \$ - \$ \$ - \$ 6,154 \$ - \$ 304 \$ -	2012 2013 2014 2015 2016 Low \$ 6,458 \$ 304 \$ 304 \$ - \$ - \$ - \$ - \$ - \$ - </td <td>2012 2013 2014 2015 2016 Low N \$ 6,458 \$ 304 \$ - \$ - \$ \$ - \$ - \$ - \$ - \$ \$ - \$ - \$ - \$ - \$ \$ - \$ - \$ - \$ - \$ \$ - \$ - \$ 304 - - - - \$ - \$ 6,154 \$ - \$ 304 - <</td> <td>2012 2013 2014 2015 2016 Low Median \$ 6,458 \$ 304 \$ 304 \$ - \$ - \$ 304 \$ - -</td> <td>2012 2013 2014 2015 2016 Low Median \$ 6,458 \$ 304 \$ 304 \$ - \$ - \$ 304 \$ \$ - -</td> <td>2012 2013 2014 2015 2016 Low Median Mean \$ 6,458 \$ 6,458 \$ 304 \$ 304 \$ - \$ - \$ 304 \$ 2,705 \$ - \$ - \$ - \$ - \$ - \$ - \$ - -</td> <td>2012 2013 2014 2015 2016 Low Median Mean \$ 6,458 \$ 6,458 \$ 304 \$ 304 \$ - \$ - \$ 304 \$ 2,705 \$ \$ - \$ - \$ - \$ - \$ - \$ - \$ - -</td>	2012 2013 2014 2015 2016 Low N \$ 6,458 \$ 304 \$ - \$ - \$ \$ - \$ - \$ - \$ - \$ \$ - \$ - \$ - \$ - \$ \$ - \$ - \$ - \$ - \$ \$ - \$ - \$ 304 - - - - \$ - \$ 6,154 \$ - \$ 304 - <	2012 2013 2014 2015 2016 Low Median \$ 6,458 \$ 304 \$ 304 \$ - \$ - \$ 304 \$ - -	2012 2013 2014 2015 2016 Low Median \$ 6,458 \$ 304 \$ 304 \$ - \$ - \$ 304 \$ \$ - -	2012 2013 2014 2015 2016 Low Median Mean \$ 6,458 \$ 6,458 \$ 304 \$ 304 \$ - \$ - \$ 304 \$ 2,705 \$ - \$ - \$ - \$ - \$ - \$ - \$ - -	2012 2013 2014 2015 2016 Low Median Mean \$ 6,458 \$ 6,458 \$ 304 \$ 304 \$ - \$ - \$ 304 \$ 2,705 \$ \$ - \$ - \$ - \$ - \$ - \$ - \$ - -

Observations:

- This reserve fund discontinued contributions in FY 2009 due to adoption of new policy. Reserve activity reflected in RSF Debt Management for that year.
- \$6 million was used in Sept 2013 for a defeasance.

Water and Sewer Rate Stabilization Debt Management

For the Fiscal Quarter Ending June 30, 2017

Reserve/Fund Authorization: Bond Resolution and Pricing Policy

Metric: Difference in actual interest rates for interest expense on the unhedged variable rate debt as compared to the budgeted assumptions for interest expense on unhedged variable rate debt.

Definitions and Goals: TheWater & Sewer System Bond Resolution authorizes the establishment of a Rate Stabilization Fund in which deposits or withdrawals shall be made as set forth in the current annual budget or an amount otherwise determined by an authorized officer of JEA. The Rate Stabilization Funds provide a means to minimize the year-to-year impact to customer charges and support financial metrics by providing consistent revenue collection for expenditures impacted by external factors such as fuel, debt management and regulatory requirements or initiatives. Deposits are made to this Rate Stabilization Fund for the purpose of managing JEA's debt portfolio. Deposits to this reserve reflect the difference in the actual interest rates for interest expense on the unhedged variable rate debt as compared to the budgeted assumptions for interest expense on the unhedged variable rate debt. Additionally, deposits can be made from excess debt service budget over the actual debt service expense for any fiscal year. However, the total amounts deposited (in addition to actual debt service costs for the fiscal year) cannot exceed the total amount of the budgeted debt service for any fiscal year. At a minimum, 50% of the calculated reserve contribution, if any, will be recorded and deposited each fiscal year. Debt and Investment Committee will review and record at their option an additional contribution amount, up to the full value of the calculated reserve contribution (the remaining 50%). The reserve contributions will be calculated on a system basis; however, based on the calculation, any mandatory deposit will exclude the District Energy System. The reserve contributions shall cease in the event the reserve balance exceeds the cap of five percent of the par amount of the total outstanding variable rate debt of all systems. Withdrawals from the Rate Stabilization Fund for Debt Management Strategy can be made for expenses related to market disruption in the capital markets, disruption in availability of credit or unan

		Actual as of	06/30/	/2017			Full Yea	ır					Pi	ojection		
		Current				2017	2017			ior Year						
(In Thousands)	(Quarter	Yea	r -to-Date	F	orecast	Budget	t	4	Actual		2018		2019		2020
Opening Balance	\$	20,290	\$	20,290	\$	20,290	N/A		\$	20,290	\$	14,209	\$	14,209	\$	14,209
Additions:																
Contributions		-		-		-	N/A			-						
Financial Statement Rounding																
Sub-total	\$	_	\$		\$	_	\$		\$	_	\$		\$	-	\$	-
Deductions:																
Withdrawals						6,081										
Sub-total	<u> </u>		Ġ		<u> </u>	6,081	<u> </u>		Ċ		<u> </u>		¢		¢	
Ending Balance	\$	20,290	\$	20,290	\$	14,209	N/A		Ś	20,290	\$	14,209	\$	14,209	\$	14,209

			His	torical						Stat	istical			
	2012	2013		2014	2015	2016		Low	1	Median		Mean		High
Opening Balance Additions:	\$ 17,560	\$ 20,290	\$	20,290	\$ 20,290	\$ 20,290	\$	17,560	\$	20,290	\$	19,744	\$	20,290
Contributions	2,730							-		-		-		-
		 			 	 		-		-		-		-
Sub-total Deductions:	\$ 2,730	\$ =	\$		\$ 	\$ 								
Withdrawals								-		-		-		-
					 	 		-		-		-		-
Sub-total Ending balance	\$ 20,290	\$ 20,290	\$	20,290	\$ 20,290	\$ 20,290	¢	20,290	¢	20,290	¢	20,290	¢	20,290

Observations:

• Contributions began in June 2009.

Water & Sewer System Rate Stabilization - Environmental

For the Fiscal Quarter Ending June 30, 2017

Reserve/Fund Authorization: Bond Resolution and Pricing Policy

Definitions and Goals: The Water & Sewer System Bond Resolution authorizes the establishment of a Rate Stabilization Fund in which contributions or withdrawals shall be made as set forth in the current annual budget or an amount otherwise determined by an authorized officer of JEA. The Rate Stabilization Fund provides a means to minimize the year-to-year impact to customer charges and support financial metrics by providing consistent revenue collection for expenditures impacted by external factors such as debt management and regulatory requirements or initiatives.

	Actual as of	06/30/	2 017			ıll Year			Pr	rojection	
(In Thousands)	urrent Juarter	Voa	r -to-Date	F	2017 orecast	2017 Budget	or Year actual	<u>2018</u>		<u>2019</u>	<u>2020</u>
(III Triousullus)	durter	ica	i -to-bate		orccast	 duget	ictuui	2010		2013	2020
Opening Balance	\$ 2,057	\$	1,699	\$	1,699	N/A	\$ -	\$ 2,857	\$	2,857	\$ 2,857
Additions:	 						 	 			
Contributions	6,653		18,131		24,105		-	25,500		25,500	25,500
Regulatory Receivable											
Sub-total	\$ 6,653	\$	18,131	\$	24,105	\$ -	\$ 	\$ 25,500	\$	25,500	\$ 25,500
Deductions:											
Withdrawals	3,813		14,933		22,947		-	25,500		25,500	25,500
Regulatory Receivable											
Sub-total	\$ 3,813	\$	14,933	\$	22,947	\$ -	\$ _	\$ 25,500	\$	25,500	\$ 25,500
Ending Balance	\$ 4,897	\$	4,897	\$	2,857	 N/A	\$ -	\$ 2,857	\$	2,857	\$ 2,857

					Histo	orical					Stati	stical		
	<u>2012</u>	<u>2</u>	<u>20</u>	<u>13</u>	<u>2</u>	2014	<u>2015</u>	<u>2016</u>	Low	ſ	Median		Mean	High
Opening Balance Additions:	\$		\$		\$		\$ -	\$ 	\$ -	\$	-	\$	-	\$ -
Contributions								23,635	23,635		23,635		23,635	23,635
									-		-		-	-
								 	-		-		-	-
Sub-total Deductions:	\$		\$	-	\$		\$ -	\$ 23,635						
Withdrawals								21,936	21,936		21,936		21,936	21,936
									-		-		-	-
								 	-		-		-	-
Sub-total	\$	-	\$	-	\$	-	\$ -	\$ 21,936						
Ending balance	\$	-	\$	-	\$	-	\$ -	\$ 1,699	\$ -	\$	-	\$	340	\$ 1,699

Observations:

• Rate Stabilization Fund for Environmental began in June 2010.

Water and Sewer System Customer Deposits

For the Fiscal Quarter Ending June 30, 2017

Reserve/Fund Authorization: Management Directive 302 Credit and Collections and Internal Procedure CR40400 MBC302

Metric: Internal procedure CR40400 MBC302 Credit and Collections

Definitions and Goals: Pursuant to internal procedure CR40400 MBC302 Credit and Collections, JEA accesses customers a deposit that may be used to offset any future unpaid amounts during the course of providing utility service to a customer.

	Actual as of	06/30/	2017			Full Year				Pi	rojection	
(In Thousands)	Current Quarter	Yea	r -to-Date	F	2017 orecast	2017 Budget		rior Year Actual	2018		2019	<u>2020</u>
Opening Balance	\$ 14,526	\$	13,910	\$	13,910	N/A		\$ 13,255	\$ 14,797	\$	14,797	\$ 14,797
Additions:	 							 	 			
Allocated from Electric	271		887		887	N/A		655				
Loan Repayment					-							
Sub-total	\$ 271	\$	887	\$	887	\$	_	\$ 655	\$ _	\$	_	\$ -
Deductions:	 _							 	 			
Allocated from Electric					-			-				
Loan to W&S Operations					-	N/A						
Sub-total	\$ 	\$	-	\$		\$		\$ 	\$ 	\$		\$ -
Ending Balance	\$ 14,797	\$	14,797	\$	14,797	N/A		\$ 13,910	\$ 14,797	\$	14,797	\$ 14,797

			His	torical					Stati	istical		
	<u>2012</u>	<u>2013</u>		<u>2014</u>	<u>2015</u>	2016	Low	ı	Median		Mean	High
Opening Balance	\$ 9,727	\$ 12,627	\$	13,860	\$ 12,787	\$ 13,255	\$ 9,727	\$	12,787	\$	12,451	\$ 13,860
Additions:												
Allocated from Electric	2,900	1,233			468	655	468		562		562	655
Loan Repayment	1,000						-		-		-	-
					 	 	-		-		-	-
Sub-total	\$ 3,900	\$ 1,233	\$		\$ 468	\$ 655						
Deductions:												
Allocated from Electric				1,073			1,073		1,073		1,073	1,073
Loan to W&S Operations	1,000						-		-		-	-
							-		-		-	-
Sub-total	\$ 1,000	\$ -	\$	1,073	\$ -	\$ -						
Ending balance	\$ 12,627	\$ 13,860	\$	12,787	\$ 13,255	\$ 13,910	\$ 12,627	\$	13,255	\$	13,288	\$ 13,910

Observations:

• JEA is in the process of implementing a prepaid meter program which could reduce customer deposits at some future date.

Water and Sewer Debt Service Sinking Fund

For the Fiscal Quarter Ending June 30, 2017

Reserve/Fund Authorization: Bond Resolution

Metric: Accrued interest and principal currently payable on fixed and variable rate bonds pursuant to the Bond Resolutions

Definitions and Goals: JEA is required monthly to fund from revenues an amount equal to the aggregate of the Debt Service Requirement for senior and subordinated bonds for such month into this account. On or before such interest payment date, JEA shall pay out of this account to the paying agents the amount required for the interest and principal due on such date.

		Actual as of	F06/30/	2017			ull Year					Projection	
	(Current				2017	2017		Pr	ior Year			
(In Thousands)	C	Quarter	Yea	r -to-Date	F	orecast	Budget		,	Actual	<u>2018</u>	<u>2019</u>	<u>2020</u>
Opening Balance	\$	56,518	\$	65,410	\$	65,410	 N/A		\$	67,720	\$ 82,870	\$ 82,725	\$ 84,744
Additions:													
Revenue fund deposits		28,851		86,059		116,725				97,077	119,433	122,454	122,763
Sub-total	\$	28,851	\$	86,059	\$	116,725	\$	_	\$	97,077	\$ 119,433	\$ 122,454	\$ 122,763
Deductions:											 		
Principal and interest payments		31,359		97,459		99,265	N/A			99,387	119,578	120,435	121,219
Sub-total	\$	31,359	\$	97,459	\$	99,265	\$	_	\$	99,387	\$ 119,578	\$ 120,435	\$ 121,219
Ending Balance	\$	54,010	\$	54,010	\$	82,870	 N/A		\$	65,410	\$ 82,725	\$ 84,744	\$ 86,288

			His	storical				Sta	tistical		
(In Thousands)	<u>2012</u>	<u>2013</u>		<u>2014</u>	<u>2015</u>	<u>2016</u>	Low	Median		Mean	High
Opening Balance Additions:	\$ 80,936	\$ 81,675	\$	80,317	\$ 75,019	\$ 67,720	\$ 39	\$ 77,668	\$	64,284	\$ 81,675
Revenue fund deposits Bond funded interest	125,160	119,535		117,444	102,789	97,077	97,077 -	117,444 -		112,401 -	125,160 -
Sub-total Deductions:	\$ 125,160	\$ 119,535	\$	117,444	\$ 102,789	\$ 97,077	-	-		-	-
Principal and interest payments	124,421	120,893		122,742	110,088	99,387	99,387 -	120,893 -		115,506 -	124,421 -
Sub-total	\$ 124,421	\$ 120,893	\$	122,742	\$ 110,088	\$ 99,387	-	-		-	-
Ending balance	\$ 81,675	\$ 80,317	\$	75,019	\$ 67,720	\$ 65,410	\$ 65,410	\$ 75,019	\$	74,028	\$ 81,675

Observations

- September 30th ending balances are used to pay Oct 1st interest and principal payments.
- Timing differences occur due to the accrual of debt service during one fiscal year and the payment in the following fiscal year (primarily fixed rate principal and interest on Oct 1st of the following fiscal year).

Water and Sewer Debt Service Reserve Account

For the Fiscal Quarter Ending June 30, 2017

Reserve/Fund Authorization: Bond Resolution

Metric: 125% of average annual debt service on outstanding senior fixed and variable rate bonds plus subordinated fixed rate bonds as required by the Bond Resolutions

Definitions and Goals: This reserve will be funded, maintained and held for the benefit of bondholders as specified in the Supplemental Resolution authorizing the sale of the bonds to pay principal and/or interest on the bonds should revenues from operations not be sufficient for such purpose in accordance with the appropriate bond resolution. It is JEA's current practice to fund this reserve account with cash from the sale of bonds; however, revenues may be utilized to fund this reserve if necessary.

	Actual a	s of 06/30	/2017		Full Year				P	rojection	
	Current			2017	2017	ı	Prior Year				
(In Thousands)	Quarter	Ye	ar -to-Date	Forecast	Budget		Actual	<u>2018</u>		<u>2019</u>	2020
Opening Balance	\$ 107,48	8 \$	108,086	\$ 108,086	N/A	\$	108,849	\$ 107,488	\$	107,488	\$ 107,488
Additions:							,				
Construction reserve fund/bond issues				-	N/A		-				
Revenue fund				-	N/A		-				
Rounding				-							
Sub-total	\$	- \$	-	\$ -	\$	- \$	-	\$ -	\$	-	\$ -
Deductions:											
Revenue fund			598	598			763				
Sub-total	\$	- \$	598	\$ 598	\$	- \$	763	\$ 	\$		\$ -
Ending Balance	\$ 107,48	8 \$	107,488	\$ 107,488	 N/A	<u> </u>	108,086	\$ 107,488	\$	107,488	\$ 107,488

			His	storical				Stat	istical		
	2012	2013		2014	<u>2015</u>	2016	Low	Median		Mean	High
Opening Balance Additions:	\$ 102,214	\$ 119,131	\$	119,915	\$ 116,829	\$ 108,849	\$ 102,214	\$ 116,829	\$	113,388	\$ 119,915
Construction reserve fund/bond issues	10,917	784					784	5,851		5,851	10,917
Revenue fund	6,000	3,821					3,821	4,911		4,911	6,000
Sub-total	\$ 16,917	\$ 4,605	\$		\$ 	\$ 	-	-		-	-
Deductions:											
Revenue fund		3,821		3,086	7,980	763	763	3,454		3,913	7,980
							-	-		-	-
						 	-	-		-	-
Sub-total	\$ -	\$ 3,821	\$	3,086	\$ 7,980	\$ 763					
Ending balance	\$ 119,131	\$ 119,915	\$	116,829	\$ 108,849	\$ 108,086	\$ 108,086	\$ 116,829	\$	114,562	\$ 119,915

Observations:

• In 2008, debt service reserve sureties downgraded and JEA began replacing those downgraded sureties with cash/investments as required by the bond resolutions. Sureties of \$149.8 million are still outstanding but are not eligible to be utilized as debt service reserve deposits per the Bond Resolutions.

Water and Sewer Renewal and Replacement (R&R) / Operating Capital Outlay (OCO)

For the Fiscal Quarter Ending June 30, 2017

Reserve/Fund Authorization: Bond Resolution, Article 21 of the City of Jacksonville Charter and Pricing Policy

Metric: Renewal and Replacement required to deposit from the revenue fund annually an amount equal to the greater of 10% of the prior year defined annual net revenues or 5% of the prior year defined gross revenues per JEA's Water and Sewer System bond resolutions. Operating Capital Outlay - by 2013 the goal is to fund all non-capacity capital expenditures.

Definitions and Goals: Pursuant to the Water and Sewer System bond resolutions and Article 21 of the City of Jacksonville Charter, JEA is required to deposit from the revenue fund annually an amount for Renewal and Replacement of system assets. According to the bond resolutions the amount is equal to the greater of 10% of the prior year defined annual net revenues or 5% of the prior year defined gross revenues. The funds shall be used for the purposes of paying the cost of extensions, enlargements or additions to, or the replacement of capital assets of the Electric System. In addition, as a portion of the base rate, JEA will recover from current revenue a formula driven amount for capital expenditures which is referred to as Operating Capital Outlay. This amount is calculated separately from the R&R deposit. In accordance with the Pricing Policy, by 2013, the objective is to fund an amount equal to all non-capacity capital expenditures with current year internally generated funds.

		Actual as of	06/30	/2017			F	ull Year					P	rojection	
	(Current				2017		2017		Pr	ior Year				
(In Thousands)	(Quarter	Yea	ır -to-Date	F	orecast		Budget			Actual	<u>2018</u>		<u>2019</u>	<u>2020</u>
Opening Balance	\$	86,863	\$	76,020	\$	76,020		N/A		\$	37,337	\$ 60,682	\$	60,304	\$ 33,530
Additions:															
R&R/OCO Contribution		36,692		99,789		111,295			-		124,574	152,187		137,807	141,988
Transfer from Capital Fds									-		-				
Other		937		5,066		10,566			-		30,889	8,600		8,600	8,600
Sub-total	\$	37,629	\$	104,855	\$	121,861	\$		-	\$	155,463	\$ 160,787	\$	146,407	\$ 150,588
Deductions:															
Capital Expenditures		33,403		89,700		137,113			-		116,674	161,165		173,181	139,601
Transfer to Capacity Fund				86		86			-		-				
Transfer to Construction Fund															
R&R/OCO Contribution									-		106	-			
Sub-total	\$	33,403	\$	89,786	\$	137,199	\$		-	\$	116,780	\$ 161,165	\$	173,181	\$ 139,601
Ending Balance	\$	91,089	\$	91,089	\$	60,682		N/A		\$	76,020	\$ 60,304	\$	33,530	\$ 44,517

		Historica			torical				Stati	istical		
	2012		<u>2013</u>		2014	<u>2015</u>	2016	Low	Median		Mean	High
Opening Balance	\$ 28,840	\$	64,260	\$	78,689	\$ 59,295	\$ 37,337	\$ 28,840	\$ 59,295	\$	53,684	\$ 78,689
Additions:												
R&R/OCO Contribution	76,157		91,245		48,373	62,793	124,574	48,373	76,157		80,628	124,574
Loans betw Capital Fds	-		-			22		-	-		7	22
Other (incl septic tank)	5,771		1,539		1,614	 653	 30,889	653	1,614		8,093	30,889
Sub-total	\$ 81,928	\$	92,784	\$	49,987	\$ 63,468	\$ 155,463					
Deductions:												
Capital Expenditures	46,508		68,355		67,488	85,426	116,674	46,508	68,355		76,890	116,674
Loan Repayment	-		-		-			-	-		-	-
Transfer to Constr. Fund	-		10,000		1,893		106	-	1,000		3,000	10,000
Other (incl septic tank)	-		-		-	-	-	-	-		-	-
Sub-total	\$ 46,508	\$	78,355	\$	69,381	\$ 85,426	\$ 116,780					
Ending balance	\$ 64,260	\$	78,689	\$	59,295	\$ 37,337	\$ 76,020	\$ 37,337	\$ 64,260	\$	63,120	\$ 78,689

Observations

- Other includes the Septic Tank Phase-out project, Sale of Property, and the transfer of RSF Environmental in FY 2016 2019
- Includes \$20 million for Maximum Annual Debt Service calculation.
- \$57 million is projected to be withdrawn from this capital balance in FY 2016-2017 to support the capital program with lower Net Revenues as planned with the June 2012 approved reduction in the October 1, 2012 rate increase.

Water and Sewer Capacity Fees / State Revolving Fund Loans

For the Fiscal Quarter Ending June 30, 2017

Reserve/Fund Authorization: Florida Statute and Rate Tariff

Metric: Tariff rate

Definitions and Goals: Capacity fees are charged to customers as a one- time fee for a new connection to the Water System and a one- time fee for a new connection to the Sewer System. Capacity charges may be used and applied for the purpose of paying costs of expansion of the Water and Sewer System or paying or providing for the payment of debt that was issued for the same purpose. In addition, the Water and Sewer System has received funds from the State Revolving Fund (SRF) program for the construction of water and wastewater treatment facilities. SRF loans are subordinated to all Water and Sewer System Revenue Bonds and Water and Sewer System Subordinated Revenue Bonds.

	Actual as of	06/30	/2017	Full Year								Projection						
	Current				2017		2017		Pri	ior Year								
(In Thousands)	Quarter	Year -to-Date		Forecast		Budget			Actual			<u>2018</u>		<u>2019</u>		<u>2020</u>		
Opening Balance	\$ 101,324	\$	103,411	\$	103,411		N/A	:	\$	90,912	\$	81,861	\$	45,738	\$	35,252		
Additions:																		
Capacity Fees	8,194		18,489		23,239			-		21,995		19,865		20,162		20,465		
State Revolving Fd Loan								-		-								
Transfer from R&R/OCO Fund			86		86			-		145		650		650		650		
Other								-		-								
Sub-total	\$ 8,194	\$	18,575	\$	23,325	\$		- :	\$	22,140	\$	20,515	\$	20,812	\$	21,115		
Deductions:	 									<u> </u>								
Capital Expenditures	8,993		21,461		44,875			-		9,648		56,638		31,298		42,260		
Other								-		-								
Sub-total	\$ 8,993	\$	21,461	\$	44,875	\$			\$	9,648	\$	56,638	\$	31,298	\$	42,260		
Ending Balance	\$ 100,525	\$	100,525	\$	81,861		N/A		\$	103,404	\$	45,738	\$	35,252	\$	14,107		

					His	torical								Stati	istical		
(In Thousands)	<u>2012</u> <u>2013</u>		2013	<u>2014</u>			<u>2015</u>		<u>2016</u>		Low		Median		Mean	High	
Opening Balance	\$	41,025	\$	45,454	\$	60,360	\$	76,887	\$	90,912	\$	41,025	\$	60,360	\$	62,928	\$ 90,912
Additions:																	
Capacity Fees		10,820		17,394		18,298		19,579		21,995		10,820		18,298		17,617	21,995
State Revolving Fd Loan		3,798		-		-						-		-		1,266	3,798
Loan Repayments		-		-		-		246		145		-		-		78	246
Other		<u>-</u>		12		-		5		7		-		5		5	12
Sub-total	\$	14,618	\$	17,406	\$	18,298	\$	19,830	\$	22,147							
Deductions:		_		_													
Capital Expenditures		7,096		2,270		1,758		5,805		9,648		1,758		5,805		5,315	9,648
Loans betw Capital Fds		-										-		-		-	-
Other		3,093		230		13						13		230		1,112	3,093
		-		-		-		-									
Sub-total	\$	10,189	\$	2,500	\$	1,771	\$	5,805	\$	9,648							
Ending balance	\$	45,454	\$	60,360	\$	76,887	\$	90,912	\$	103,411	\$	45,454	\$	76,887	\$	75,405	\$ 103,411

Water and Sewer Environmental

For the Fiscal Quarter Ending June 30, 2017

Reserve/Fund Authorization: Pricing Policy Metric: Unit tariff rates times consumption

Definitions and Goals: The Environmental Charge will be applied to all water, sewer, irrigation and non bulk user reclaimed consumption. The environmental charge revenue will be collected from customers to partially offset current and future environmental and regulatory needs as specified in the Pricing Policy for specific environmental and regulatory programs.

		Actual as of 06/30/2017					ull Year			Projection						
	С	urrent				2017		2017	Pr	rior Year						
(In Thousands)	Q	Quarter		Year -to-Date		Forecast		Budget		Actual		<u>2018</u>		<u>2019</u>		<u>2020</u>
Opening Balance	\$	2,953	\$	2,659	\$	2,659		N/A	\$	-	\$	1,411	\$	-	\$	-
Additions:		<u>.</u>		<u>.</u>												
Environmental Contributions		2,228		8,991		11,982		-		15,539		13,190		18,547		12,878
Loans betw Capital Fds								-		-						
Other								-		-						
Sub-total	\$	2,228	\$	8,991	\$	11,982	\$	-	\$	15,539	\$	13,190	\$	18,547	\$	12,878
Deductions:		<u>.</u>		<u>.</u>												
Capital Expenditures		4,537		11,006		13,230		-		12,880		14,601		18,547		12,878
Septic Tank Phase Out								-		-						
Other		-						-		-						
Sub-total	\$	4,537	\$	11,006	\$	13,230	\$	-	\$	12,880	\$	14,601	\$	18,547	\$	12,878
Ending Balance	\$	644	\$	644	\$	1,411		N/A	\$	2,659	\$	-	\$	-	\$	_

					His	storical								Stati	istical			
(In Thousands)		<u>2012</u>		<u>2013</u>		<u>2014</u>		<u>2015</u>		<u>2016</u>		Low		Median		Mean		High
Opening Balance	\$	9,795	\$	(8,158)	\$	(9,857)	\$	5,299	\$	-	\$	(9,857)	\$	-	\$	(584)	\$	9,795
Additions:																		
Environmental Contributions		21,747		21,193		21,018		22,056		15,539		15,539		21,193		20,311		22,056
Loans betw Capital Fds		-		-		-						-		-		-		-
Other												-		-		-		-
Sub-total	\$	21,747	\$	21,193	\$	21,018	\$	22,056	\$	15,539								
Deductions:																		
Capital Expenditures		39,700		22,892		5,862		7,318		12,880		5,862		12,880		17,730		39,700
Septic Tank Phase Out								203				203		203		203		203
Other								19,834				19,834		19,834		19,834		19,834
Sub-total	\$	39,700	\$	22,892	\$	5,862	\$	27,355	\$	12,880								
Ending balance	\$	(8,158)	\$	(9,857)	\$	5,299	\$	-	\$	2,659	\$	(9,857)	\$	-	\$	(2,011)	\$	5,299

Observations:

Water and Sewer Construction / Bond Fund

For the Fiscal Quarter Ending June 30, 2017

Reserve/Fund Authorization: Bond Resolution

Metric: Capital expenditures per year minus internal funding available

Definitions and Goals: JEA maintains a senior and subordinated construction fund of which bonds proceeds are deposited and used for the payment of the costs of additions, extensions and improvements to the

Water and Sewer System.

	-	Actual as of	f 06/30/2	.017			F	ull Year					Proj	jection		
	Cu	rrent			2	017		2017	Pric	or Year						
(In Thousands)	Qu	ıarter	Year	-to-Date	For	recast		Budget	A	ctual	<u>2</u>	018	2	019		<u> 2020</u>
Opening Balance	\$	152	\$	152	\$	152		N/A	\$	664	\$	-	\$	-	\$	-
Additions:																
Bond Proceeds						-		-		-						
Line of Credit						-		-		-						
Transfer from R&R/OCO Fund								-		-						
Other								-		17						
Sub-total	\$	-	\$	-	\$	-	\$	-	\$	17	\$	-	\$	-	\$	-
Deductions:									<u>-</u> ' '		<u> </u>				· ·	
Capital Expenditures								-		-						
Bond Proceeds								-		-						
Other						152		-		529						
Sub-total	\$	-	\$	-	\$	152	\$	-	\$	529	\$	-	\$	-	\$	-
Ending Balance	\$	152	\$	152	\$	-		N/A	\$	152	\$	-	\$	-	\$	-

				His	torical							Stat	istical		
(In Thousands)	<u>2012</u>		2013	<u>2014</u>		<u> 2015</u>		<u>2016</u>		Low	ı	Median	Mean		High
Opening Balance	\$	29,622	\$ 7,419	\$	2,305	\$ 326	\$	664	\$	326	\$	2,305	\$	8,067	\$ 29,622
Additions:			 			 <u>.</u>	'								
Bond Proceeds		-	486		-					-		-		162	486
Line of Credit		-	-		-					-		-		-	-
Loans/trnsf btw CapFds		-	10,000		1,893					-		1,893		3,964	10,000
Other		-	 3		476	 344		17		-		17		168	476
Sub-total	\$	-	\$ 10,489	\$	2,369	\$ 344	\$	17							
Deductions:															
Capital Expenditures		20,243	14,855		3,784	6				6		9,320		9,722	20,243
Bond Proceeds		-	411		48					-		48		153	411
Line of Credit		-	-		-					-		-		-	-
Loans/trnsf btw CapFds		-	337		516					-		337		284	516
Other		1,960	 -			 		529		-		265		622	1,960
Sub-total	\$	22,203	\$ 15,603	\$	4,348	\$ 6	\$	529							
Ending balance	\$	7,419	\$ 2,305	\$	326	\$ 664	\$	152	\$	152	\$	664	\$	2,173	\$ 7,419

Observations:

- JEA's philosophy has been to borrow bond funds on a "just-in-time" basis. Staff has used line of credit borrowings and loans between capital funds to decrease borrowing costs.
- No new debt issues for the FY 2017-2019 projection.

IV. A. 8. JEA Commercial Natural Gas



July 17, 2017

SUBJECT:	SUBJECT: JEA COMMERCIAL NATURAL GAS SALES										
Purpose:	☐ Information Only ☐ Action Required ☐ Advice/Direction										
2015. We curr business has b	gan selling commercial natural gas under the Peoples Gas Natural Choice Program in April rently have over 100 customers, and are growing at a steady rate. Investment in the been minimal: one key hire and some billing system modifications. Based on forecasted venue is expected to cover labor costs by mid-FY2018.										
income stream	Medium. Natural gas commercial sales are still low-volume and represent a modest n. There is potential for growth with large customers (i.e., new Liquefied Natural Gas (LNG) evels are very low as deposits cover any at-risk billings.										
Effect: Particip energy supply.	pating as a natural gas provider enables us to engage with key customers on all facets of										
provider to our	fit: Supplying natural gas to commercial customers enables JEA to be an all-energy source commercial customers. Annual cost to JEA is approximately \$150,000 of salary and nues are forecasted to exceed these costs by mid-FY2018.										
Recommende Committee req	ed Board action: None required. The report is in response to a Finance and Audit quest.										
For additional	I information, contact: Steve McInall, 665-4309										
Submitted by: PEM	/ MJB/ SGM Commitments to Action										



Integrity



Unbeatable Team

JEA Commercial Natural Gas Sales

Finance and Audit Committee
August 7, 2017



Commercial Natural Gas Sales

TECO/PGS Natural Choice Program:

Natural Gas deregulated in Florida in 1994.

TECO/PGS developed a program to give gas customers more options.

Fifteen natural gas suppliers participating in TECO/PGS Program.

Background

- TECO/Peoples Gas System (TECO/PGS) owns and operates local gas distribution assets
- TECO/PGS offers the Natural Choice Program in response to gas deregulation in Florida and welcomes JEA participation
- Natural Choice Program allows commercial/industrial natural gas users to choose their gas supplier as an alternative to bundled service from a local distribution company
- JEA will utilize existing TECO/PGS infrastructure and interstate transportation capacity to supply local commercial/industrial customers
- Of 15 participating gas suppliers, 7 are active in the JEA service territory... all headquartered outside of Jacksonville... 4 outside of Florida



JEA Participation in Natural Choice Helps Build Community

JEA Natural Choice participation is a win/win for JEA and our community

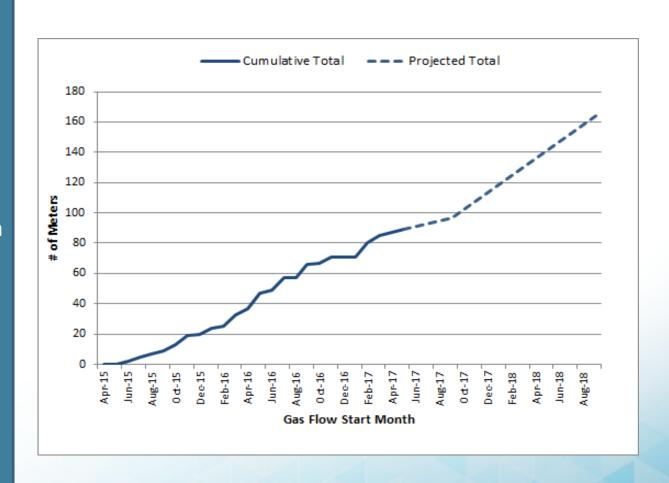
- Benefits from JEA participation:
 - Reduces costs for local commercial/industrial natural gas consumers
 - Keeps dollars at work in the local economy
 - Establishes JEA as customers' one-stop, full service utility
 - Costs are a pass-through with a marginal revenue adder
- JEA strengths make this program successful:
 - Positive brand recognition in the community
 - Customer service expertise and existing customer relationships
 - JEA experience as the largest purchaser/consumer of natural gas in NE Florida
 - JEA has consumed an average of over 100,000 mmBtu/day since beginning of FY2012
 - JEA utilizes the natural gas market expertise of The Energy Authority (TEA)
 - JEA has a strong, long-standing relationship with TECO/PGS
 - JEA is an approved Pool Manager in the Natural Choice Program
 - Staff experience in establishing local gas sales under Natural Choice Program



Historical and Projected Growth - Customers

Customer Highlights:

- **GE**
- Hyatt
- YMCA
- First Baptist Church
- Bold City Brewing
- Black Sheep
- M Shack
- Bono's BarBQ
- Brooks Rehab



Program has grown rapidly since inception in April 2015 Currently 100 customers, projecting over 150 by end of FY18



Eagle LNG Facility - Maxville



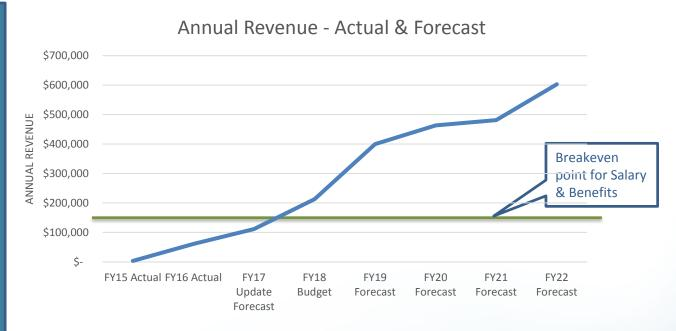
- JEA has signed a transportation/ sales agreement with Eagle to supply gas for the Maxville Liquefied Natural Gas facility.
- 3,000 mmBtu/day, administered through TEA
- Projected annual revenue of \$32,850
- Negotiating for Eagle's planned Zoo Parkway LNG facility (25K-75K/mmBtu/day)



Historical and Projected Growth - Revenue

Potential Natural Gas Customers:

- Approximately
 3500 commercial /
 industrial local
 natural gas end users
- Gas users include manufacturers, hospitals, restaurants, dry cleaners, and hotels



Marketing

- Target JEA key accounts with their prospective account manager
- Customer Care & Billing script has been added so Commercial Call Center can flag natural gas prospects
- Email completed daily to all new commercial accounts
- Field customer visits
- JEA.com natural gas webpage



Receivables and Risk

Aging Report

- Natural Gas customers are designated as Key Accounts on Aging Report
 - JEA's exposure on Natural Gas customers is 0.0007%
 - Currently there are no Natural Gas customers with balances due over 30 days

Customer Name	Account No	Cust Class	Collection Class	Credit Rating	Account Balance	Deposit on Hand	Exposure	Deposit Coverage %	WRITE_OFF	Pay Arrg Amt	Days 0 - 30	Days 30 - 60	
		KEY/IND	KEY ACCT	1000				0.0%	\$ -	\$.	\$ -	\$	-

Risk

- There is minimal risk in Natural Gas sales
- TEA purchases the gas at an index price with a small premium
- JEA sells the gas to the customer at an index price plus an adder based on a usage matrix or market intel
- The pipeline charges JEA for any transportation or imbalances charges
- JEA charges the customer for any transportation or imbalance charges from the pipeline



IV. A. 9. Plant Vogtle Update



AGENDA ITEM SUMMARY

July 18, 2017

SUBJECT:	PLANT VOGTLE UPDATE		
Purpose:		Action Required	Advice/Direction
nuclear source Municipal Electrom MEAG's i	s by 2018. In May 2008, JEA tric Authority of Georgia (MEA	entered into a power purchas G) for an estimated 206 MW (Project J). The primary cor	of capacity and related energy ntractor, Westinghouse, filed for
estimated total The Westingho Construction (E Southern Nucle	ouse bankruptcy has resulted i	ear 2020, when Unit 4 is curre n the cancellation of the Engi ction manager will be selecte ssessment is underway to def	ently scheduled to be completed. ineering, Procurement and d by Southern Company affiliate,
each unit for a for its output sh repayment of p	20-year term commencing on nare on a "take-or-pay" basis. or incipal maturing prior to comi	each unit's commercial opera Payments for the portion of t mercial operation began in 20	apacity and related energy from ation date and is required to pay he PPA associated with the 016, and are fully funded through rate stabilization fund created in
possible the co	materially exceed the Toshiba	currently underway will resul	It in estimated costs to complete
Recommende	d Board action: None require	ed. Provided for Board inform	nation only.
For additional	information, contact: Steve	e McInall, 665-4309 or Joe Or	fano, 665-4541
Submitted by: PEM	/ MHD/ SGM		



Commitments to Action



Plant Vogtle Update

Project Update

As of July 18, 2017

JEA Finance and Audit Committee
August 7, 2017



Recent Developments in Vogtle Project

March 29

Westinghouse files for bankruptcy

First interim assessment agreement ensures work continues

June 23

Westinghouse files Services agreement with bankruptcy court

Toshiba reports negative outlook for total equity due to Westinghouse bankruptcy

September
Georgia Public
Service
Commission
considers whether
Georgia Power
Corporation can
recover additional
construction
expenses

June 9

Settlement agreement executed:

- Payment schedule for \$3.68b Toshiba guaranty, paid whether or not construction continues

Services agreement executed transitioning construction management to Southern Nuclear (some services continue from Westinghouse)

June 29

JEA staff visit to site to validate construction progress

July 20

Bankruptcy court approves Services agreement

Westinghouse rejects existing EPC contract, which provides a clear legal path to Toshiba's \$3.68b guaranty



Toshiba Recent Developments

- Substantial risk regarding the Vogtle Co-Owners' ability to fully collect under the guarantee settlement agreement
- Negative total equity attributable to shareholders (-581.6 billion yen [-5.2B USD]), negative net assets of 303.9 billion yen [-2.7B USD]
- Toshiba payments under the guarantee settlement agreement are dependent upon the sale of Westinghouse and, more importantly, its memory chip business
- Western Digital seeking court injunction to prevent sale without its consent



Construction/Regulatory Update

- Georgia Power is continuing work on schedule and cost-to-complete, as well as a cancellation cost assessment
- It is reasonably possible these assessments result in estimated costs to complete that materially exceed the \$3.68 billion Toshiba guaranty
- Georgia Power will continue working with the Georgia Public Service Commission and the other co-owners to determine future actions related to Vogtle Units 3 & 4
- JEA staff visited the construction site on June 29th and observed that the site is more active and productive than on earlier visits
- Production Tax Credit legislation extending the deadline for in-service and making credits more accessible to all co-owners passed the U.S. House of Representatives
- Fluor Corporation is managing the Vogtle Construction. Over 6,000 workers (from Southern Co., Westinghouse, Fluor and crafts) are involved in the project. Both Fluor and Bechtel are preparing bids to complete the construction on a cost plus basis.



Construction Progress Continues But Much Work Remains





Other News: Southern Company Update

- On June 28, Southern Company announced that it is suspending the coal gasification portion of the Kemper County energy facility
- The Kemper facility has been operating as a natural gas facility for almost three years, while the inability to put crucial coal gasifiers into service has led to a total project cost of \$7.5 billion for the 582 MW facility
- The Mississippi Public Service Commission issued an order on July 6, requiring Mississippi Power to propose a settlement to the Commission within 45 days to ensure that its customers will not pay for the coal portion of the plant
- Southern Company has warned investors that it may take a \$3.4 billion
 2nd quarter charge for Kemper costs incurred through May 31; since June
 20, Southern's common stock price has declined over 8%



IV. A. 10. JEA Energy Market Risk Management Policy Report

Return to Agenda



IV. A. 10. 8/15/2017

August 8, 2017

SUBJECT:	JEA ENERGY MARKET RISK MANAGEMENT POLICY REPORT												
Purpose:		nation Only	☐ Action F	Required	Advice/Direction								
The Policy was energy market Consumer Pro and physical fu	ssue: The JEA Board approved the Energy Market Risk Management (EMRM) Policy in March 2014. The Policy was developed to codify the risk, governance, limits, and criteria associated with managing energy market exposure, and to comply with requirements of the Dodd-Frank Wall Street Reform and Consumer Protection Act. The reporting section of the Policy requires a quarterly report on JEA's financial and physical fuel and power transactions. This report includes physical transactions greater than one year and all financial transactions.												
JEA to execute	Significance: High. The Policy governs JEA's wholesale energy market risk management and allows JEA to execute certain physical and financial transactions. The attached report is provided to the Board Finance and Audit Committee and satisfies the requirements of the reporting section of the EMRM Policy.												
wholesale fuel	Effect: Financial and physical transactions allow the JEA Fuels group to manage the risks inherent in the wholesale fuel and energy markets. The attached Finance and Audit Committee report summarizes JEA's current positions.												
	it: The costs of e establishment			•	arison to market indices. The								
	Recommended Board action: None required. The report is required by the EMRM Policy and is provided as information.												
For additional	For additional information, contact: Steve McInall, 665-4309												
Submitted by: PEM/ MJB/ SGM Commitments to Action													
	Commitments to Action Earn Customer Loyalty												
	Energizing our community through high-value energy and water solutions.	JEA is a premier service provider, valued asset and vital partner in advancing our community.	Safety Service Growth ² Accountability Integrity		Deliver Business Excellence								

Develop an
Unbeatable Team

Energy Market Risk Management: Physical and Financial Positions

Summary as of 7/5/2017								
Projected FY17 Expense (Budget = \$412M)	\$443M	<u> </u>						
Projected Fuel Fund Ending Balance FY17	\$130M	©						
EMRM Compliance	Yes	©						
Counterparty Credit Limit Exceptions	No	©						
Any Issues of Concern	No	©						

Table 1: Physical Counterparties (Contracts One Year or Greater) as of 7/1/2017

Generating Unit	Fuel Type	Supplier/ Counterparty	Contract Type	Remaining Contract Value	Remaining Contract Term
SJRPP	Coal	Coal Marketing Company	Fixed Price	\$ 44,211,050	4 months
Scherer 4	Coal	Alpha- Eagle Butte	Fixed Price	\$ 2,008,956	6 months
Scherer 4	Coal	Coal Sales, LLC	Fixed Price	\$ 959,793	6 months
Scherer 4	Coal	Arch Coal Sales Company, Inc	Fixed Price	\$ 670,125	6 months
Scherer 4	Coal	CY18 Contura Eagle Butte	Fixed Price	\$ 2,657,078	12 months
Scherer 4	Coal	CY19 Contura Eagle Butte	Fixed Price	\$ 2,806,870	12 months
NG Fleet	Natural Gas	Shell Energy	Index w/Fixed Price Option	\$ 253,415,350	3.83 years

Table 2: Financial Positions as of 7/1/2017

Year	Commodity	Physical Volume (mmBtu)	Hedged Volume (mmBtu)	Percent Hedged	Unhedged Cost (\$/mmBtu)	Hedge Type	Hedge Price	Mark-to- Market Value	Counter Party
FY17	Natural Gas	7,877,000	1,200,000	15.2%	\$3.03	Collar	\$2.93/\$4.50	\$108,028	Wells Fargo
FY18	Natural Gas	41,510,200	-	0.0%	\$3.02	-	-	-	-
FY19	Natural Gas	43,787,000	-	0.0%	\$2.86	-	-	-	-

Table 3: Fuel Procurement as of 7/1/2017

Fuel Type	Coal	Petcoke	Oil/Diesel	Purchased Power	Natural Gas	Renewables	Nuclear		
FY17 Remaining									
Expected Spend (\$)	50.6M	10.0M	0.0M	10.0M	36.6M	3.1M			
% Procured	100%	100%	100%	29%	50%	100%			
% Hedged	100%	9%	100%	29%	16%	100%			
FY18	FY18								
Expected Spend (\$)	96.1M	62.5M	0.9M	53.4M	133.4M	14.7M			
% Procured	34%	9%	100%	0%	54%	100%			
% Hedged	34%	9%	100%	0%	0%	100%			
FY19									
Expected Spend (\$)	70.8M	61.7M	1.7M	71.3M	121.4M	14.0M	3.6M		
% Procured	46%	9%	100%	0%	53%	100%	100%		
% Hedged	46%	9%	100%	0%	0%	100%	100%		

Supporting Notes:

- Renewable and nuclear power purchase agreements are not included in Table 1
- Natural Gas Transportation is 100% fixed capacity and price
- Solid fuel procurement quarterly at Northside; longer term 2017 for SJRPP and 2017/18/19 for Scherer
- FY17 Energy Mix: 43% Gas, 45% Solid Fuel, 12% Purchase Power expected (based on MWH)
- In Table 3, the procured percent relates to inventory on hand, or contracted and the percent hedged is inventory on hand or contracted with fixed pricing or financial hedges. New renewable projects are added as they attain commercial operation. 7 MW Montgomery Solar PPA added since prior report
- The FY17 projected fuel fund ending balance has decreased from budget because of increases in fuel prices (\$45M) and lowering of the fuel rate from \$36.75 to \$32.50 on 12/2016 (\$43M)